### Barking & Dagenham

### **Community Safety Partnership**

**Date and Time:** Wednesday, 29 June 2022, 10:00 am - 1:00 pm **Venue:** Meeting to be held virtually via MS Teams

### AGENDA

1.	Introductions and Analogias for Absonse	Presented by	Pages
1.	Introductions and Apologies for Absence		
2.	Declaration of Interests		
	Members of the Board are asked to declare any personal or prejudicial interest they may have in any matter which is to be considered at this meeting.		
3.	Minutes - To confirm the minutes of the meeting held on 8 December 2021	Chair	1 - 9
4.	Policing and Crime Plan 2021-2025	James Bottomley	11 - 22
5.	Street Space - Station Activation Findings	Sophie Hardcastle / Tegan Mills	23 - 49
6.	Rescue and Response Assessment	Edi Abdi	51 - 128
7.	National Referral Mechanism (NRM) Update	Angie Fuller	129 - 138
8.	RESTRICTED: Domestic Violence Update	Angela D'urso	139 - 154
9.	RESTRICTED; Crime and Disorder Strategic Assessment Plan	Daniel James	155 - 208
10.	RESTRICTED: Youth Safety Summit Findings	Erik Stein	209 - 236
11.	Standing items (Verbal Updates)		

(a) VRU Capacity Building Fund

	(b)	Safe Haven Update		
12.	Forward Plan			237 - 241
	(a)	RESTRICTED: Performance Report		243
Sub	group	Update Reports		
	(b) Children and Young People			245 - 251
	(c)	Hate, Intolerance and Extremism and Tension Monitoring		253 - 254
	(d)	IVOLT		255 - 259
	(e)	RESTRICTED: Managing Offenders		261 - 262
	(f)	RESTRICTED: Safer Neighbourhood Board Update		263
	(g)	RESTRICTED: Safeguarding Boards Update Report		265 - 266
14.	Any Other Business Chair			
15.	Date	e of Next Meeting	Chair	
	Wednesday 28 September 2022, 10.00am - 1.00pm MS Teams Chair: Cllr Ghani			

Membership		
Name	Post title	Organisation
Cllr Syed Ghani (Chair)	Cabinet Member for Enforcement and Community Safety	London Borough of Barking and Dagenham (LBBD)
Stuart Bell (Interim Chair)	Detective Superintendent East Area BCU	Metropolitan Police Service (MPS)
Fiona Taylor (Deputy Chair)	Acting Chief Executive and Strategic Director, Law and Governance	LBBD
April Bald	Operational Director, Childrens' Care and Support	LBBD
Rema Begum		Victim Support
Steve Calder	Head of Service, Barking, Dagenham and Havering	The Probation Service
Matthew Cole	Director of Public Health	LBBD
Jennie Coombes	Head of Service	Be First
Narinder Dail	Borough Commander	London Fire Brigade (LFB)
Tarina Evans	Senior Service Development Manager	Victim Support
Angie Fuller	Head of YOS, Missing and Exploitation, Childrens' Care and Support	LBBD
Cllr Elizabeth Kangethe	Cabinet Member for Educational Attainment and School Improvement	LBBD
Chris Lyons	Community Safety Partnership Team Manager	LBBD
Kevin Makambe	Head of Triage Lifecycle	LBBD
Ioannis Mathioudakis		Barking and Dagenham Council for Voluntary Service (BDCVS)
Andy Opie	Director of Enforcement and Community Safety	LBBD
Pip Salvador-Jones	Director	Barking and Dagenham Citizens Advice Bureau (CAB)
Nathan Singleton	CEO LifeLine Projects	BD Collective
Steve Thompson		Safer Neighbourhood Board (SNB)
Melody Williams		North East London Foundation Trust (NELFT)
Cllr Maureen Worby	Cabinet Member for Adult Social Care and Health Integration	LBBD

LBBD Advisers		
Name	Post title	Organisation
David Lingard	Community Safety Operations Manager	LBBD

### **Non-LBBD Advisers**

Name	Post title	Organisation
Kit Weller	MOPAC Link Officer	Mayor's Office for Policing and Crime (MOPAC)

### Contact Officer:

Ilirjeta Buzoku, Community Safety Partnership National Management Trainee, Enforcement and Community Safety E-mail: <u>ilirjeta.buzoku@lbbd.gov.uk</u>

### THE COMMUNITY SAFETY PARTNERSHIP

### Wednesday, 8 December 2021 (10.00-13.00pm)

**Members Present:** Andy Opie, Angie Fuller, April Bald, Chris Lyons, Councillor Mullane (CHAIR), Councillor Worby, Daniel James, Eve McGrath, Ioannis Mathioudakis, Jade Hodgson (NOTE TAKER), Jonathan Woodhams, Kit Weller, Nathan Singleton, Paul Trevers, Pip Salvador-Jones, Sonia Drozd, Stephen Thompson, Steve Calder and Tarina Evans.

Additional Attendees: Laura Norton, Simon Cornwall

**Apologies:** Brian Parrot, Councillor Carpenter, Fiona Taylor, Helen Davie, Jennie Coombes, Kevin McKambe, Matthew Cole, Melody Williams and Narinder Dail.

### 1. INTRODUCTIONS AND APOLOGIES FOR ABSENCE

Councillor Mullane, Community Safety Partnership (CSP) chair opened the December CSP board and apologies were noted.

### 2. DECLARATION OF INTERESTS

No declarations of interest to note.

### 3. MINUTES

The September CSP board minutes were approved. The following actions remain outstanding.

ACTION: CSP Board Chairs to jointly write to NELFT for a deputy representative to be identified.

ACTION: Chris Lyons to link in with MPS to share comms for Safe Haven rollout. ACTION: Paul Trevers to provide update to board members on the police encounter panels.

### 4. MOPAC PILOT GPS TAGGING FOR DOMESTIC ABUSE PERPETRATORS ON LICENCE

The MOPAC funded pilot has been running since March 2021 and is currently in place until 31 March 2022. This pilot is aimed at individuals who are being released from a custodial sentence on licence for a domestic abuse offence and can be subject to GPS monitoring for up to 6 months.

- The pilot allows for exclusions zones, reporting to specific services or places and trail monitoring to allow probation to look at where they are spending their time, movements and behaviours.
- GPS conditions are not voluntary and are enforceable if not adhered too.
- GPS can be tailored to each individual and does not require the wearer to be at home or provide an address so can be less restrictive than a curfew.

- GPS tagging has been piloted over a several cohorts, the domestic abuse pilot has been introduced following enquiries with MAPPA, S-TAC, MPS colleagues, and probation. There is a clear match between GPS licence conditions and domestic abuse risk management conditions.
- The aims are that offenders subject to GPS can have behaviours challenged to have a positive impact, improve the management of risk posed to past, current and future partners and other known adults and children, act as a deterrent to domestic abuse perpetrators, increase effectiveness of enforcement and managing compliance with licence conditions.
- The eligibility for the pilot is that individuals must be over 18 years, serving a sentence for domestic abuse related offence, released from a London prison to a London address, released before pilot end date and assessed as posing a high or very high risk of serious harm.
- Interest zones can be applied such as a child's school, ex-partners place of work to see if the offender is spending time within these locations. Interest zones are not enforceable but can be applied to their GPS tagging for information purposes. This could also include positive places like a placement of work.
- Probation can receive heat mats part of trial monitoring.
- Around 100 cases have been fitted with GPS tag, 3 cases in B&D. One has returned to prison following breach of exclusion zone and the other 2 cases are live and being monitored.
- Feedback has been positive and allows for robust risk management. Data can be requested by partners directly to the provider where this will support work or investigations.

ACTION: Laura Norton to share existing knife crime pilot findings to CSP Board members as the DA pilot does not have sharable findings at this stage.

### 5. FIRST TIME ENTRANTS

First Time Entrants (FTE) continues to be a priority for LBBD, at the end of 2020 LBBD had the highest rate of FTE into Criminal Justice System (CJS) across the country and have consistently remained above national and regional averages and in the top 10 for the last 5 years.

- FTE are young people under 18 years who are arrested and received a substantive outcome for an offence, those who are charge straight to court and receive a conviction and those who receive a youth caution or conditional caution which is an alternative to being charged to court.
- Young people can engage with the YOS voluntarily through an out of court disposal via community resolutions given from the MPS. These do not count as an FTE and can only be applied where there is an admission of guilt.
- YARM has positively impacted FTE numbers, only 5% seen by YARM are entering the CJS.
- LBBD are above the national and London average for FTE since 2017, from 2019 onwards the trends have decreased, data is only available until 2020 which saw LBBD ranked 5<sup>th</sup>.
- We have rag rated ourselves as Amber due to positive changes but aware needs to be done.

- The YOS Board monitor FTE on regular basis and an FTE task and finish group has been developed to provide the opportunity to look at gaps, areas which we can have a positive impact, improve the quality of provision for young people.
- 10 randomly selected cases have been looked at to identify key themes, these deep dives highlighted that 80% were known to CSC on CIN or CSP Plan, 50% witnessed domestic abuse, nearly 60% witnessed either a parent or sibling abusing substances, 62% had a change or inconsistency in primary care, 40% experienced significant loss, 60% were excluded from school or struggled with engagement/attendance, 60% were previously arrested and no further action taken by MPS and 30% being released under investigation and 50% were also a victim of crime.
- The FTE subgroup are identify who at point of arrest who may be eligible for out of court disposal there is a menu of resources for positive diversionary activities that can be offered and applied
- The next steps are to deliver training to identify how partners can intervene earlier, ongoing review of FTE data and an annual deep dive of FTE to identify changes to trends and themes.

Nathan Singleton questioned how many young people investigated do not come an FTE and the 5% of those linked into YARM that do enter CJS do we know numbers if they didn't receive YARM. We have only just started to receive RUI data from MPS on a national level across London so the first time we have seen this, we only have this on an East Area level. Angie Fuller also advised there isn't a control group for YARM.

ACTION: Paul Trevers to look into what local data MPS have access to focusing on those released under investigation that could support this work.

### 6. MPS UPDATE ON STREET VIOLENCE

Gordon Henderson provided an update to board members on Street Violence.

- The MPS control strategy remains same.
- The priorities remain as serious violence and safeguarding, the local priorities are robbery, burglary, serious violence and domestic abuse.
- Key challenges are public confidence following the murder of Sarah Everard and recently 2 officers sentenced following their actions around the crime scenes and moving out of covid and MPS response to the changing picture.
- LBBD the violent crime picture fluctuates, in September-October 2021 there was a reduction in violent crime, however the data to TTCG for mid oct-mid Nov shows an increase in violence crime from 24 incidents up to 31 incidents
- Robberies have stabilised following a focus on the hotspot locations which included transport hubs and martins' corner.
- Barking Town Centre is a hotspot for sexual offences with 11 offences between August and October 2021. MPS are unpicking data to focus on what is causing hard to women. Previously reported on all offences involving a woman, this is being reviewed to ensure the data focuses specifically on VAWG relation crimes. This will also include a focus of road rage incidents.
- An Operation has been launched to deploy a que car (unmarked car) in town centres to identify if there are any groups of men focusing attention on women, they will task uniformed officers to approach and speak to those groups. This will

mean an increase in uniformed officers.

- MPS thanked B&D council for providing funding, through TTCG MPS have been able to allocate further resources £13,000 until March 2021 to allow visibility patrols, hotspots and targeted violence and offending. Response team colleagues have done an additional 4 hours in BTC as hotspot areas following the last TTCG. The TTCG will monitor the benefits and impact.
- Areas of support required are reviews of parks and open spaces looking at patrols, design out crime, CCTV. Abbey Ruins raises concerns of sexual offences and exposure offences. Review of transport hubs and CCTV around the stations and hubs. Look at data from last 7 days it is clear most violence offences and robbery across east area is focused in and around transport hubs.
- Paul Trevers noted the Violence Suppression Unit (VSU) will be deployed to the hotspots and current crime demands. Violent crime reduction data highlights hate crime has improved up to 9.6%, knife crime 13.1% robbery 6.4% rape 2.7%. early days, MPS will continue to focus on this to improve crime solve rate.

Councillor Mullane noted that 11 sexual offences seem low, do MPS feel there is an issue with reporting? If we look at violence crime and overlap with LAS and cases reported into A&E departments shows disparity in reporting, under reporting is evident so this would suggest the same for sexual offences. Councillor Mullane also highlighted the need to keep a focus on Heathway and Becontree with the focus of BTC to ensure there isn't displacement.

Steve Thompson raised the focus of E-Scooters at the SNB questioned what action is being taken on E-Scooters and crime within the borough. The data actually focuses more the robbery of E-Scooters than then being used for robbery. Paul Trevers noted that an operation will be launched focusing on E-Scooters around the Heathway.

Eve McGrath highlighted an increase of reports in crime against GP staff, this has not come to the attention of MPS but agreed this is of concern and agreed to look into this. Andy Opie advised this can be taken through TTCG and IVOLT process to lead on any problem solving. In the new year we will bring an update to CCTV to CSP board looking at upgrades of control room and on street cameras. Map of cameras in borough and overlay with where offences are taking place. Can also link with parks team to look at problem solving and design out crime.

ACTION: Eve McGrath to link in with Paul Trevers and Gordon Henderson regarding crimes against GP staff. Follow up for next agenda (COMPLETED). ACTION: Jonathan Woodhams to share map of CCTV with Paul Trevers and Gordon Henderson to overlay with crime data.

ACTION: Jade Hodgson to add CCTV Review to CSP forward plan (COMPLETED). ACTION: Paul Trevers to look into the riding of E-Scooters and what was being done by the EABCU about the illegal use of them within the Borough and report back to CSP Members.

### 7. WOMEN'S SAFETY PRESENTATION

A presentation was provided on the work strands around women's safety across the partnership.

• In April 2021, following the murder of Sarah Everard the council launched the

Women's Safety Survey for residents to map areas where they feel unsafe in the borough. 282 residents took part resulting in 408 pins. These findings were fed through the IVOLT and into the CDSA and CSP Plan. The data was analysed to look at the hotspot locations to help inform the Safe haven scheme and findings supported funding bids to deliver services and interventions to improve safety.

- Safe Havens is a scheme working with local businesses to provide a safe space for residents if they feel unsafe of vulnerable in a community setting. Local data and findings from the women's safety survey have been used to identify where safe havens will be required, the types of venues and times in which they will be beneficial. Consultation with young people through schools and BAD Forum was undertaken to design the logo, and ICE cards and information and advice pack for businesses were designed. A coordinator post is being developed to manage the roll out and coordination of the scheme. The CSP team continue to map businesses, connecting in council community hubs, and taking learning from street space pilot on perceptions of safety.
- Street Space Station Activation pilot looked at perceptions of safety at Barking Station. This led a project that looks at different ways to change perceptions of safety at the station. Through the MHCLG Welcome Back Fund the CSP team commissioned an 8 week pilot to create spaces for performances, greening the area, displaying local artwork to connect people to the area. This commenced on 07<sup>th</sup> November 2021 running until the end of December 2021.
- Councillors' walkabouts were conducted following the women safety survey visiting hotspot areas to look at issues and engage with residents. The 3 locations visited were the Heathway, Chadwell Heath and Barking Town Centre. Findings have been worked up in to an action plan.
- The CSP Team applied for Safety of Women at Night (SWAN) Fund to fund, coordination of safe havens, tootoot real time reporting app and bystander training. Only one borough in London received funding, however we are exploring other funding opportunities.
- Women's Night Safety Charter was launched by Mayors Office which sought
  organisations to nominate a champion to actively promote women's safety at
  night, to train staff to ensure women who report are believed and how to record
  and respond. The Council will be signing up and actively encouraging local
  businesses in the borough.
- An Environmental Visual Audit (EVA) was conducted by the MPS which resulted in 3 detailed reports for Barking Station/Station Parade, Wakering Road, and East Street/London Road. This is being monitored and delivered through the Barking Town Centre Action Plan meeting.
- Street Safe pilot website where residents can report areas where they feel less safe has been launched, similar to LBBD women's safety survey. The data is shared with the police basic command unit and shared with local partners; this will be delivered through the IVOLT subgroup.
- Police town centre team has received a significant uplift in resources for Barking Town Centre, with 1 Inspector, 3 Sergeants and 21 Police Constables. The team is now live and operating.
- Community Safety Enforcement Team is being recruited to which will focus on enforcement of PSPOs, CPN and CPW and support vulnerable into support services.
- The IVOLT subgroup has been leading on perceptions of safety, looking at the

recent areas of concern for women safety and problem solving.

• The next steps are for the CSP to consider how we set up the conversation with communities to engage with residents and feedback what we are doing to close the loops and also how to encourage residents to engage and support with ideas for improving safety.

Angie Fuller noted the Safe Haven scheme is linked in to cultural venues for children and young people and are connected into the working group. Gordon Henderson questioned how this links with the Ask Angela campaign to ensure they do not conflict. Chris Lyons advised that licensing have delivered training on ask Angela and Ask Clive and agreed that we need to consider Safe Havens focusing on non-licenced premises. Pip Salvador- Jones agreed and noted the pressures felt within CVS organisations and the need to develop a framework around the schemes.

### 8. COMMUNITY SAFETY PARTNERSHIP PLAN

Following the approval of the Crime and Disorder Strategic Assessment (CDSA) by the CSP Board in September 2021 a review of the CSP Plan has been conducted. Like the CDSA this will be the final annual review and a new plan and assessment will be drafted next year with the support of the partnership.

- The CDSA highlighted that the CSP priority areas and structure are still relevant, therefore no changes were required within the plan.
- The data slides on the makeup of the borough and crime and disorder were reviewed to reflect the data from the recent CDSA.
- We have reflected the updates to the Safeguarding Childrens Partnership.
- Added in prevent referral email under information and advice.
- In partnership with the CSP subgroup chairs the priority areas were reviewed to ensure the focus and monitoring focus remains relevant and any new areas of work are reflected within the plan. The following areas of work were added to the plan.
  - Women's and girls' safety focusing on safety within a public space IVOLT
  - Governance of the LBBD VRU Serious Violence Action Plan IVOLT
  - Delivery of MOPAC priorities IVOLT
  - Implementation of ECINS for IOM cohort Reducing Reoffending
  - Collating data sets to inform the Reducing Reoffending subgroup
  - Delivery of National Referral Mechanism (NRM) and Harmful Sexualised Behaviour (HSB) Pilots – Contextual Safeguarding and YOS Boards
  - Delivery of Your Choice CBT Programme Contextual Safeguarding and YOS Boards
  - Implementation and monitoring tension reports through community and school reporting – Hate Crime and Tension Monitoring
  - Implementation and monitoring of racist and hate graffiti to identify hotspot locations Hate Crime and Tension Monitoring

The plan was shared with CSP members and final changes reflected; we are now seeking approval of the refresh from CSP members. Board members approved the plan and confirmed the agreement for this to be published onto the council website.

### 9. LBBD VRU VIOLENCE REDUCTION ACTION PLAN

The CSP are required to develop an annual LBBD VRU Violence Reduction Action Plan that sets partnership response and delivery to addressing serious violence. The template follows the same structure as previous year with the categories as governance, analysis and enforcement, reducing access to weapons' safeguarding and educating children and young people, working with communities and neighbourhoods to reduce violence, support to victims of violence and vulnerability and positive diversion from violence.

The plan was developed in partnership with CSP Members and includes a range of VRU mandated actions alongside actions developed across the partnership, during development we identified that

- Consideration is needed to map the process and support package offered to victims across the partnership and the pathways into services.
- Your Choice CBT Programme is monitored through YOS and Exploitation Team however this only covers young people through YOS cohort, confirmation is required at how all victims will be identified and supported by other partners.
- Support is required to engage with St Giles Trust to connect safeguarding information from London Trauma and A&E units into the CSP.
- Support is required from intel capacity and MPS to commit to an annual review of the exploitation strategy.

The board supported within the identification of a lead organisation and support organisation for the final two VRU Mandated actions that were not yet assigned. The draft plan was circulate for final comments on 11 November 2021, we are now seeking approval from the board ready for submission to the VRU on 10 December 2021. The board agreed the VRU plan.

### 10. RESTRICTED: UPDATE ON LCPF AND VRU GRANT FUNDING

Item restricted due to sensitive information.

### 11. RESTRICTED: HEATHWAY TENSIONS

Item restricted due to sensitive information.

### 12. RESTRICTED: PREVENT UPDATE

Item restricted due to sensitive information.

### 13. FORWARD PLAN

The board reviewed the CSP forward plan and agreed the items listed for the March 2022 board. Board members identified the following future agenda items to be added to the forward plan.

- Update on NRM Pilot Angie Fuller
- Victim Support Process Tarina Evans
- MPS Drug Strategy Paul Trevers
- Schools' response to "Everyone invited website " re sexual harm in school settings – April Bald

### 14. ANY OTHER BUSINESS

Stephen Port inquest hearings concluded; the coroner having heard the details has no findings of institutional homophobia. Incompetence rather than institutional racism from coroner. Coroner directed as such that police could not incriminate themselves, this has not been the case. Not picking up any tensions at the moment and no policing plan has been implemented at this stage. Hoping for findings by the end of this week and jury to find their finding, local partner messages will be shared for the inquest hearing. Media work is being done in response to the inquest. Stephen Thompson intention to hold a public facing meeting to reassure residents and have any questions answered.

### 15. RESTRICTED: PERFORMANCE REPORT

No notable updates.

### 16. SUBGROUP UPDATE REPORTS

Contextual safeguarding and YOS Board – University of Bedfordshire contextual safeguarding pilot ends in April 2022, the subgroup is looking at how to embed processes and ways of working and how best to implement a quality assurance framework to monitoring impact. YARM commissioned workshops with Quinton Green to look at music production around clean drill. The group continue to look at the coordination of funding bids. The Young people's safety summit will be delivered in 2022 to look at safe and unsafe spaces in a school and community settings which can support the safe haven scheme and wider community safety work.

The Hate Crime and Tension Monitoring group have been looking at hate and tension reporting mechanisms to improve reporting and analytical processes this includes work through communities, schools, council website reports and analysing offensive graffiti hotspots. National Hate Crime Awareness Week took place during October 2021 which provided a range of activities including training and workshops. To date no tensions have been identified that need to be escalated through the CSP however the group continue to monitor areas that can cause local tensions including the Stephen Port inquest.

IVOLT continues to expand in agenda items and membership. The group leads on monitoring repeat caller and LFB data, supporting the delivery of the findings from the EVA, monitoring unlicensed music events, reviewing intel from TTCG to support problem solving in particular locations, addressing hotspots, delivery of community payback and delivery of MOPAC priorities. Standing case conference has seen as decrease in referrals since the implementation of the ASB early warning pilot.

Reducing Reoffending Board has undergone a review and now has a revised ToR for the meeting. A first meeting for the revised board is planned for the new year which will focus on finalising the ToR and identify the themes for the future year board meetings to support deep dives and thematic agendas.

VAWG subgroup is still not in place, the board are exploring a tri-borough VAWG meeting that will support delivery and co-commissioning. Pip Salvador-Jones noted the pressures being felt around VAWG referencing the flag programme. Councillor Worby advised the

board can't afford for this group meeting to not meet. The Community safeguarding lead commissioner interviews are underway, this post leads on the VAWG subgroup and agenda. Andy Opie noted that the board need to make sure we identify the risk around VAWG and the CSP will support childrens and adults commissioning to move forward and support the delivery of VAWG work strands.

ACTION: Councillor Worby to speak with Elaine Allegretti to discuss and identify an interim chair for the VAWG and feedback to CSP. ACTION: Sonia Drozd to feedback to CSP Members on the Community Safeguarding Commissioner interviews.

### 17. SAFER NEIGHBOURHOOD BOARD UPDATE

SNB have recently held an open public meeting, area that arose from the meeting have been fed into the CSP and MPS. No further areas to note.

### 18. SAFEGUARDING BOARDS UPDATE REPORT

Item restricted due to sensitive information.

### 19. DATE OF NEXT MEETING

Community Safety Partnership Board Wednesday 30 March 2022, 10:00am-13:00pm BLC Conference Room (TBC) or MS Teams Chair: Paul Trevers or Stephen Clayman This page is intentionally left blank

### **COMMUNITY SAFETY PARTNERSHIP**

### REPORT

Subject: Police and Crime Plan 2021 – 2025

Date: Wednesday 29th June 2022

Author: James Bottomley

Contact: James.Bottomley@mopac.london.gov.uk

Security: Unprotected

### 1. Brief Update

### 2. Recommendation(s)

2.1 It is recommended that the Community Safety Partnership Board:

### 3. Main Update

### **Report not received.**

4. Appendices:

Appendix 1: Police and Crime Plan 2021-25 presentation

This page is intentionally left blank

### Police and Crime Plan 2021-25 – Progress Update

Page 13

May – November 2021 – pre-engagement, development of outcomes framework and draft Plan



16<sup>th</sup> November 2021 – 21<sup>st</sup> January 2022 – public & stakeholder consultation on draft Plan



Before 31<sup>st</sup> March 2022 – consultation findings analysed, final PCP drafted & published



### **Police and Crime Plan 2021-25 – Progress Update**

### www.london.gov.uk/policecrimeplan



### **Consultation - Police and Crime Plan 2021-25**

Date published: 16 November 2021

Page 14

The Mayor of London, Sadiq Khan, has invited Londoners to have their say on his new draft Police and Crime Plan, which sets out his priorities to make the capital a safer city, and for Londoners to feel safer.

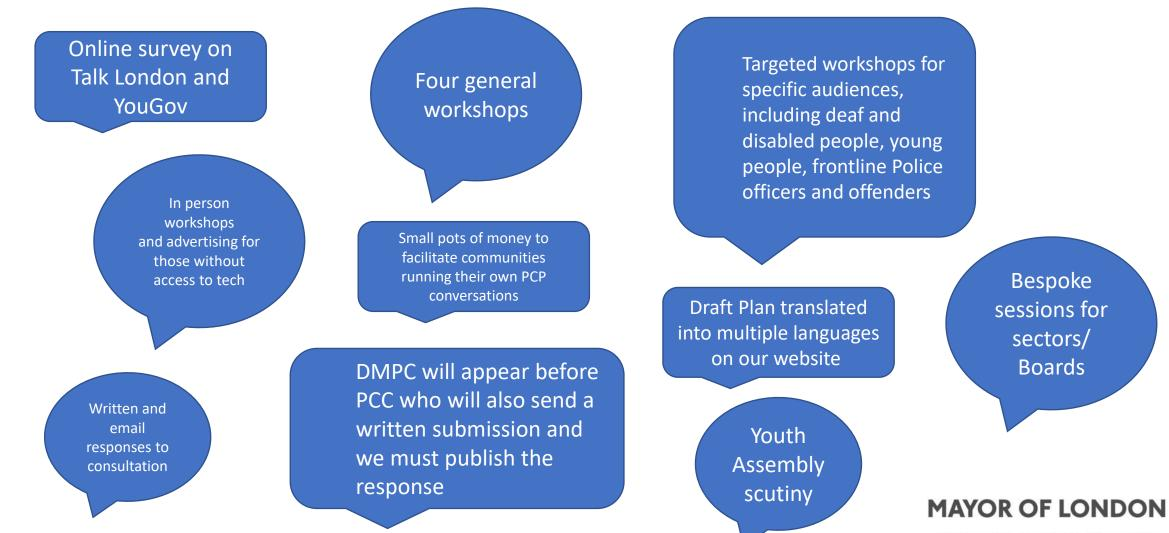
The draft Plan sets out the Mayor's commitment to ensure London's police service has the resources it needs to put more officers on the streets to suppress violence, including violence against women and girls, and to respond to the demands and pressures of policing a capital city. The Plan also outlines the action the Mayor is taking to continue to hold the Met to account, ensuring all Londoners have trust and confidence in their police force.

Figures show that violence was falling in London before the pandemic, and over the past year knife crime, youth violence and gun crime have come down further. Despite a decline in overall homicides, the number of teenage homicides in London has increased this year. Continuing to drive down crime and



### **Consultation Overview**

### Consultation – 16<sup>th</sup> November 2021 – 21<sup>st</sup> January 2022



### **Priorities for the refreshed VAWG strategy**

There will be three main sections to the next VAWG Strategy focussed on the following areas:



With cross cutting themes of perceptions of public safety and trust and confidence.

### **Outcomes Framework**

	London is Safer	Our Vision: London is a Safe City for All	Londoners feel Safer
orities	TACKLIN	IG CRIME AND KEEPING COMMUN	
PCP Priorities	Victims are bette supported	er Violence is prevented T and reduced Protecting people from exploitation and ha	rust and Confidence increases rm
Outcome	Victims receive better support from the police and CJS, including in on-line interaction Better Criminal Justice response and outcomes for victims There are fewer repeat victims of domestic abuse, sexual violence and VAWG	Young people are safer Re-offending is reduced in the most violent and risky cohorts Women and girls are safer and feel safer Hate crime is reduced	Public trust in the police is increased, particularly that of black Londoners The Met engage with Londoners and treat them fairly Community safety partners respond to the crime and anti-social behaviour which most concerns Londoners The MPS respond effectively to crime.
	Young people in the justice sys	stem are supported and safe Fewer adults and cl Londoners are protected in public, private and onlin	nildren are exploited and harmed

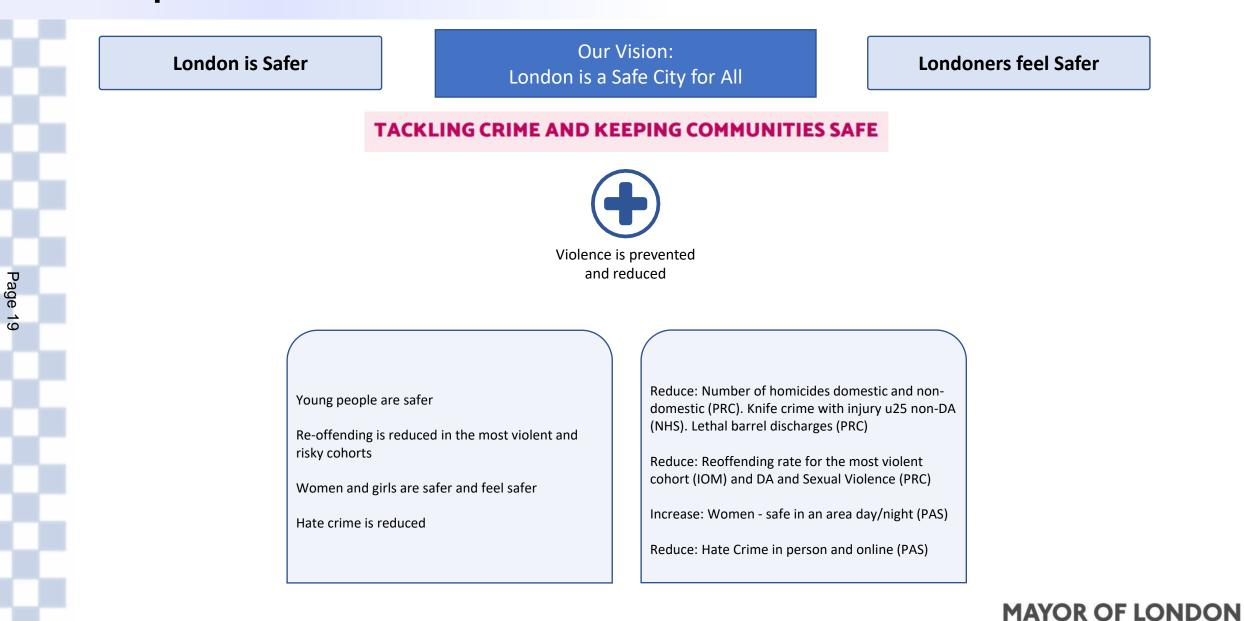
Police and Crime Plan 2021-25 – Progress Update

Page 18

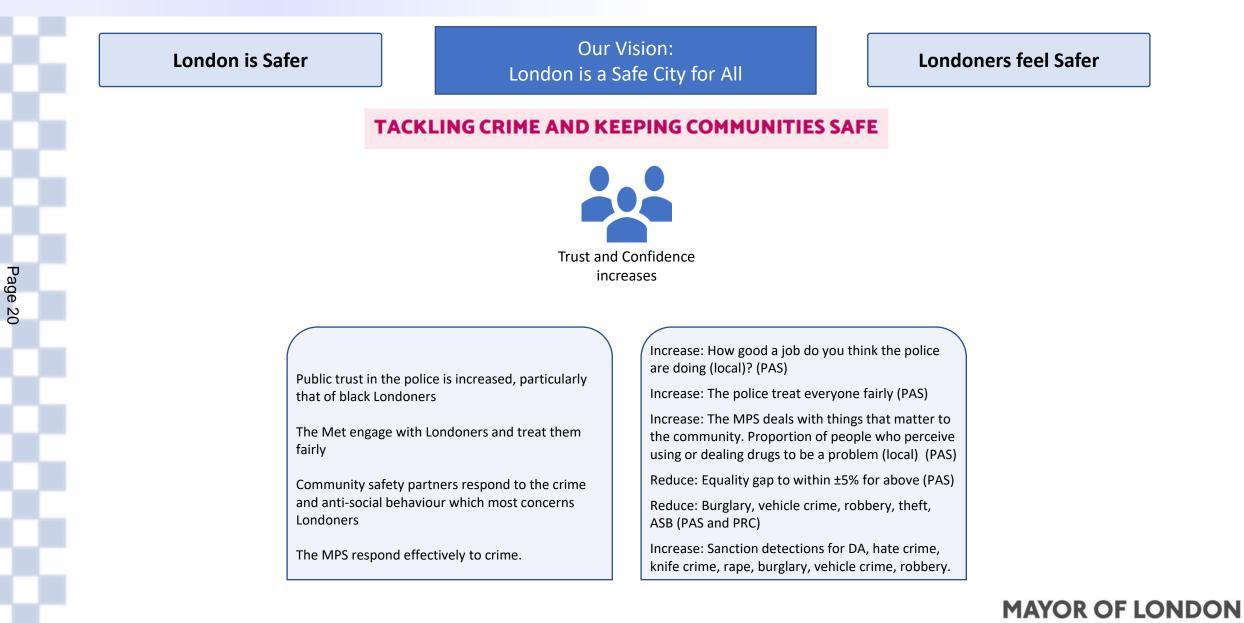
- What do you think are the key actions needed to achieve the outcomes set out in the draft Plan?
- Are there ways in which we can work together to help deliver these outcomes?



### Violence is prevented and reduced

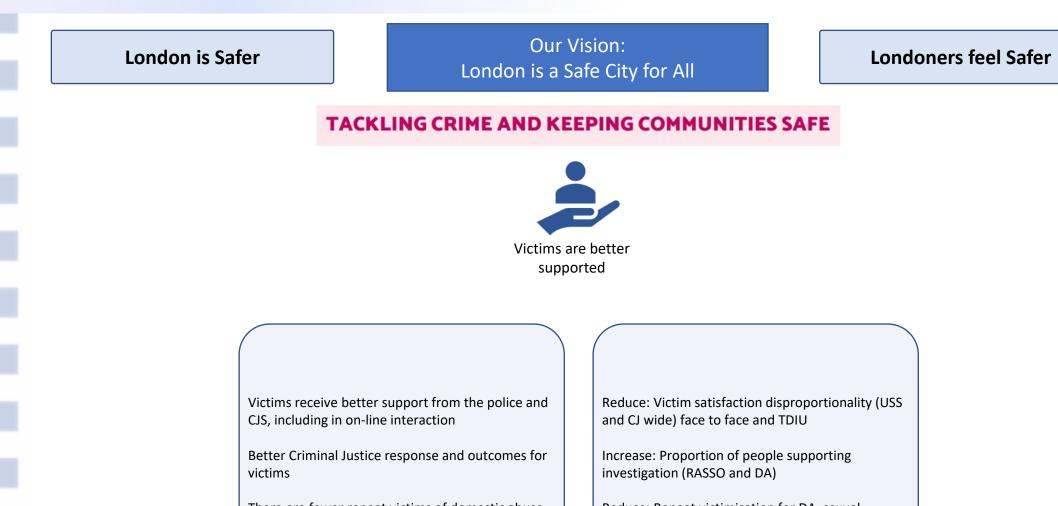


### **Trust and Confidence increases**



### Victims are Better Supported

Page 21



There are fewer repeat victims of domestic abuse, sexual violence and VAWG

Reduce: Repeat victimisation for DA, sexual violence and VAWG (TBC)



### **Protecting people from exploitation and harm**



### COMMUNITY SAFETY PARTNERSHIP

### REPORT

Subject:	ACTIVATION STATION REPORT
Date:	Wednesday 29 <sup>th</sup> June 2022
Author:	Tegan Mills, Project Lead, Street Space
Contact:	tegan@wearestreetspace.org
Security:	[UNPROTECTED/PROTECTED]

### 1. Purpose of Presenting the Report and Decisions Required

- 1.1. Activation Station is a pilot project aimed at exploring perceptions of safety outside Barking Station. By listening to residents, businesses and people who use the station, Street Space aimed to understand perceptions of safety and generate ideas and experiments to make the area feel safer.
- 1.2. The project follows the Women's Safety Survey (April 2021) conducted by Barking and Dagenham Council that revealed Barking Station to be one of the places across the Borough where people feel most unsafe.
- 1.3. Throughout the project, we gathered feedback from more than 500 people to understand the impact of the activations on perceptions of safety.
- 1.4. We found that 57% of people said they felt that the activations impacted how people feel, think and behave at Barking Station. The activations saw a 27% increase in people who reported to feel safe outside Barking Station. 59% of people said they would like to see further change outside Barking Station.

### 2. Recommendation(s)

2.1. It is recommended that the Community Safety Partnership Board:

 Create more opportunities for local people to be involved in the future of Barking Station
 Create more opportunities for Greening & Artwork outside Barking Station
 Establish a performance space outside Barking Station

- Use a phased approach to making changes to build momentum
- Experiment further with daytime markets and nighttime lighting
- Replicate the activations at other sites such as Dagenham Heathway Station 12

### [Unprotected/Protected/RESTRICTED]

### 3. Main Text

- 3.1 Street Space created 3 'activations' which were installed outside Barking Station between November 2021 and January 2022. These activations included public seating & greening, public artworks and public performance and involved 54 local people in their creation.
- 3.2 We found that 57% of people said they felt that the activations impacted how people feel, think and behave at Barking Station. The activations saw a 27% increase in people who reported to feel safe outside Barking Station and a 29% increase in people who reported to feel happy outside Barking Station.
- 3.3 26% of people said they were more likely to spend time outside Barking Station and 30% of people said they were more likely to meet a friend outside Barking Station whilst the activations were in place. 59% of people said they would like to see further change outside Barking Station.
- 3.4 62% of people said they noticed the activations. 43% of people said they liked the planters the most and 42% said they liked the painting the most. Yet when speaking with people on the ground, many people reported the performances to have the biggest impact on how they feel. However, this was limited to only having an impact whilst the performances took place.


### 4. List of Appendices: Appendix 1: Activation Station Report


Page 25

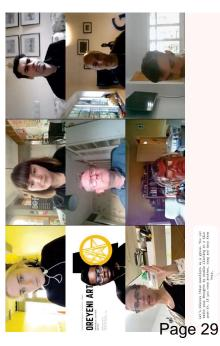
### Introduction

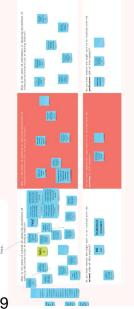
recommendations of the Activation Station project, which was carried out between August 2021 and January 2022. This presentation will cover the process, outcomes, and

residents felt made the station feel unsafe. These include a We worked with local people to design a number of creative <u>were developed to respond to some of the things that local</u> lack of pride, care and ownership and a lack of connection activations for outside Barking Station. The activations to others.









## What was delivered

## **Community partner online workshop**


Activation 01: Public Seating & Greening

Activation 02: Public Artwork

**Activation 03: Public Performances** 

**Community planting day** 

Plant upkeep with local volunteers



## What was delivered

## **Community partner online workshop**

# Activation 01: Public Seating & Greening

Activation 02: Public Artwork

**Activation 03: Public Performances** 

**Community planting day** 

Plant upkeep with local volunteers





**Community partner online workshop** 

Activation 01: Public Seating & Greening

Activation 02: Public Artwork

**Activation 03: Public Performances** 

**Community planting day** 

Plant upkeep with local volunteers



## What was delivered

**Community partner online workshop** 

Activation 01: Public Seating & Greening

**Activation 02: Public Artwork** 

**Activation 03: Public Performances** 

**Community planting day** 

Plant upkeep with local volunteers

### 2.5 2



### What was delivered

# **Community partner online workshop**

Activation 01: Public Seating & Greening

Activation 02: Public Artwork

**Activation 03: Public Performances** 

Community planting day

Plant upkeep with local volunteers

Walking tour of Barking Landmarks

### 2.6



### What was delivered

**Community partner online workshop** 

Activation 01: Public Seating & Greening

Activation 02: Public Artwork

**Activation 03: Public Performances** 

Community planting day

Plant upkeep with local volunteers

Walking tour of Barking Landmarks

### 2.7



### What was delivered

# **Community partner online workshop**

Activation 01: Public Seating & Greening


Activation 02: Public Artwork

**Activation 03: Public Performances** 

**Community planting day** 

Plant upkeep with local volunteers

## Walking tour of Barking Landmarks



### The activations saw a 27% increase in people who reported feeling safe outside Barking Station.

reported they rarely or never experienced anti-social The activations saw a 28% increase in people who behaviour outside Barking Station.

The activations saw a 29% increase in people who reported feeling happy outside Barking Station.

The activations saw a 27% increase in people who reported feeling safe outside Barking Station.

reported they rarely or never experienced anti-social The activations saw a 28% increase in people who behaviour outside Barking Station.

The activations saw a 29% increase in people who reported feeling happy outside Barking Station.

The activations saw a 27% increase in people who reported feeling safe outside Barking Station.


reported they rarely or never experienced anti-social The activations saw a 28% increase in people who behaviour outside Barking Station.

The activations saw a 29% increase in people who reported feeling happy outside Barking Station.

The activations saw a 27% increase in people who reported feeling safe outside Barking Station.

reported they rarely or never experienced anti-social The activations saw a 28% increase in people who behaviour outside Barking Station.

The activations saw a 29% increase in people who reported feeling happy outside Barking Station.



**Create more opportunities for local people to be involved** in the future of Barking Station

**Create more opportunities for Greening & Artwork** outside Barking Station Establish a performance space outside Barking Station

Use a phased approach to making changes to build momentum **Experiment further with daytime markets and nighttime** lighting

**Create more opportunities for local people to be involved** in the future of Barking Station

### **Create more opportunities for Greening & Artwork** outside Barking Station

Establish a performance space outside Barking Station

Use a phased approach to making changes to build momentum Experiment further with daytime markets and nighttime lighting

**Create more opportunities for local people to be involved** in the future of Barking Station

**Create more opportunities for Greening & Artwork** outside Barking Station

# Establish a performance space outside Barking Station

Use a phased approach to making changes to build momentum Experiment further with daytime markets and nighttime lighting

**Create more opportunities for local people to be involved** in the future of Barking Station

**Create more opportunities for Greening & Artwork** outside Barking Station Establish a performance space outside Barking Station

Use a phased approach to making changes to build momentum Experiment further with daytime markets and nighttime lighting

**Create more opportunities for local people to be involved** in the future of Barking Station

**Create more opportunities for Greening & Artwork** outside Barking Station Establish a performance space outside Barking Station

Use a phased approach to making changes to build momentum Experiment further with daytime markets and nighttime lighting

**Create more opportunities for local people to be involved** in the future of Barking Station

**Create more opportunities for Greening & Artwork** outside Barking Station Establish a performance space outside Barking Station

Use a phased approach to making changes to build momentum Experiment further with daytime markets and nighttime lighting



### Contact

Please do not hesitate to get in touch if you have any questions.

### **Tegan Mills, Project Lead**

tegan@wearestreetspace.org

# Sophie Hardcastle, Head of Engagement

sophie@wearestreetspace.org

STREET SPACE

This page is intentionally left blank

### **COMMUNITY SAFETY PARTNERSHIP**

### REPORT

Subject: Rescue and Response Assessment

Date: Wednesday 29th June 2022

Author: Edil Abdi

Contact: Edil.Abdi@brent.gov.uk

Security: Unprotected

### 1. Brief Update

### 2. Recommendation(s)

2.1 It is recommended that the Community Safety Partnership Board:

### 3. Main Update

### Report not received.

### 4. Appendices

Appendix 1.

This page is intentionally left blank

### **RESCUE AND RESPONSE COUNTY LINES PROJECT:** SUPPORTING YOUNG LONDONERS AFFECTED BY COUNTY LINES EXPLOITATION







### FOREWORD

This third strategic needs assessment has shown with increasing clarity the real landscape of County Lines exploitation across London and the awful impact on London's children and young people. The multiagency partnership approach adopted by Rescue and Response on a pan London level has been a clear strength of the project. Local authorities have played a vital role in coordinating this response, working collectively with voluntary sector partners and police to help children and young people move away from the detrimental harms associated with County Lines. I am very proud to have been part of the creation, development, implementation and ongoing delivery of Rescue and Response, which has demonstrated how working together can improve our knowledge, shaping what works and delivering bespoke support to help improve the lives of children and young people who are exploited through County Lines.

### **Geeta Subramaniam-Mooney**

Chair of Rescue and Response Strategic Board

Corporate Director Brighter Futures and Children and Young People's Commissioner, London Borough of Newham

### BATA SOURCES

<sup>•</sup>Data extracted from the Rescue and Response (R&R) Referral Platform EC Connect.

- Data extracted from the National County Lines
   Coordination Centre (NCLCC) County Lines Database
   (CLICM County Lines Intelligence Collection Matrix).
- Research carried out on MPS intelligence systems.
- Anecdotal information has been obtained during focus groups held with Rescue and Response service providers and project Partnership Coordinators regarding themes, experiences and professional insights.
- Data has been obtained from Local Authority (LA) partners for demographics and themes, through regular data requests and surveys.
- Young people engaged with the project completed an online survey collated by the University of Bedfordshire.

### **DATA CAVEATS**

The following changes have occurred to recording practices for CLICM (County Lines Intelligence Collection Matrix) submissions, which has contributed towards an overall reduction in individuals linked to County Lines in 20/21 compared to 19/20:

- Individuals are only added to CLICM if they have been linked to County Lines activity within 30 days of submission date, meaning any individuals identified who were linked to County Lines activity prior to the 30 day cut off would not be included.
- The CLICM was initially collated via spreadsheets, but this was changed to a manual input onto the PND (Police National Database).
- Minimum recording standards were put in place for submissions to improve data quality and names without a date of birth were no longer included.
- Intelligence scanning of MPS systems was moved from Rescue and Response and the local borough Intel teams to a central MPS unit, resulting in not all information systems being scanned. Another outcome of this was that young people suspected, but not confirmed, of being linked to County Lines were no longer included.

### DATE PARAMETERS

01/05/2020 to 30/04/2021 Year 3 Analysis (2020/2021) 01/09/2018 to 30/04/2021 3 Year Analysis

### **PROTECTIVE MARKING**

OFFICIAL

### **AUTHORS**

William Willson Operations Manager Farah Dadabhoy North Area Analyst Zarko Krickovic East Area Analyst Ravinder Kalsi South Area Analyst

### **CONTRIBUTING AUTHORS**

Jocelyn Yeboah-Newton Gender Consultant, Abianda

### DATE CREATED

December 2021

### CONTACT

enquiries@rescue-response.com

### **CONTENTS**

### Introduction 4 Strategic Findings and Recommendations 5 Rescue and Response Project: 3 year Overview 8 Rescue and Response Project: Year 3 in Focus 11 London Maps 14 Demographics 16 UK Maps 22 Rescue and Response: Rescue Service 24 Cross-Cutting Theme : Young Women and Girls 25 Case Studies: Abianda 30 Cross Cutting Theme: The COVID-19 Pandemic 31 Case Studies: Safer London 33 Cross-Cutting Theme: National Referral Mechanism (NRM) 34 Case Studies: St Giles Trust 37 Rescue and Response Project: Outcomes & Impact 38 University of Bedfordshire: Year 3 Evaluation 45 **Operational Updates:** Priorities and Development 50 Appendix 1 What Is A County Line? 51 Appendix 2 Rescue And Response Organisational Chart 52 Appendix 3 Rescue And Response Referral Process 53 **Appendix 4** The Contextual Safeguarding Framework 54 Appendix 5 Ethics And Methods: University Of Bedfordshire 56

### COUNTY LINES DEFINITION

National Police Chiefs Council (2018 Home Office Serious Crime Strategy)

County Line is a term used to describe gangs and organised criminal networks involved in exporting illegal drugs into one or more importing areas [within the UK], using dedicated mobile phone lines or other form of "deal line". They are likely to exploit children and vulnerable adults to move [and store] the drugs and money and they will often use coercion, intimidation, violence (including sexual violence) and weapons (See Appendix 1 for further information).

### INTRODUCTION

Rescue and Response is a pan-London County Lines support service for vulnerable young people up to the age of 25 who are caught up in County Lines drug distribution networks and subject to criminal exploitation. The project was launched in 2018 by the Mayor's Office for Policing and Crime and is the first County Lines support service to operate at scale, across the whole of London.

### THERE ARE THREE CORE ELEMENTS TO THE PROJECT:

Rescue and Response - An immediate and flexible rescue service and casework response to young people referred in for intervention.

- Intelligence Development this helps inform our casework, focus resources on those on the cusp of exploitation, and carry out strategic analysis on emerging County Lines themes.
- Breaking the Cycle Training and Awareness Sessions upskilling front line professionals across London to better identify and divert young people away from County Lines exploitation at the earliest possible stage.

The 'Rescue & Response' element is delivered through a third sector consortium of St Giles Trust, Safer London and Abianda. They provide a credible case-working service that can engage with young people at the time of need, including immediate safety planning for the young person and their family or network. St Giles Trust, Safer London and Abianda have combined their expertise in working with high risk vulnerable young people, deploying their complimentary and unique models of practice to increase the likelihood of engagement and positive outcomes for young people. This will often include the provision of caseworkers who have lived experience of relatable situations that our young people are currently facing, which can help demonstrate authenticity and contribute towards building a strong rapport.

Through our partnership with Abianda we provide gender specific interventions for County Lines affected females, which are rooted in evidence based practice, addressing the barriers that young women typically face in accessing services.

This includes a Senior Gender Consultant role, who provides bespoke training packages focused on the needs of young women and girls and case consultations for professionals, helping them to make informed decisions at referral stage and then support the young person to transition beyond our service.

An out-of-hours callout 'Rescue' service allows for an immediate response from St Giles Trust caseworkers when a young person is picked up in the counties and suspected of County Lines involvement. We utilise these 'teachable moments' to effectively engage with young people and gain their trust to then deliver ongoing support. 'Rescues' will usually take place once a young person has come into contact with authorities and is in a safe place, such as a police station custody suite.

The 'Intelligence Development' works collaboratively with front line practitioners, third sector providers and police to try and understand the criminal networks and identify vulnerable young people caught up within them. This is delivered by our dedicated analyst team, who link in with the Metropolitan Police Service intelligence command and National County Lines Coordination Centre. The information gained from the project is fed in to create the yearly Strategic Assessment, which outlines the extent and scale of the issue affecting London and the surrounding counties. Our Partnership Coordinators provide the coordination and response to all referrals into the project, ensuring wrap around services are deployed. Partnership Coordinators will work closely with the professional network around each young person referred into the project, ensuring that our service meets their needs and also advocating for the young person to be effectively safeguarded.

Every London borough is experiencing the tragic impact of the exploitation of young people by organised criminals. The National Crime Agency have assessed that gangs & Organised Crime Networks utilise vulnerable children because they are inexpensive to employ and easy to control. The main objective of the Rescue and Response project is to ensure that vulnerable young people identified as being exploited through County Lines are protected through both the local safeguarding channels and the Rescue and Response provision.

- See Appendix 2 for the Rescue and Response organisational chart
- See Appendix 3 for the Rescue and Response referral process

### STRATEGIC FINDINGS AND RECOMMENDATIONS

### **KEY FINDINGS**

### IMPACT OF R&R AS AN INTERVENTION

- In this years Strategic Assessment we looked at the original project outcomes set for the initial 3-year roll-out of R&R. Overall, the project has succeeded in accomplishing what it set out to achieve, building a central knowledge-base for County Lines exploitation of young people in London and helping those involved to be safeguarded and supported to transition away from harm and into positive outcomes.
- Service providers are engaging with the majority of young people allocated to them and for those that do engage, 83% result in positive outcomes.
- Having dip sampled a group of 50 young people who engaged

with the project during year 2, we looked into their missing episodes and offending behaviour 1 year before and 1 year after R&R engagement, which showed substantial reductions in both indicators. We found that young people experienced a 77% reduction in missing episodes and of those with previous convictions, 75% experienced a reduction in offending. This helps to demonstrate the effectiveness of the R&R intervention in diverting young people away from harm.

• The University of Bedfordshire highlighted the challenge we have had in implementing a consistent contextual safeguarding response, indicating that our work is often focussed on the individual. This challenge has been intensified over the past year of the pandemic, with young people being less visible within public or educational spaces, adding to the difficulty in responding with a more contextual approach.

### RECOMMENDATIONS

- The need to support vulnerable young people who are exploited through County Lines remains present and consistent with previous years, meaning that multi-agency interventions such as R&R that safeguard young people must continue to meet the needs of exploitation victims.
- In response to the negative impact of Covid-19 on young people's mental health and wellbeing, we must pro-actively seek out ways of providing additional support in this area, by building our internal capacity and comprehensively mapping out the external referral options available across London.

### IMPACT OF COVID-19 ON COUNTY LINES EXPLOITATION

- Despite the Covid-19 pandemic having a catastrophic impact internationally, from a Rescue and Response perspective, the County Lines exploitation picture relating to London has remained very consistent with previous years.
- Year 3 data is very similar to that of year 2, with personal characteristics of young people referred into the project showing very little fluctuation and overall referral numbers being received at a consistent frequency. (see pages 32/33 for further information)
- However, the mental health and wellbeing of young people has suffered a detrimental impact, with wide reporting from service providers of young people facing additional challenges associated with lockdown-driven isolation, reduced social contact, lack of education/employment/training opportunities and increased anxiety linked with ongoing instability.
- There were subtle changes to County Lines methodology throughout the pandemic, with transport methods or choices of safe-houses shifting to negotiate lockdown restrictions, but the overall operating model remains and young people continue to be groomed through various methods, including both online and in physical spaces.
- In year 4 we will use the body of data gathered over 3 years to help us more accurately identify hotspot areas at ward level and facilitate a more contextual safeguarding response, which highlights extra-familial locations that present a risk and therefore an opportunity to implement more preventative activities.

### **STRATEGIC FINDINGS AND** RECOMMENDATIONS

### **KEY FINDINGS**

### RACIAL DISPROPORTIONALITY

 Most referral characteristics have remained relatively 8% increase in the representation of Black individuals in our referral cohort, from 46% to 54%. consistent year on year, such as age, gender, ethnicity, education, and social care status. However, year 3 showed an

Disproportionate representation of Black individuals, compared with the London population, is also seen in the NCLCC (National County Lines Coordination Centre) data of the overall number of London individuals linked to County Lines, which was 60% last year, an increase of 7% from the previous year. This demonstrates that the representation of Black individuals in our referral cohort is broadly similar to the overall County Lines picture as understood by the NCLCC

- It is fundamental that we establish whether the disproportionate representation of Black individuals within R&R and NCLCC County Lines data is accurate compared with the actual number involved, or if this data is affected by issues associated with racial stigma, stereotypes or targeting.
- It is of note that the referral cohort for females looks very different to that of males with regards to ethnicity, with the highest amount of referrals relating to White females. However, comparing this data with the residential population of 10-25 year olds in London, white females would still remain under-represented and black females over-represented (see page 28 for data).

### RECOMMENDATIONS

- Racial disproportionality within the Criminal Justice System is a well-established problem, particularly relating to the over-representation of Black people. With R&R referrals broadly reflecting NCLCC London data, it would seem that determining the accuracy of this data is beyond the scope of R&R, but crucial that the issue be explored further. R&R and its partners will work with the NCLCC to explore what can be done in the upcoming financial year of 22/23 to advance our understanding and learning in this area.
- If the available data is a true representation of the cohort actually involved, the issue must be dealt with holistically to understand the cause, with a public health lens and focus on early years intervention. However, if the data we have is showing a skewed perspective on reality based on any existing systemic racial bias or prejudice, then County Lines should join the scope of Lammy's (2017) review into Criminal Justice outcomes for Black, Asian and Minority Ethnic individuals and the Mayor of London (2021) 'Tackling Ethnic Disproportionality In Youth Justice' action plan. It is of course very possible that both of these actions would be beneficial to try and achieve improved racial equality.



### STRATEGIC FINDINGS AND RECOMMENDATIONS

### **KEY FINDINGS**

### YOUNG WOMEN AND GIRLS

- We received fewer referrals for females in the past year resulting in an 18% reduction, from 99 down to 81. Given that our Gender Consultant has trained over 1000 frontline professionals in this year, we would expect that awareness levels around exploitation of young women and girls is at an improved level and partners are aware of the R&R project. This data could indicate that there has been a reduction in the number of females exploited through County Lines in the past year.
- However, our experience is that of rising complexity and greater risk to females who are groomed onto County Lines, with sexual exploitation featuring more prominently in presenting cases, with concerning links to extensive CSE networks.
- There seems to be wider systemic issues in place that create barriers to young women and girls receiving the appropriate safeguarding response. This includes cultural factors that are not considered in the potential differing models of CSE and perceived level of risk and vulnerabilities (see page 27 for further information).

### RECOMMENDATIONS

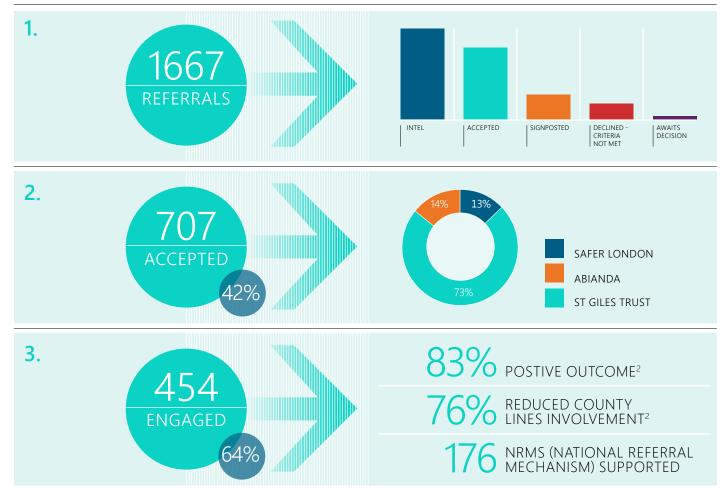
Maintaining a focus on the specific and often more complex needs of young women and girls will remain a top priority for Rescue and Response. We will bolster our efforts to raise awareness by hosting a pan-London learning event to highlight the crucial crossover of County Lines exploitation and CSE, working closely with the Met Exploitation team to help improve outcomes for victims.

### **RESCUE AND RESPONSE PROJECT:** 3 YEAR OVERVIEW

The project has continued to receive consistently high amounts of referrals each year, which follow similar peaks and troughs associated with seasonal related behaviours.

We are still encouraging partner agencies to By bmit 'intelligence only' referrals for those not wrrently in need of intervention support, which helps us continue to develop a more accurate analytical overview of the London County Lines exploitation picture relating to young people up to the age of 25 (See page 14 for further information).

### THE PROJECT TO DATE



1 Q2 FY18/19 to Q1 FY21/22 | 2 At R&R case closure

### **RESCUE AND RESPONSE PROJECT:** 3 YEAR OVERVIEW

- Project referrals in the past year 20/21 (598) remained very consistent with the previous year 19/20 (553), despite the additional challenges faced with Covid-19.
- Comparing the last 2 years of referrals reveals some very consistent trends, with a large dip in referrals during August and September and another dip during the colder months December to March.
   The Summer dip in referrals could be attributed to two things. The volume of young people frequenting public spaces in the
- <sup>®</sup>The Summer dip in referrals could be attributed to two things. The volume of young people frequenting public spaces in the daytime during school holidays, posing a greater challenger for frontline workers to spot the signs and symptoms of more vulnerable young people who may ordinarily stand out and also reduced consistency of professional workers during a period where many take leave for holidays.
- Fewer referrals in the winter months would be expected when the cold and wet weather drives people into warmer and more secluded spaces, leading to reduced contact with authorities.

### **REFERRALS YEAR ON YEAR**





### RESCUES TO DATE CARRIED OUT OVER A 3 YEAR PERIOD



Further detailed information can be found on page 24

### **RESCUE AND RESPONSE PROJECT:** 3 YEAR OVERVIEW

This map shows the distribution of all referrals to Rescue and Response across 3 years by ward, based on the residential address of the young person.

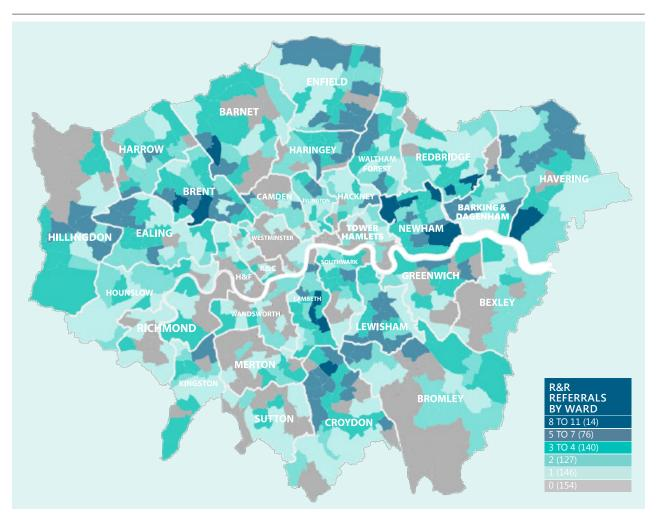
Now that we have a larger body of data collated over a 3 year period, we can better understand the geographical spread of referrals across London, looking beyond the borough borders.

is map shows how R&R referrals are very often condensed into small pockets within London boroughs, demonstrating that the issue of County Lines exploitation is arely a borough-wide issue. Analysis of this kind can help promote a more contextual response to safeguarding, by targeting limited resources into the areas with the greatest need. Contextual Safeguarding is an approach to safeguarding adolescents from harm outside of the family home and that targets the social conditions of abuse; that is the spaces where young people come to harm and the social rules at play in these spaces (See Appendix 4).

In year 4 of the project we plan to use our analytical resource to create products that will support boroughs with their strategic response to County Lines exploitation, indicating highest risk wards and prominent places that have frequently come to notice.

### WARDS WITH HIGHEST REFERRALS

WARD	BOROUGH	REFERRALS
COLDHARBOUR	LAMBETH	11
FOREST GATE SOUTH	NEWHAM	11
LITTLE ILFORD	NEWHAM	11
COLINDALE	BARNET	9
SOUTH HORNCHURCH	HAVERING	9
STONEBRIDGE	BRENT	9
THORNTON HEATH	CROYDON	9
THURLOW PARK	LAMBETH	9
TULSE HILL	LAMBETH	9




### **RESCUE AND RESPONSE PROJECT:** YEAR 3 IN FOCUS 2020/21

### 93% POSITIVE OUTCOMES IN YEAR 3

### DEFINING WHAT WE MEAN BY A 'POSITIVE OUTCOME':

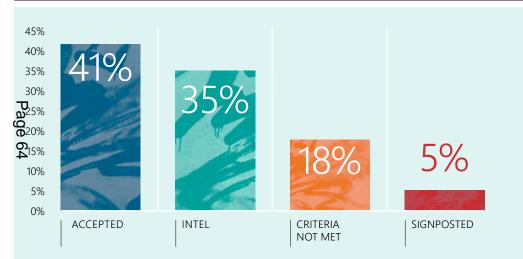
- Increased feelings of safety and reduced feelings of vulnerability (service user led)
- We Improved safety and reduced level of risk of harm (professional viewpoint)
- 2: Increased knowledge & resilience of the risk factors (ability to understand ways to stay safe through safety planning)
  - Young person has increased knowledge and awareness of issues regarding CCE, CSE and victimisation in context of County victimisation in context of County Lines
  - Increased skills to keep safe in different contexts (service user led)
  - Increased ability to positively manage relationships and create healthy attachments
  - Increased resilience and ability to influence key life decisions
  - Increased connectivity to other services (service user led).





### **RESCUE AND RESPONSE PROJECT** YEAR 3 IN FOCUS 2020/21

### WHY DO WE NOT ACCEPT SOME REFERRALS?



 As part of our aim to provide an accurate as possible overview of the London picture for County Lines exploitation of young people, we encourage frontline practitioners to make 'intelligence only' referrals into the project for when an individual does not currently need our intervention support. These referrals help us to map out the overall problem across the capital and continue to be the primary source for providing a pan-London overview of County Lines exploitation.

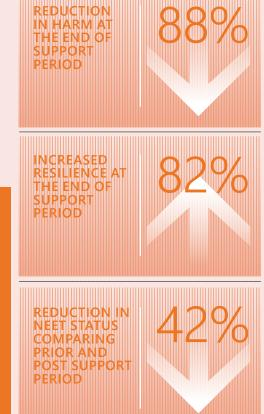
 We also receive many referrals relating to young people who do not meet our criteria of having an association with County Lines, but have shown vulnerability that puts them at risk of exploitation. Due to the team being at capacity throughout the project with confirmed County Lines cases, we have been unable to allocate these individuals internally to date, but will signpost to alternative local provision and in year 4 will be referring local exploitation cases to the Home office funded County Lines Victim Support Service operated by St Giles Trust.

### FURTHER OUTCOMES FOR ENGAGED COHORT

At the close of the year 20/21 R&R had 178 active and open cases, with 29% receiving 6-12 months intervention, demonstrating the longevity of our casework with young people.

We aim to avoid putting deadlines to our casework, seeking to close cases more organically when a young person has been effectively safeguarded and ready to transition into the next phase of their life.

LENGTH OF INTERVENTION FOR OPEN & ACTIVE CASES AT YEAR END 2020/2021	NUMBER OF YP
Less than 1 months intervention	18
1-3 months intervention	43
3-5 months intervention	66
6-12 months intervention	51
TOTAL	178



### **RESCUE AND RESPONSE PROJECT** YEAR 3 IN FOCUS 2020/21

### **REFERRING AGENCIES IN YEAR 3**



- Children's Social Care (CSC) continue to be the main referring agency, accounting for 41% of year 3 referrals, followed by County Police forces with 15%.
- Notably, County Police force referrals decreased significantly as the year progressed, with 73% of the referrals coming in the first two quarters.
- A Local Authority team name was provided in 81% of referrals in year 3. 21 different teams referred into R&R in year 3, as opposed to only 10 different teams in year 1. This demonstrates how R&R has developed a wider reach and awareness with Local Authorities as the project has progressed.



### LONDON MAP SHOWING ALL REFERRALS INTO R&R BY BOROUGH 2020/21

A total of 598 referrals were received by the Rescue and Response Project from May 2020 to April 2021. These are represented below according to the borough that held statutory responsibility for them at the time of referral, and comparisons to the year 2 reporting are shown within the borough table.

> Newham remains our top referring borough again this year

Lambeth had the largest increase in referrals at 75%

Camden had the largest reduction in referrals at 78%



N	UMBER OF REI	FRRAIS
BOROUGH	19/20	20/21
NEWHAM	43	48
LAMBETH	24	42
CROYDON	28	39
BRENT	37	35
EALING	19	30
BARKING AND DAGENHAM	17	29
HARINGEY	18	27
HARROW	25	26
BARNET	22	24
SOUTHWARK	20	24
ENFIELD	19	23
HAVERING	30	23
BROMLEY	13	19
HILLINGDON	17	19
KINGSTON UPON THAMES	15	17
WALTHAM FOREST	24	17
LEWISHAM	14	15
REDBRIDGE	11	15
WANDSWORTH	5	15
ISLINGTON	21	14
GREENWICH	9	13
HACKNEY	14	10
HOUNSLOW	18	9
TOWER HAMLETS	18	8
BEXLEY	10	7
KENSINGTON AND CHELSE	A 5	7
RICHMOND UPON THAMES	5 4	7
SUTTON	9	6
CAMDEN	18	4
MERTON	4	4
WESTMINSTER	6	4
HAMMERSMITH AND FULH.	AM 6	2
OUT OF LONDON (NOT MA	.PPED) 10	16

### LONDON MAP SHOWING ALL INDIVIDUALS LINKED TO COUNTY LINES BY BOROUGH 2020/21

During year 3 a total of 1,784 individuals have been identified as having a link to County Lines. This is a 44% reduction when compared to the same period last year (3,290). Those with a recorded link to County Lines have been collated by the NCLCC, and reflect submissions from R&R, the MPS and the county forces. There have been some changes in recording practices for CLICM (County Lines Intelligence Collection Matrix) submissions, which has contributed towards an overall reduction in individuals linked to County Lines in 20/21 compared to 19/20. Please see 'Data Caveats' on page 2 for further information on factors contributing to this reduction.

All 1,784 individuals identified in 20/21 are represented in the map across by borough, based on their residence at the time of identification. The top 6 boroughs with the highest amount of individuals linked to County Lines has remained consistent with the previous year.

Croydon, Lambeth, Newham and Brent are also our top 4 referring boroughs, indicating that the boroughs with the most notable County Lines problem are referring to R&R appropriately.



	R	ANKING
BOROUGH	19/20	20/21
CROYDON		
LAMBETH	2	2
NEWHAM	3	
BRENT	4	4
SOUTHWARK	5	4
LEWISHAM	6	6
GREENWICH	8	7
EALING	11	8
HACKNEY	9	9
ENFIELD	10	10
WALTHAM FOREST	7	11
REDBRIDGE	12	12
HARINGEY	13	13
WANDSWORTH	18	14
BARKING & DAGENHAM	15	15
BEXLEY	27	16
ISLINGTON	21	17
HILLINGDON	17	18
BARNET	14	19
TOWER HAMLETS	16	19
HOUNSLOW	19	19
CAMDEN	25	22
KENSINGTON & CHELSEA	24	23
BROMLEY	19	24
HAMMERSMITH & FULHAM	22	24
MERTON	29	24
HARROW	26	27
WESTMINSTER	28	28
HAVERING	22	29
SUTTON	30	30
KINGSTON	31	31
RICHMOND	32	32
	0.2	02

### **DEMOGRAPHICS FOR R&R REFERRALS AND LONDON INDIVIDUALS LINKED TO COUNTY LINES** 2020/2021

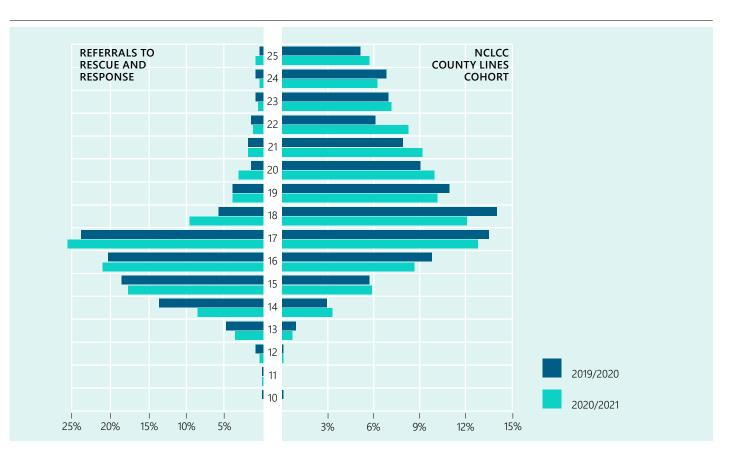
### AGE

Referrals into R&R are significantly younger than the overall NCLCC County Lines Cohort. The graph shows that only 22% of R&R referrals are aged 18-25 years, whereas 69% of all individuals up to 25 years of the County Lines Chort are aged 18-25 years.

### ତି ଜିctors contributing to a decline of referrals for ଅଛ-25 year age group:

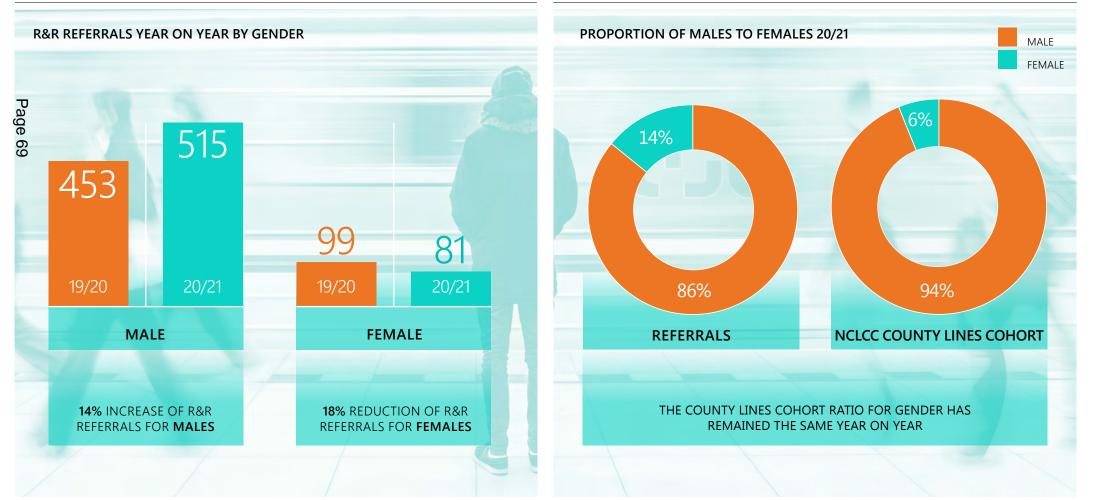
- Young adults are not viewed as possible victims of exploitation due to their age, instead they are presumed to be perpetrators.
- Children have more services around them, so there is more oversight around risk, safety and vulnerability. This is an issue of transitional safeguarding, where the 18+ cohort experience services dropping away and less responsibility for services to advocate on their behalf as they reach adulthood. We believe that many young adults are having their vulnerability overlooked, resulting in the cliff-edge drop in R&R referrals for 18 year olds.

Individuals aged 25 and under account for 76% of the total number of individuals identified as being linked to County Lines.

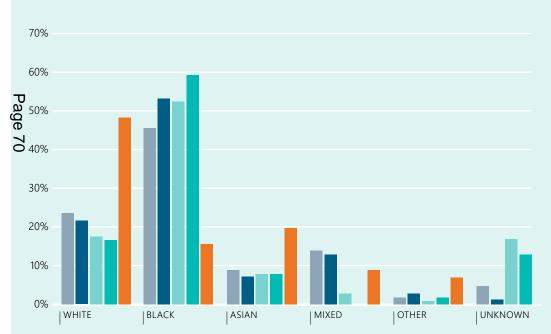


#### **DEMOGRAPHICS FOR R&R REFERRALS AND LONDON INDIVIDUALS LINKED TO COUNTY LINES** 2020/21

### **GENDER**



#### **DEMOGRAPHICS FOR R&R REFERRALS AND LONDON INDIVIDUALS LINKED TO COUNTY LINES** 2020/21



#### **REFERRAL OBSERVATIONS**

Year on year, there are small changes to all ethnicities except for Black individuals.

There was an increase of referrals by 8% from 46% to 54% for Black individuals.

There was also increased recording for young people's ethnicities, with missing information for only 1% compared to the previous year of 5%.

# COMPARISONS TO THE LONDON POPULATION

Referrals for White, Asian and Other ethnicities are under-represented compared to the London population. Referrals for Black or Mixed ethnicities are over-represented compared to the London population.

#### COUNTY LINES COHORT OBSERVATIONS

There are a low number of Mixed ethnicity recorded for the County Lines cohort, due to the recording practices of Mixed ethnicities being categorised under Black, Asian and Other categories.

Black individuals from London aged 10-25 years are 6 times more likely to be referred to R&R for County Lines concerns compared to all other ethnicities of the same age.

		WHITE	BLACK	ASIAN	MIXED	OTHER	UNKNOWN
REFERRALS	19/20	24%	46%	<b>9</b> %	14%	2%	5%
	20/21	22%	54%	7%	13%	3%	1%
COUNTY LINES COHORT	19/20	18%	53%	8%	3%	1%	17%
	20/21	17%	60%	8%	0%	2%	13%
LONDON POPULATION AGED 10-25YRS*	2021	49%	16%	20%	9%	7%	0%

18

REFERRALS 19/20

REFERRALS 20/21

COUNTY LINES COHORT 19/20

COUNTY LINES COHORT 20/21

LONDON POPULATION AGED 10-21YRS

\*Source: GLA - London datastore

# DEMOGRAPHICS FOR R&R REFERRALS

Additional demographic information is recorded at point of R&R referral by the referrer, and the accuracy and availability of this information is dependent on what information may or may not be known to them at that time. The below reflects what was recorded during year 3 and comparisons have been drawn to the reporting from year 2.

## EDUCATION

%% of young people referred were in education at the time of referral and this has remained the same as year 2 (41%). Of those that were in education, 35% attended a mainstream school. This is an reduction from 40% recorded during year 2.

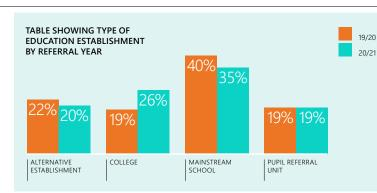
Gender comparisons show that of the 213 males attending education, referred, 29% attended college and 35% attended mainstream school. Of the 35 females attending education, most were attending a PRU, which accounts for a much larger proportion compared with the male cohort.

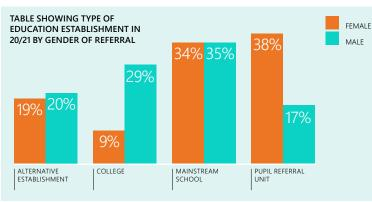
### COUNTY LINES AND EDUCATION

Grooming can occur outside the gates of schools and colleges.

Once a young person has been groomed, the exploiter will use that young person to widen the young people they have access to. The exploiter may not be going directly to school, but once they have one young person who attends school, their friendship or peer group will become a target.

Initially, young people may be identified at education establishments as 'perpetrators' as opposed to victims until further digging is done around the complexities and power dynamic of their situation.





### **GANG ASSOCIATION**

27% of young people had a gang link recorded by the referrer at time of referral. This is compared to 39% in year 2.



#### SAFEGUARDING AND DISCLOSURES IN EDUCATION

"In training, one of the caseworkers would say to professionals: "You need to think to yourself, are you a safe person for this young person to talk to? And by that, I mean, nothing that the young person says, is going to create blame and judgement" It actually works quite well, in terms of getting professionals to look inwards and actually be like, I'm not because I get on well with the kids, but I potentially would not know how to respond, or I wouldn't respond in the right way, or I wouldn't be able to hide what my face is thinking."

#### **DEMOGRAPHICS FOR R&R REFERRALS**

#### SOCIAL CARE STATUS

#### COUNTY LINES AND CARE HOMES AND PLACEMENTS

 Placing young people in care homes and placements can reduce the immediate risk to young people at risk of County Lines or other forms of exploitation. However young people may also make new County Lines and gang links at new placements.

Risk assessments should explore the contextual risk around the young person



53% of young people referred had a Social Care status at the time of referral (LAC, CIN or CP). This is a reduction from 59% recorded in year 2.

# 8%

18% of referrals were for young people who are Looked After Children. This is a reduction from 31% recorded in year 2.

as well at the risks within the placement itself whilst taking into consideration the voice of the young person.

- Staff at care placements may not always be equipped to deal with the complexity of risk and may recruit agency staff which can lead to a transient workforce. and thus continuous training around understanding the complexity of County Lines is needed
- After two to three placements, young people are very much aware that care homes are a 'holding place' until they are over 18 or able to move out of the social care realm of responsibility. One R&R case worker has stated that no young person they have worked with has ever felt that a care placement feels like 'home'.



TABLE SHOWING PERCENTAGE OF YOUNG PEOPLE WITH A SOCIAL CARE STATUS IN 20/21 BY GENDER OF REFERRAL

FEMALE | MALE

#### LEARNING DISABILITIES

#### COUNTY LINES AND **VULNERABILITIES**

Exploiters will try and identify vulnerabilities and groom accordingly.

Young people that are referred to R&R tend to be bottom of the County Lines hierarchy and often these young people do not have an understanding of the risks involved around working on the lines, rather than them being targeted because of a specific disability or learning difficulties.

Caseworkers have noticed that some young people may be academically gifted, but not as capable in dealing with difficult or dangerous situations associated with criminal exploitation.



- R&R workers have sometimes had to push for assessments to be done. CAMHS waiting lists are high as is the threshold, and cases can be closed if one appointment is closed. Young people exploited in County Lines need patience and services may not always understand.
- Services seemed reluctant to recognise that a young person's involvement with County Lines could be due to a vulnerability such as a learning disability and centred too heavily on the young person's ability to make choices.

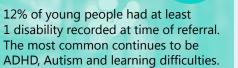




TABLE SHOWING PERCENTAGE OF YOUNG PEOPLE WITH A **RECORDED DISABILITY IN 20/21** BY GENDER OF REFERRAL

6%

FEMALE | MALE

# demographics DEPRIVATION

Rescue and Response wanted to explore whether there was a correlation between referrals to the project and deprivation.

The Indices of Deprivation 2019\*, are the vernment's primary measure of deprivation for mall areas (LSOA's) in England, and the Greater ondon Authority have calculated summary measures for wards in London.

The Index of Multiple Deprivation (IMD) combines measures across seven distinct aspects of deprivation.

#### They include:

Income, Employment, Education, Health, Crime, Barriers to Housing and Services, Living Environment

37% of wards with 5 or more referrals for London fall into the highest 20 percent of Index of Multiple Deprivation (IMD) score for London.

The Spearman's Rank Correlation Coefficient for all referrals to the project against the IMD score is 0.46 which indicates a low correlation.

The maps on the right show the ward comparisons for the top three referring boroughs to Rescue and Response and the borough specific correlation.

In conclusion, deprivation may be a factor towards County Lines, but it is not a significant enough singular factor to show a causality.

#### NEWHAM

- 118 referrals received over 3 years
- is the 3rd most deprived London borough
- Forest Gate South and Little Ilford are second and third highest wards for referrals
- The Spearman's Rank Correlation Coefficient for Newham is 0.49 which shows a moderate correlation.

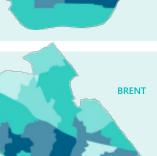
#### BRENT

- 107 referrals received over 3 years
- is the 10th most deprived London borough
- The Spearman's Rank Correlation Coefficient for Brent is 0.24 which shows a low correlation.

#### LAMBETH

- 98 referrals received over 3 years
- is the 11th most deprived London borough
- Coldharbour ward in Lambeth has the highest number of referrals than any other ward.
- The Spearman's Rank Correlation Coefficient for Lambeth is 0.21 which shows a low correlation.

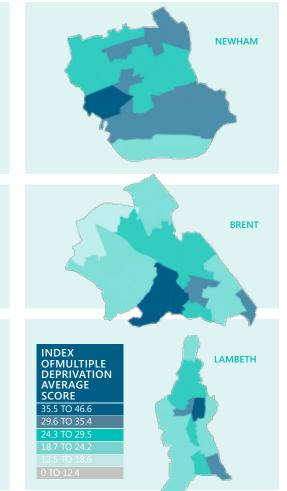




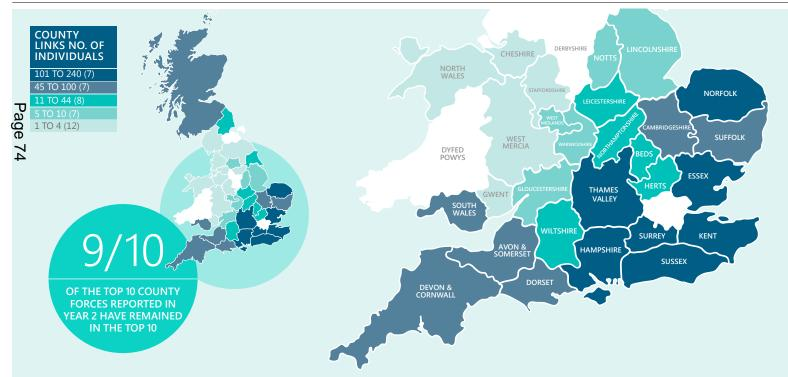
NEWHAM



# MAPS SHOWING THE IMD AVERAGE SCORE BY WARDS



# **UK MAP SHOWING LONDON INDIVIDUALS LINKED TO COUNTY LINES BY COUNTY FORCE AREA** 2020/21



Of the total 1,784 individuals identified as having a link to County Lines, a county name was recorded for 95% of them. These links are shown mapped below by county police force area.

#### NOTABLE INCREASES

Surrey and Suffolk have seen their recorded activity increase during year 3, moving Suffolk up into the top 10 table. Surrey has recorded a significant increase compared to year 2, jumping from 9th to 3rd most prevalent county area.

#### NOTABLE DECREASES

Dorset saw the largest reduction, moving down 5 places, with Sussex and Thames Valley both moving down 3 places. Avon & Somerset saw reductions which moved this county out of the top 10 for year 3.

#### WHICH WERE THE MOST PREVALENT COUNTY AREAS IN YEAR 3?

The county areas closest to London continue to have the highest recorded links to London County Lines individuals, and again, in particular those along the south coast.

The top county of Hampshire was ranked second in year 1 and first in year 2. Surrey and Suffolk have recorded an increase in the number of individuals in year 3 compared to year 2.

TOP 10 COUNTY FORCES	INDIVIDUALS LINKED	20/21 RANKING	19/20 RANKING
HAMPSHIRE	240	1	1
KENT	162	2	5
SURREY	145	3	9
ESSEX	122	4	7
SUSSEX	119	5	2
THAMES VALLEY	109	6	3
NORFOLK	102	7	6
SUFFOLK	100	8	11
DORSET	83	9	4
CAMBRIDGESHIRE	79	10	8

# UK MAP SHOWING LONDON INDIVIDUALS LINKED TO COUNTY LINES BY ASSOCIATED TOWN 2020/21



#### WHICH WERE THE MOST PREVALENT COUNTY TOWNS IN YEAR 3?

Brighton has moved from the top recorded town in 19/20 to a ranking of 9, whereas Ipswich now moves to the top most recorded town with a total of 31 London individuals known to be linked with County Lines activity there.

TOP 10 COUNTY TOWNS	INDIVIDUALS LINKED	20/21 RANKING	19/20 RANKING
IPSWICH	31		7
CAMBRIDGE	25		2
PORTSMOUTH	21		4
SOUTHAMPTON	21		3
SWANSEA	16	5	10
BASINGSTOKE	15		5
GUILDFORD	14		52
SOUTHEND	14		12
BRIGHTON	13		1
MEDWAY	12	10	6

Of the total 1,784 individuals identified as having a link to County Lines, we have specific county towns recorded for 29% of them. This is compared to 59% in year 2. The top ten county towns are reflected below, with the majority of them sitting within one of the top ten county areas.

#### NOTABLE INCREASES

Southend and Guildford have seen a significant increase on the year 3 reporting. This trend has lead to these two towns moving into the top 10 county town list.

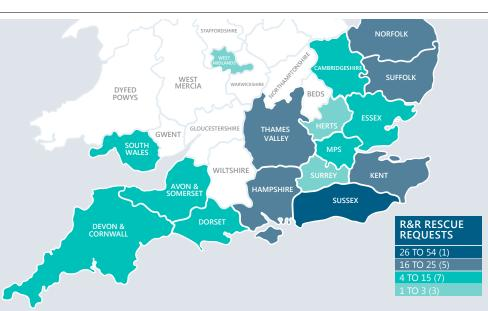
#### NOTABLE DECREASES

Bournemouth and Northampton were ranked 8th and 9th on the last year reporting table; in the year 3 they have seen a significant reduction and are no longer listed as a top 10 county towns.

# **RESCUE AND RESPONSE** RESCUE SERVICE

The R&R Rescue service is operated by St Giles Trust, who offer an immediate 'rescue' for young Londoners up to the age of 25 who have come into contact with authorities through suspected County Lines in areas outside of Page London. This could be a young person taken into police protection, coming into contact with British Transport Police or being bailed of from a custody suite or court. The Rescue team operate a 24/7 helpline to offer support and will carry out rescues between 9am-10pm, by collecting the young person by car and driving them back home to London. St Giles Trust Outreach workers with lived experience will use this 'teachable moment' to discuss the risks of County Lines with the young person and discuss options for continued engagement with R&R. For rescue requests from counties further afield, the team will sometimes try and 'meet halfway' with county force polices to facilitate a longerdistance rescue.

A total of 208 rescue requests were received and 78 rescues carried out since the beginning of the project to April 2021. These are represented below according to the county that have submitted the rescue request. Table represents the number of rescue requests and rescues that have taken place in these counties.



#### **RESCUE REQUESTS**

Most of the rescue requests were received from Sussex (54) and Hampshire (25). Top 5 counties have submitted 64% of all rescue requests.

#### RESCUES

Although not all rescue request resulted in a rescue, the number of rescues has been steadily increasing in 20/21. A total

of 35 rescues were completed between May 2020 and April 2021. The St Giles Trust team operating the rescue service is a small unit and cannot always facilitate a rescue request due to limited capacity, particularly when requests are made at very short notice with significant travel times. Where R&R cannot carry out the rescue, our team will endeavour to facilitate the rescue through liaison with local authorities through our borough SPOCs.

#### WHERE IN UK DID R&R RESCUE YOUNG PEOPLE FROM?

Sussex and Hampshire account for a 40% of all rescues completed. This correlates with both counties featuring highly in the NCLCC data on London individuals linked to County Lines, with Hampshire ranking top for the past 2 years and Sussex ranking 2nd in 19/20.

COUNTY FORCE	RESCUES REQUESTS	RESCUES
SUSSEX	54	21
HAMPSHIRE	25	10
THAMES VALLEY	19	7
SUFFOLK	18	9
KENT	18	5
NORFOLK	17	5
DEVON & CORNWALL	10	6
DORSET	9	4
LONDON	9	3
ESSEX	6	3
SCOTLAND	6	1
CAMBRIDGESHIRE	5	2
AVON & SOMERSET	4	0
SOUTH WALES	4	1
SURREY	2	1
HERTFORDSHIRE	1	0
WEST MIDLANDS	1	0

# CROSS-CUTTING THEME YOUNG WOMEN AND GIRLS

#### OVERVIEW OF ABIANDA GENDER CONSULTANCY BY JOCELYN YEBOAH-NEWTON

In this section we will see a summary of the work and findings of our Abianda Gender Consultant, Jocelyn Yeboah-Newton. In the past year Jocelyn has dealt with some incredibly high-risk cases relating to vulnerable girls, and doing so, has made a series of observations and recommendations from her experiences of allenges that reflect wider issues concerning our response and safeguarding of young women and girls.

### CULTURAL CONTEXT

In the complex cases presented, many were from marginalised groups, and were of colour. This often resulted in them being subjected to adultification by professionals, society and perpetrators (The Children's Society, 2018). Creating barriers to early intervention and misinterpretation of trauma-informed presentations and behaviours of young children and womxn.

Imkaan and University of Warwickshire (2015), found that the lack of interrogation across the sexual violence sector into the range of barriers linked to language, poverty, immigration and culture of Black and Minority Ethnic communities is diverse and nuanced. Not understanding these factors and including this insight into the safeguarding and supportive measures of women and girls from these communities can significantly impact how they engage with the support offered and whether they are kept safe.

#### SUMMARY HIGHLIGHTS:

- Increasing level of complexity young women are experiencing
- Abianda's response to the changing complexity and the potential impact on resources
- The level of systemic injustices some cases have had to navigate
- The need for a more coordinated and strategic response across and outside of the partnership

### **KEY OBSERVATIONS:**

- Missed opportunities to investigate potential network of perpetrators/ exploiters
- Indicators of sexual trauma and the initial disclosure of harm were not responded to with the appropriate actions for the vulnerabilities presented
- Intelligence not used to safeguard the children holistically or contextually
- Missed opportunities for earlier intervention at several stages of some cases
- Cultural factors were not considered in the potential differing models of CSE and perceived level of risk and vulnerabilities

• NRMs were either not updated by all respective professionals involved and/or, had no outcomes to report despite a vast amount of professionals involved

#### **RECOMMENDATIONS FOR NEXT STEPS:**

- Professionals actively aware of the victims' age, vulnerability, and cultural context
- Support to escalate case support across the MPS and Social Care
- Collaborative contributions from the professional network for NRMs
- Ensuring consistently proactive support from MPS, including Exploitation Units to help explore intelligence shared
- Professionals aware of indicators of complex trauma and exploitation
- Timely outcomes of NRMs
- Victimless investigations and prosecutions
- Influence in legal advice, housing, and traumainformed therapeutic interventions + risk mapping


# CROSS-CUTTING THEME YOUNG WOMEN AND GIRLS GENDER CONSULTANCY

#### TRAINING DELIVERY

The Abianda Gender Consultant role was introduced in July 2020 and delivered 23 training sessions to 1027 professionals during the year 20/21. The training 'Young Womxn, Girls, Gangs & County Lines' helps support frontline professionals to address the specific needs of young women and girls at risk of County Lines exploitation.

#### CASE CONSULTATIONS

Abianda's Gender Consultancy adds value to the systems change element of the Rescue and Response project. The core element of the role is to offer support to professionals supporting young women and girls who are experiencing County Lines exploitation, strength-based, solution-focused and young women-led tools of support through case consultations and training. This aims to support a much-needed shift in culture and create systems change practice.



#### PROFESSIONALS ATTENDING THE TRAINING REPRESENTED A BROAD VARIETY OF SECTORS AND SERVICES

Work Coaches - DWP, Job Centre Plus
Child Exploitation Leads - MPS
Social Workers - CSC
Lawyers - Just for Kids Law
Mental Health Nurses - NHS
Case Workers + Practitioners - Third Sector
Youth Workers - Community Centres
Custody Suite Officers - MPS
Youth Offending Teams
Youth Justice Teams
Integrated Youth Teams
Teachers across Colleges, Schools and
Alternative Education
Targeted Early Help
Sexual Health Nurses - NHS
Social Justice Interns
Social Work Students
National Probation Service
Safeguarding Leads Across LA,
Third Sector, and Education

# CROSS-CUTTING THEME YOUNG WOMEN AND GIRLS DEMOGRAPHICS

#### **ETHNICITY**



Ethnicity of female referrals into R&R differs quite significantly from the ethnicity of our overall project cohort. White females have been the most referred group in years 2 and 3, with a slight reduction of 2% in the last year. Black females followed closely in year 2 and year 3, marginally increasing by 1%.

Mixed ethnicity saw the greatest fluctuation, with a 7% increase in year 3. The breakdown of this Mixed cohort in 20/21 is as follows:

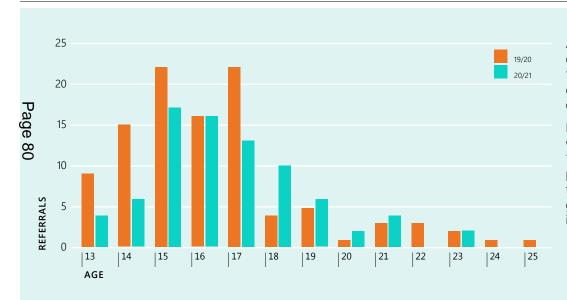
#### Mixed - White and Asian (1%) Mixed – Other (5%) Mixed - White and Black (19%)

It is important to recognise that even though we have a larger quantity of referrals for White females, the residential population of White individuals in London is much greater than that of the Black population, meaning that proportionately we have the largest representation of Black females in our referral cohort. The breakdown of the Mixed ethnicity group also shows that the White and Black group is by far the largest sub-group. "We're human beings, we support them (young women) to feel safe, to feel able to try to make changes in their life that may, if they hadn't come through this project they may never have been able to do. We provide them spaces to explore their self esteem, their needs, and what they want for the rest of their life." Abianda Practitioner



## **CROSS CUTTING THEME** YOUNG WOMEN AND GIRLS DEMOGRAPHICS

### AGE AT TIME OF REFERRAL



As we have seen with the overall age demographic, female referrals significantly 'drop off' after the age of 18, which continues to substantiate our concerns of underreporting in early-adult years.

However, year 3 data demonstrates that we have had an increase in referrals for 18 to 21 year olds compared with the previous year. Furthermore, year 3 saw fewer referrals for the younger female age groups referred into R&R, with reductions in the 13 to 15 year olds range.



# CROSS-CUTTING THEME YOUNG WOMEN AND GIRLS BOROUGH ENGAGEMENT

#### **TOP 10 REFERRING BOROUGHS**

From our overall project top referrers in year 3, we can see that the top 10 boroughs are referring young women and girls into R&R at very varied amounts. Many of these boroughs experienced drastic changes in the percentage of YW referred in the past year compared to 19/20.

- Faling had the largest shift, with a reduction from what was the highest proportion of referrals for YW in 19/20 at 42%, down to 7% in 20/21.
- Croydon also saw a similar shift, having a large uptake in overall referrals but much fewer for YW.
- Newham, Lambeth and Barking and Dagenham were the only boroughs here who increased their proportion of referrals for YW in the past year.
- Barnet have not referred any females over year 2 and 3, which may indicate that further engagement is required to highlight exploitation of females or that Barnet is having a different experience regarding gender and County Lines exploitation.

	2019	9/20	2020/21		
	TOTAL REFERRALS	% OF YW REFERRALS	TOTAL REFERRALS	% OF YW REFERRALS	
NEWHAM	43	12%	48	23%	
LAMBETH	24	4%	42	12%	
CROYDON	28	32%	39	8%	
BRENT	37	22%	35	14%	
EALING	19	42%	30	7%	
BARKING & DAGENHAN		0%	29	10%	
HARINGEY	18	22%	27	19%	
HARROW	25	20%	26	4%	
BARNET	22	0%	24	0%	
SOUTHWAR	K 20	25%	24	13%	

#### TRAINING

Training was offered to all London Boroughs and delivered on a quadrant basis (North, East, South and West).

Waltham Forest is an example of a borough with good engagement with our young women and girls service, where Abianda has a strong presence in the Exploitation and Risk Panel, which has seen an increase of young women being identified as at risk of CSE and CL exploitation. Abianda and Waltham Forest have ensured that young women who were appropriate for referral were offered an intervention through R&R. Additionally, Waltham Forest also have a high uptake of the borough training offer.

# **CASE STUDY** ABIANDA

### ABIANDA

#### **OVERVIEW**

When the young woman was referred into the service, she faced multiple risks including threat to life; challenging and exploitative relationships within the family; ongoing missing episodes, a long history of non-engagement with support services; a history of harm and abuse and multiple criminal charges.

### "Thank god she has you, no-one else gets it, they can't see what's happening to her. "

...a family member thanks us consistently for our efforts to support the young woman in a way that works for her and never makes them feel excluded."

#### RESPONSE

The Abianda practitioner was able to provide a safe and trusting space where the young woman could be safe from the current issues, risks and fears in her life, be led by the young woman's felt needs, hold space for the young woman and build trust for conversations to begin, which allowed her to build a rapport with our practitioner.

Once aware of all issues that were present, the practitioner was able to connect with the appropriate services whilst ensuring that the existing professional network understood how to best engage and understand her needs.

The network included social services, police, mental health services and independent advocates. The practitioner played a role in galvanising the network, ensuring the young woman's case remained open to make certain support would be provided. Support for the family was also sought, as they faced numerous risks due to the young woman's current circumstances. This improved family support and dynamics, having a huge impact on her own family relationships.

#### OUTCOME

When the work began, the young woman would not call or text any professionals, whereas now she calls, texts and arranges her own appointments and meetings.

There has been a huge shift in her involvement with her own advocacy, she now engages with her mental health team, social worker and is seen by a specialist service to identify and take care of her own physical and mental health. Her missing episodes have reduced and she is assessing past relationships which were unsafe.

The young woman is now aware how services work and what they require from her to be able to support her. She was previously unable to regulate her emotions or prioritise her own mental wellbeing, now she has hope for the future and is exploring art as a means of grounding. She is now taking her court proceedings seriously and has understood the impact of criminal charges on her life, she continues to engage well with her legal team.

The young woman's emotional wellbeing is improving, she is setting and achieving goals for herself and is able to talk about her wellbeing needs and, seeking out support.

# **CROSS-CUTTING THEME** THE COVID-19 PANDEMIC

The COVID-19 pandemic has had an impact on County Lines activity and the young people being supported through the project, mostly related to their mental health and wellbeing. R&R project referrals have not been affected much by the pandemic, as we received 598 referrals in year 3 in comparison to 553 referrals in year 2.

#### THE IMPACT OF THE LOCKDOWN ENVIRONMENT ON R&R

**Factor 1:** Adapting to a new way of working with the young people referred to the project. All activities for young people were coordinated while working remotely. Challenging to engage a young person virtually, with factors such as lack of eye contact having an impact on effective communication and building trust in caseworker relationships.

**Factor 2:** Local lockdowns and the Tier system impacted the way rescues were conducted and special safety measures had to be considered to make the vehicles suitable for continued use. The safety of the Outreach rescue team was also a concern, as we had to be mindful of staff members who presented as having an increased risk or cohabiting with vulnerable people.

#### THE IMPACT OF COVID-19 ON MENTAL HEALTH

### Isolation

Young people reportedly struggled with the isolation that the pandemic had created.

## Increase in substance misuse

The demand for drugs during the lockdown period was reportedly very high.

## Safe spaces closed


Having nowhere to go caused young people to be more stressed and affected their behaviour.

## Opportunities decreasing

Lack of job opportunities may have led to increased mental health issues and anxiety.

## Undiagnosed MH

Services across the board were disrupted, which in turn may have had an impact on the earlier intervention of mental health diagnosis.



### CROSS CUTTING THEME THE COVID-19 PANDEMIC

# HOW DID THIS IMPACT THE RISKS POSED TO YOUNG PEOPLE?

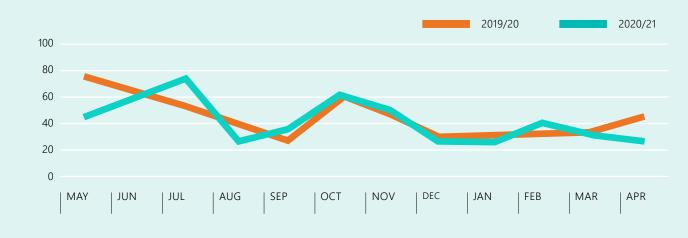
Insight from Service Manager, Safer London:

year that saw an increase in COVID-19 cases, a national lockdown and public uncertainty to deliver intervention "Our R&R practitioners worked tirelessly throughout a difficult support to children and young Londoners being exploited by criminal gangs to do County Lines. From the view of a young Londoner that was referred in 2019 and the case was not closed throughout the COVID 19 Pandemic due to the support needs and risk factors that made them susceptible to County Lines gangs. The young person's journey went from going 'country' every day to no involvement in County Lines. However, working with Mental Health and Wellbeing specialists the young person became increasingly anxious and agitated following the announcement of the second lockdown, the lack of predictability around COVID-19 and the level of changes to government guidelines. The young person had a good working relationship with the lead practitioner and contacted her multiple times outside of sessions to share positive news (hearing about new and exciting job opportunities) and also when they were struggling (especially around the COVID-19 pandemic),

finding navigating the uncertainty overwhelming and facing concerns around the long-term, global consequences of the virus. The young person was proud of the journey they had been on with our provider and spoke at length about their goals and aspirations in life. The young person vented frustrations around COVID-19, scepticism around the government's response and specifically fears around the vaccine, in that they would develop further difficulties."

#### **REFERRALS OVER THE COVID-19 PERIOD**

The referrals comparison from years 2 and 3 are very similar, particularly from September through to March, where the referral pattern is almost identical year on year. This demonstrates that we saw no real change in referral rates pre-Covid-19 compared to when we were at the height of the pandemic.



# **CASE STUDY** SAFER LONDON

# saferlondon

#### **OVERVIEW**

A young person aged 17 was referred following a hospital attendance for a severe injury to their hand where it was found that the young person had been exploited to engage in County Lines and the injury was directly linked. The young person was at risk from criminal gangs, although had not disclosed who the perpetrators were. The young person had no access to income which may have been a driver for County Lines. This was also a barrier to accessing education and training.

"The young person has noted improvements since first being referred. The main improvements being more open, improvements in mental health and comfortability travelling, feeling more motivated with education and seeking work."

#### RESPONSE

The person's safety was a major concern during the initial stages and continued to be the focus throughout his intervention support. The young person was provided interim housing outside of the 'area'. Eventually the young person returned to his local borough and the Safer London support worker shared this information to wider professionals, who were able to work collaboratively to implement an effective safety plan.

The young person was initially NEET (Not in Education, Employment or Training) at referral stage but had aspirations to work in the construction industry. The lead worker and young person explored this in one to one sessions and developed an action plan to support the young person to achieve his goals. During initial stages, the young person was exhibiting clear signs of PTSD and smoked cannabis frequently to cope with the situation he found himself in. This was regularly reviewed during intervention. The young person struggled to cope during lockdown and needed constant reassurance from his professional network. During intervention, positive coping strategies and resilience building was explored. The young person reflected on previous positive coping strategies he used, such as riding his bike.

The young person now states that he now knows the difference between positive and negative influences and could identify a healthy/unhealthy relationship. The young person was often praised during professional meetings for his engagement and politeness.

#### OUTCOME

The young person has had no further involvement with the YOS and maintains that he is no longer offending. The young person has not come to the attention of the police since his exploitation and subsequent engagement with Safer London. Access to ETE (Education, Training and Employment) was improved by providing continuous advocacy for this young person. The young person accessed the Safer London 'Hardship Fund' to get a laptop and now has a clear direction of what he would like to achieve in life and has a better understanding of the steps needed to achieve these goals. The young person is currently engaging with Skills Training and has attended job fairs and interviews.

The young person's physical and mental health have improved, and there has been a noticeable difference from when first referred. There have been no concerns around offending since his referral to R&R.

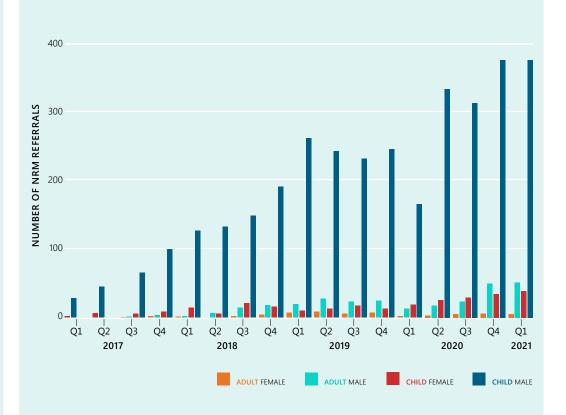
# **CROSS-CUTTING THEME** NATIONAL REFERRAL MECHANISM (NRM)

The project has seen a year on year increase in NRMs supported by R&R service providers. This includes providing evidence to support the Conclusive Grounds decision making process and providing advocacy on behalf of the young person for their NRM to be factored into Criminal Justice proceedings. We also have R&R staff members participating in the local NRM decision making pilots in North and West London.

NRMs in general have drastically increased over the past 4 years, predominantly due to the large numbers of male children being referred (See Home Office graph). Since January 2020, a flag within the NRM digital casework system identifies County Lines referrals. For those exploited as children, an increase in the identification of County Lines cases has partially driven the rise in the number of cases categorised within the 'criminal exploitation' category, with 40% of all child referrals for criminal exploitation being flagged as County Lines.







# **NATIONAL REFERRAL MECHANISM (NRM)**

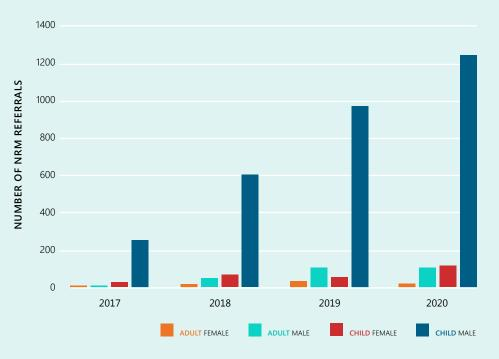
# OVERALL NRM CONCLUSIVE GROUNDS DECISIONS

In 2020, the Single Competent Authority made 3,454 conclusive grounds decisions, a slight decrease from 3,616 made in 2019. Of the conclusive grounds decisions made in 2020, 89% (3,084) were positive and 11% (370) were negative. The proportion of positive conclusive grounds decisions was higher for child potential victims (95%; 1,556) than adults (84%; 1,453). The average (median) time taken from referral to a conclusive grounds decision made in 2020 was 339 days.

#### COUNTY LINES FLAGGED NRMS

In 2020, 1,544 referrals were flagged as County Lines referrals, accounting for 15% of referrals received and an increase of 31% from 2019. The majority (81%; 1,247) of these referrals were for male children.







#### **NATIONAL REFERRAL MECHANISM (NRM)**

## THE R V BRECANI RULING AND THE FUTURE OF NRMS IN THE YOUTH JUSTICE


R v Brecani is a judgment that was handed down on the 19th May 2021 by the Lord Chief Justice of England and Wales. The judgment has sent shockwaves through both the legal profession and those who work with vulnerable victims of modern day slavery.

In summary the Court of Appeal has held the following:

- The Single Competent Authority case worker's findings of Conclusive Grounds, is not admissible in evidence in a criminal trial and;
- A Single Competent Authority case worker cannot give expert evidence of their findings (of Conclusive Grounds) as they are not experts.

#### WHAT'S NEXT FOR NRMS?

- This ruling is likely to be a major setback for those concentrating their efforts on highlighting criminal exploitation during both police investigations into County Lines and the subsequent criminal justice process. There will now be much more reliance on the police to proactively seek out and provide evidence of modern day slavery.
- Despite the challenge of NRM admissibility, as a project we will continue to support the NRM process. One of the major benefits of a County Lines related NRM referral is that a crime report will automatically be created for the instance of criminal exploitation to be investigated by police. Therefore, giving rise to the opportunity for exploiters to be identified and victims to use the Section 45 defence under the Modern Slavery Act 2015.



# **CASE STUDY** ST GILES TRUST

# St Giles

Turning a past into a future

#### **OVERVIEW**

A young person was referred to R&R following an arrest related to County Lines in Essex. This was the second time that the young person had been arrested, but the first time relating to County Lines as well the first time for the family reporting the young person going missing. Essex police made the referral to R&R and at the time the young person was not working with a Social Worker or any other professional support services. The young person communicated his needs to obtain confidential legal advice regarding the arrest and pending charges for a drugs supply offence. Fears were that this would irreversibly and detrimentally affect the young person's future prospects and as he was 18 years old, he would likely receive a custodial sentence.

"The young person's relationships with his family have significantly improved and he is able to go out freely whilst in open communication with parents. I have also heard from the young person's father who has spoken of how different the young person has been since his engagement with R&R. He said that he was extremely proud of his son and has thanked us profusely. I shared that the young person's achievements were due to his own commitment and determination."

#### RESPONSE

Legal advice was sought via other resources, such as the R&R coordinator, Just for Kids Law, Human Trafficking Foundation and Philippa Southwell (Consultant Solicitor, expert in Exploitation/CCE). The relevant information relating to the young person's concerns was provided and at the same time maintaining the young person's anonymity as requested.

The legal information acquired enabled the young person to make a decision about whether or not he would consent to an NRM referral, for which he did later consent. This also helped alleviate stress about his pending charges.

Support plans were also introduced, which enabled the young person to work towards some positive goals. The young person's over-arching goal was to own his own business one day and he wanted to study business at university. Short term goals consisted of completing the Police bail requirements and seeking legal advice. These were both achieved, which further built on the trust in the working relationship as well as helping the young person to move out of a very stressful mind space.

#### OUTCOME

The young person completed his police bail successfully and has not gone missing for the duration of working with St Giles Trust. The young person has not been involved in any criminal activity or come to police attention. The young person has done extremely well academically and received offers from multiple universities, eventually settling on his preferred option. At the time of publishing, the young person still awaits a conclusive grounds decision regarding his NRM referral.

# **PROJECT OUTCOMES FOR INITIAL 3-YEAR PROJECT**

- 1. Minimum of 600 YP case worked
- 2. Reduction in recorded criminal behaviour
- 3. Increase in number of YP identified as being exploited
- 4. Increase in engagement with services
- 5. Better understanding of the problem and networks
- 6. Increase in number of YP identified as being at risk
- 7. Increased knowledge of the risk for young women associated with County Lines/criminal networks
- 8. Increased feelings of safety and reduced feelings of vulnerability
- 9. 400 front line workers trained
- 10. Increase in referrals to NRM
- 11. Increase in referrals to family support services
- 12. Increase in number of CSE cases referred to safeguarding and increased links between London and regional services
- 13. Decrease missing episodes for engaging cohort

In this section we will look back at the initial project outcomes agreed with MOPAC during the design and rollout of the Rescue and Response initiative.

This is the first time that we are reporting back on the overall project outcomes over the full duration of the project to date, so we are hoping to demonstrate the effectiveness and success of the intervention so far. The ability to track outcomes over a 3 year period has allowed us to develop a more comprehensive insight into the longer-term impact driven by the project, tracking some indicators both before and after allocation, which enables us to monitor the behavioural changes achieved.



## MINIMUM OF 600 YP CASE WORKED

Of the 707 referrals accepted onto the project over a 3 year period, 454 were case worked, falling short of the initial target of 600. As a newly introduced initiative it can be difficult to estimate realistically achievable targets. The project has operated with a waiting list continuously since the early days, meaning that R&R Partnership Coordinators would often seek local provision or alternative interventions for referrals received to avoid young people having to wait too long to be allocated to an R&R provider. In order for us to increase our numbers of young people

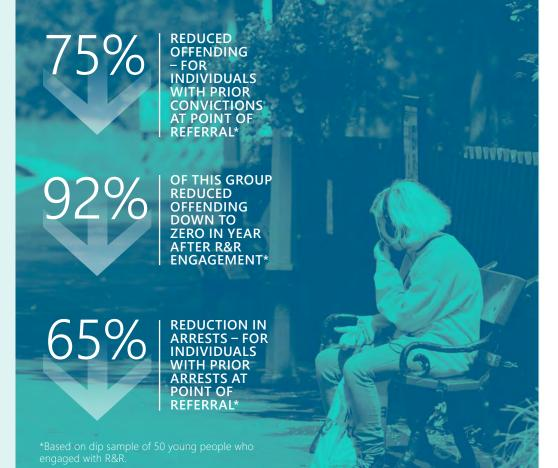
case worked, we would either need an uplift in staffing capacity or we would need to introduce time limits for intervention periods, which to date have been very flexible and seen young people case worked for longer periods, sometimes exceeding 1 year.



## 2. REDUCTION IN RECORDED CRIMINAL BEHAVIOUR

To get an initial indication of the impact of the R&R intervention on recorded criminal behaviour, we examined a dip sample of 50 young people who had engaged with R&R and completed the intervention. We looked at the number of convictions recorded on PNC (Police National Computer) for 1 year prior to allocation and 1 year after allocation. The results of our representative sample do correlate with the feedback from service providers regarding the impact of R&R on criminal offending.

Overall, the majority of young people who engaged with R&R experienced a reduction in arrests and offending. 34 of the 50 dip sampled had no previous convictions, which supports the frequently cited view that 'clean skins' are recruited specifically by exploiters. Of those that did have previous convictions at the point of referral, 75% (n=12) experienced a reduction in recorded offending after R&R engagement. 92% (n=11) of the 'reduced offending' group reduced their offending down to zero convictions in the year following R&R engagement. For the group who had previously been arrested prior to referral, 65% (n=20) experienced a reduction in arrests in the year following engagement.





## INCREASE IN NUMBER OF YP IDENTIFIED AS BEING EXPLOITED

Prior to the launch of Rescue and Response in 2018, there was no pan-London approach to monitoring the numbers of young people exploited through County Lines, so it is difficult to measure an increase in the numbers identified.

However, each year of the project to date has seen relatively high and consistent numbers of young people referred as victims of County Lines exploitation, resulting in us having a much more accurate overview of the quantity of young people involved.

#### **RESCUE AND RESPONSE REFERRALS**



## 4. INCREASE IN ENGAGEMENT WITH SERVICES

The calculation for engagement is made by taking the number of referrals accepted onto the project against the number engaged by service providers.

Engagement rates saw a large increase going from year 1 into year 2 as the project became more established and remedied any initial teething troubles.

As the Covid-19 pandemic struck, we were unable to maintain this higher level of engagement and saw a slight dip in year 3 by 5%, although still a substantial increase on year 1. This reduction is believed to be associated with the challenges of engaging young people remotely online, but we are grateful that engagement rates were not more significantly affected by this challenge.

The table across shows the referral engagement with external services during the past year 20/21, demonstrating the breadth of partners working with R&R.



#### **ONWARD REFERRALS ENGAGEMENT 20/21**

SERVICE	NO.
CHILDREN SOCIAL CARE	152
YOUTH OFFENDING SERVICE	125
EDUCATION	100
HOUSING	65
FAMILY SUPPORT	61
EMPLOYMENT	54
EMOTIONAL & MENTAL HEALTH	53
HEALTH	42
CRIME & OFFENDING	38
CRC	33
FINANCE & BENEFITS	31
DRUGS & ALCOHOL	27
ADULT SOCIAL CARE	25
RELATIONSHIP SUPPORT	10
VAWG	2
OTHER	1

# .

# 5. BETTER UNDERSTANDING OF THE PROBLEM AND NETWORKS

Yearly Strategic Analysis for 3 years has allowed us to better understand the volume of young people affected by CL exploitation, confirm the characteristics most frequently attributed to victims of exploitation and their geographic locations across London. Cross referencing this with data from NCLCC also indicates which boroughs may have an exploitation problem that is potentially not being addressed or utilising the R&R service. Information received from county police force's has also has helped us to see consistent patterns in where young people are most commonly being trafficked outside of London. As a result, we now have a far more enhanced understanding of what the County Lines exploitation picture looks like across London.

## 6. INCREASE IN NUMBER OF YP IDENTIFIED AS BEING AT RISK

Due to the large volume of young people referred into the project, to date we have predominantly worked with those who are already subject to exploitation through County Lines, rather than those at-risk of County Lines exploitation. Working with this cohort has kept us at full capacity with a near-constant waiting list since inception. Most of those identified as at-risk of County Lines exploitation are signposted to local provision within their borough or alternative support services.

In year 4 of the project we will be working closely with the Home Office funded County Lines Victim Support Service (CLVSS) operated by St Giles Trust to signpost any R&R referrals who present as at-risk of more localised exploitation.

# 7. INC

# INCREASED KNOWLEDGE OF THE RISK FOR YOUNG WOMEN ASSOCIATED WITH COUNTY LINES/CRIMINAL NETWORKS

Please see Cross-Cutting Theme section on Young Women and Girls pages 26 to 31.

# B. INCREASED FEELINGS OF SAFETY AND REDUCED FEELINGS OF VULNERABILITY

Over a 3-year period, 83% of young people engaged on the project have received a positive outcome\*. One of the key indicators for measuring a positive outcome within R&R is "Increased feelings of safety and reduced feelings of vulnerability (service user led)". We have not measured this outcome independently, so cannot provide a percentage that relates solely to this outcome. However, based on our overall monitoring of positive outcomes, we are confident that the majority of young people engaging with the project are feeling safer and less vulnerable than they were beforehand. As part of the University of Bedfordshire's R&R Evaluation 'Young People's Voice Survey', a cohort of young people receiving support from R&R at the time were asked if they felt safer overall. Of the 17 who answered this question, 11 young people recorded that they felt safer, while 2 stated that they did not and 4 responded that they didn't know.

\*See page 12 for full definition of R&R 'Positive Outcome'.



During the earlier stages of the project, 'Breaking The Cycle' training sessions were delivered to frontline professionals across the four London quadrants, with two sessions per quadrant. This amounted to approximately 600 front line workers trained initially.

Through the Abianda Gender Consultant, we delivered 23 sessions to 1027 front line professionals. The training 'Young Womxn, Girls, Gangs & County Lines' helps support frontline workers to address the specific needs of young women and girls at risk of County Lines exploitation.

On top of this, the R&R team regularly deliver bespoke training sessions or presentations for county police forces, educational establishments, local government, community sector organisations and at national child exploitation conferences. This takes our total for front line workers trained in excess of 2000 in the 3 years to date, far surpassing the initial target of 400.

# 10. INCREASE IN REFERRALS TO NATIONAL REFERRAL MECHANISM

(Please see Cross-Cutting Theme section on NRM pages 35 to 37)



#### ONWARD REFERRALS FROM R&R TO EXTERNAL FAMILY SUPPORT SERVICES



#### INWARD R&R ENGAGEMENT WITH FAMILIES OF YP ACCEPTED FOR INTERVENTION





#### INCREASE IN NUMBER OF CSE CASES REFERRED TO SAFEGUARDING AND INCREASED LINKS BETWEEN LONDON AND REGIONAL SERVICES

P We recognise that CSE (Child Sexual Exploitation) affects both males and females, but we have found that CSE is very prevalent amongst the young women that we work with. On average, approximately two thirds of all young women referred have experienced a level of CSE, whether that be current or historical, familial, relational

be current or historical, familial, relational or external. Although many of the young women referred through R&R are over 18, the exploitation has most often taken place or at least begun long before this age.

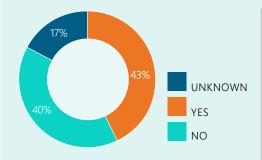
Through Abianda's structured programme, CSE is addressed in the following ways:

- Explore issues such as consent, relationships, values
- Support young women to develop critical thinking and feel safe to share knowledge of further victims
- Make referrals to and liaise with DV services, Police, Social services, Specialist sexual abuse services, Counselling/Therapy, Sexual

health services and Mental health services

- Challenge what we all too often experience as inappropriate language from professionals, this is often blaming and discriminatory
- Through our training as well as in general conversation we raise professionals awareness regarding the barriers to young women accessing support, indicators of exploitation and how to best support young women
- We work closely with placements and partners to share information and have risk response meetings where cases are identified
- Where no referral is made or a referral is on hold, we provide Case Consultations to support professionals to manage risk and increase partnership working, tightening networks around young women
- Abianda training has reach across the UK, helping raise professional awareness of the risk to Young Women and Girls beyond London

## 13. DECREASE MISSING EPISODES FOR ENGAGING COHORT

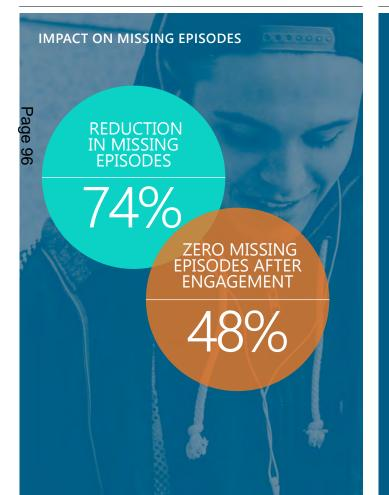



43% of young people had at least one reported missing episode believed linked to County Lines prior to referral. This is a reduction compared to 50% of year 2 referrals, indicating that R&R may now be receiving referrals at an earlier stage.

Of this 43%, the number of days missing was recorded for 78% of these young people; the most common being 1 day (16 young people), followed by 3 days (14). Overall, 1 to 7 days continues to be the most common period of time spent missing, but ranged up to 3 months. To get an initial indication of the impact of the R&R intervention on missing episodes, we examined a dip sample of 50 young people who had engaged with R&R and completed the intervention. We looked at the number of missing episodes recorded on the Met Police system 'Merlin' for 1 year prior to allocation and 1 year after allocation. Of the 50, there were 16 (32%) who had no missing episodes prior to and after engagement.

74% of the sample showed a decrease in missing episodes after engagement with R&R. The largest decrease we had in a young person's missing episodes was from 63 prior to engagement to only 7 after engagement. The median number of missing episodes prior to engagement was 3 and the median after engagement was 1, demonstrating an average 67% reduction in the number of individual missing episodes.

Of those who were reported missing at least once before engagement, 48% of the sample had zero recorded missing episodes after engagement.





LARGEST REDUCTION IN



# RESULTS FROM DIP SAMPLE OF 50 YOUNG PEOPLE WHO HAD SUCCESSFULLY ENGAGED WITH R&R AND COMPLETED THE INTERVENTION

### RESCUE AND RESPONSE PROJECT OUTCOMES & IMPACT

# **UNIVERSITY OF BEDFORDSHIRE** YEAR 3 EVALUATION SNAPSHOT



In this section we have summarised the findings from the third year of the University of Bedfordshire evaluation of Rescue and Response.

The third year of the evaluation remained focused on four key questions (see Summary), and the findings are or reported in relation to each of the questions that have remained consistent over the three years conducting the research. These were agreed at the start of the evaluation in consultation with the R&R Operational and Strategic board. The questions reflect the programme objectives and the Contextual Safeguarding framework via which the programme was evaluated (see appendix 4).

### YOUNG PEOPLE'S VOICE SURVEY

As part of the evaluation, a short digital/online survey was created in order for young people currently engaged in Rescue and Response to share some of their views about the service anonymously. We recognise the limitations of a survey method, as well as the small number of respondents and acknowledge that the evaluation was not designed with a focus on the views of young people. However, University of Bedfordshire would recommend further research into the experiences of young people affected by County Lines and how services support them as a next step in the development of Rescue and Response.

#### **GENERAL DATA**

There were 23 respondents to the survey, but only 18 were fully completed. The young people did not have to answer every question and they could choose to stop and end completion at any point.

Of the 18 surveys completed, 17 of the respondents were male and one was female, representing all three of the VCS providers, although the spread of responses varied. All the young people were aged between 15 and 22. The respondents represent a broad selection of London boroughs, with one young person coming from a bordering county.

The majority of respondents identified as Black or Mixed Heritage, with only two identifying as White. While this is a very small sample, it aligns with data that indicates the disproportionate representation of Black (in particular) and minoritised males in CCE cohorts (Child Safeguarding Practice Review Panel (CSPRP), 2020).

#### **UNDERSTANDING R&R**

The majority of the young people confirmed that they knew what Rescue and Response was about and when asked to explain what they understood about R&R, six of the young people made the link to County Lines or 'OT' whereas many viewed the service as something that offered them help and support through a mentor/youth work and would 'keep me on the right path'.

When asked to what extent they agree with the statement: Rescue and Response knows what it means to 'go country', the majority of the young people strongly agreed; none disagreed although some stated that they neither agreed or disagreed.

### **BEST THING ABOUT R&R**

Reflecting on what the best thing was about the support they are receiving from R&R, the young people were overwhelmingly positive. Some of the feedback included:

- Workers are really supportive and trustworthy
- They understand what I am saying
- I can see they know their stuff
- The flexibility of the workers
- Weekly check-ups and great support

### UNIVERSITY OF BEDFORDSHIRE YOUNG PEOPLE'S VOICE SURVEY CONTINUED

When asked if anything would be changed about the service, most young people replied with 'no', but some respondents added they needed more support with work – indicating bigger systemic challenges/barriers that may impact young people's involvement in County Lines.

<sup>8</sup> Further to this, some respondents chose to add additional comments at the end of the survey to share their positive experiences (see below).

#### SUPPORTING YOUNG PEOPLE TO STAY SAFE

Young people were asked what they thought the most important thing that professionals could do to keep young people safe from County Lines and some of the young people's responses aligned with what they felt was best about the support they had received from R&R. These responses illustrate the need for a relationship-based approach from work and services, as well as the need for resources.

- Stay in contact and give advice.
- I don't know really that's a hard question but maybe just be there and try not to judge as you don't always know why people are going OT.
- Encouraging young people do things and put things in place for them to succeed.

- Communication and being there for them.
- Be given support and options that will lead them down the right path
- Have contact
- There need to be more opportunities for young people to make money.
- Move them from their environment
- Move them from the area they was in, change their routine
- I think professionals can look to support young people to find work experience/ apprenticeships and jobs would help deter YP from going country. I also think more activities should be made for young people to do something constructive.

#### ALTERNATIVE VIEWS

- Nothing, if they make that life choice that's their business
- I don't know nothing really if they want to go then there going probably for a reason or being forced. So I don't know.

#### THE RESPONDENTS WERE ASKED IF THEY FELT SAFER OVERALL

• Of the 17 who answered this question, 11 young people recorded that they felt safer, while 2 stated that they did not and 4 responded that they didn't know.



afeguardi



Contextual Safeguardin

### UNIVERSITY OF BEDFORDSHIRE CASE REVIEW INTERVIEWS

In order to further inform the ways in which the R&R model can facilitate increased safety and feelings of safety, amongst young people and their families, the evaluation team conducted six semi structured case review interviews with R&R Caseworkers; three interviews were with VCS providers and three with LA borough caseworkers.

The interviews focused on one case per worker and explored in depth how the R&R project had worked to support the particular young person. Although small in number, all these cases illustrated the extreme levels of vulnerability and high risk the young people had previously experienced before referral to R&R, and all evidenced the necessity of developing a strong trusted relationship with the young person in order to support them effectively. All of the young people had long and complex historical involvements with other statutory services (e.g. CSC, YOS) prior to referral. In this respect, a number of the young people also had clear indicators of potential exploitation ignored in the earlier LA response to the young person.

#### A NUMBER OF COMMON ISSUES AND CHALLENGES EMERGED AROUND R&R SAFEGUARDING WITHIN THE CASE REVIEWS, INCLUDING:

- the challenge of safeguarding a young person over the age of 18, even when work had commenced with them under that age;
- key problems regarding the suitability and stability of supported accommodation for a number of the young people;
- not fully considering the impact of relocation of a young person and the support needs accompanying that process;
- the lack of wider appropriate support services for the 18-25 group (e.g. mental health and therapeutic interventions);
- the impact of drug debts on the ability of support workers to safeguard the young person;
- the impact of criminalisation on the ability of support workers to safeguard the young person;
- examples of increased risk being caused to young people due to neglect by other professionals or actions against peers (e.g. police enforcement);
- the impact of PTSD responses, due to previous exploitation experiences, on the ability of support workers to safeguard the young person;
- R&R workers not being local to locations to see the young person quickly enough;

- inconsistent direct working with a young person from a range of professionals meaning they received mixed messages about their safeguarding support;
- delayed response to R&R workers' attempts to advocate for young person from statutory services, especially from LA, CSC and police.

#### THE CASE REVIEW INTERVIEWS ALSO IDENTIFIED COMMON KEY STRENGTHS OF THE R&R CASEWORKER MODEL;

- the sharing of expertise and training within the VCS sector, in order to help caseworkers develop a strong trusted relationship with a young person;
- close working and communication between caseworkers and coordinators within the R&R model to continue to advocate and identify risks for young person to the wider project network;
- sometimes the R&R worker remained the only professional still delivering safeguarding with a young person, especially when over 18.



### UNIVERSITY OF BEDFORDSHIRE SUMMARY

48

The analysis of the year three data has confirmed some of the evidence trends that were emerging in year two of the R&R project in line with the four evaluation questions being interrogated.

What are the mechanisms of a 'team around the network' approach, in what ways and how does it work to increase practitioner awareness of County Lines and to facilitate a safeguarding response for young people?

The current findings with regard to the R&R bespoke offer are that:

- The 'team around the network' is now much clearer to all project partners and reaching the frontline practitioners in a more impactful, useful way.
- The role of the data analysts has been refined, clarified and re-directed towards greater relevance for safeguarding practice.
- Communication between all partners is now enhanced and the key importance of the role of Coordinators in this respect has been stressed.
- R&R project identity has improved and VCS partners in particular recognised the 'value' it added for them, especially in their negotiations with other statutory agencies.

Existing service issues continue to influence the effectiveness of the team approach e.g. access to appropriate housing services; mental health and trauma support; legal support for court appearances; service availability for those aged 18+. These are large scale issues which require strategic thinking to improve accessibility and availability of service support.

Q2 In what ways and how do the 'breaking the cycle' activities function to increase practitioner awareness of County Lines and facilitate a safeguarding response for young people?

The current findings indicate that the previous delivery of the 'Breaking the Cycle' training had contributed to a better understanding of the 'team around the network' model.

Q3 Where and how does the R&R model leverage improved service, particularly safeguarding responses, to young people and vulnerable adults (under-25), what are the barriers and enablers to implementing a safeguarding response?

The current evaluation findings have identified some key levers and barriers to service response/safeguarding within the R&R model:

• In year three the project has moved towards much greater clarity of consent issues regarding information sharing

between providers and wider project partners.

- Trusted relationships between caseworkers and young people, as part of the R&R delivery, has proven to be key in developing effective safeguarding support.
- VCS and LA providers have identified when to bring new relevant partners into the safeguarding frame in order to best support young people (e.g. bespoke legal or trauma related services).
- The partnership element (including information sharing) of the project has slowly begun to increase, rather than decrease, trust. For example, communicating and demonstrating that by being part of the wider project providers are better networked to advocate on behalf of the young people and can flag emerging contextual threats to young people that can be disrupted and where safety can be created. Therefore, as safety in such instances has increased through partnership responses, so has trust.



### **UNIVERSITY OF BEDFORDSHIRE SUMMARY**

In what ways does the R&R model facilitate increased safety, and feelings of safety, amongst young people and their families?

The current evaluation findings suggest that there is some evidence of increased safety and feelings of safety by young people and their families: • The Coordinator role within R&R is identified as a


- The Coordinator role within R&R is identified as a prominent and effective aspect of the bespoke offer, although some of the barriers to adolescent safeguarding still remain
- The Youth Voice Survey and data from the individual case review interviews identify some examples of increased safety and feelings of safety.
- The sharing of expertise and training within the VCS sector, in order to help caseworkers develop a strong trusted relationship with a young person.

- Close working and communication between caseworkers and coordinators within the R&R model continue to facilitate advocate and identify risks for young person to the wider project network;
- In some cases, the R&R worker remained the only professional still doing safeguarding with a young person, especially when over 18.
- There is currently limited evidence that the R&R model is consistently able to promote a contextual safeguarding approach.





Safeguarding



# OPERATIONAL UPDATES PRIORITIES AND DEVELOPMENT

The priorities that were set for year 3 have been developed and continue to remain ongoing for the project. In addition, year 4 will see particular focus on a number of key areas.

## YEAR 3 20/21 PRIORITIES

Development of referrals for the 18-25 cohort, and for young women through the Gender Consultancy role
 Liaison with the top counties identified to increase awareness and engagement with the project
 Continuing focus on developing association charts and network analysis
 The collation and sharing of soft intelligence with police

and LAs - building on the success of R&R's regular collation and sharing of COVID-19 trends during lockdown

Supporting the contextual safeguarding model through the project's liaison with boroughs and wider agencies

## YEAR 3 20/21 DEVELOPMENT

The Gender Consultancy role through Abianda saw over 1000 frontline professionals provided with specialist training in responding to the needs of young women and girls, including the provision of individual case consultancy ..... Analytical work comparing R&R referral data against NCLCC general CL data allowed us to identify county areas where engagement could be improved and booster sessions have been delivered to help maintain awareness of the service available ..... In response to year 2 UoB evaluation recommendations, we have tightened the gap between R&R Analysts and Service Providers, with each now having a dedicated go-to Analyst The documentation of emerging CL trends is now happening via a monthly virtual call with an open invite to all caseworkers on the project, so new patterns of behaviour can easily be shared

Rescue recording has transitioned onto a live online document that can be accessed by both St Giles Trust and the R&R team, which also records alternative support outcomes and tracks onward referrals into the project

## **YEAR 4 21/22 FOCUS**

Highlight the impact of Covid-19 on young people's mental health and seek out options to bolster our wellbeing support offer

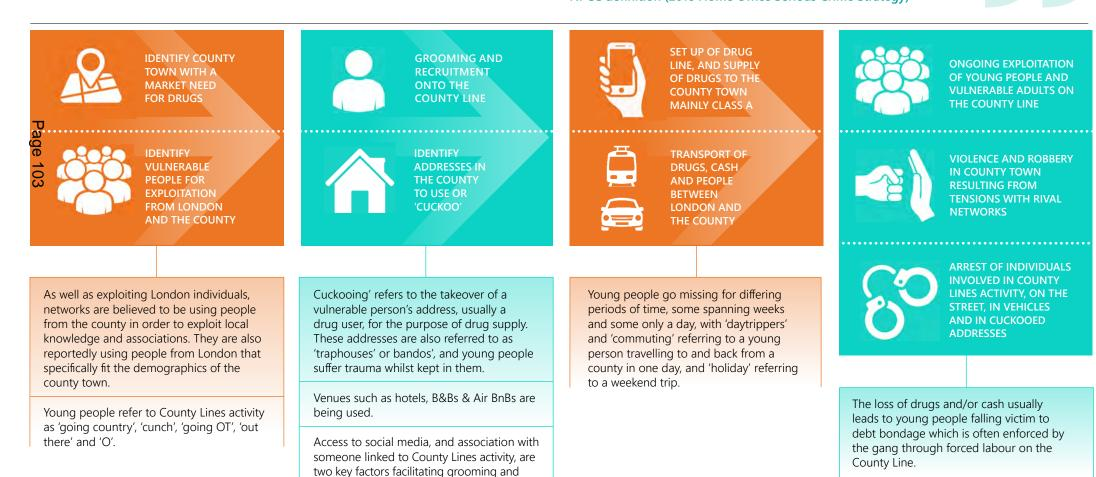
Continue to build relationships in county force areas, using metrics to prioritise areas in need and promoting Rescue service

Work closely with Met Exploitation leads to share learning and best practice concerning the crossover of CCE and CSE Include young people in future design and development of our strategy to tackle County Lines exploitation Work with Home Office funded CLVSS operated by St Giles Trust to signpost cases of localised exploitation

Develop ideas around how a County Lines response may fit into the wider approach to reduce criminal exploitation

# APPENDIX 1 WHAT IS A COUNTY LINE?

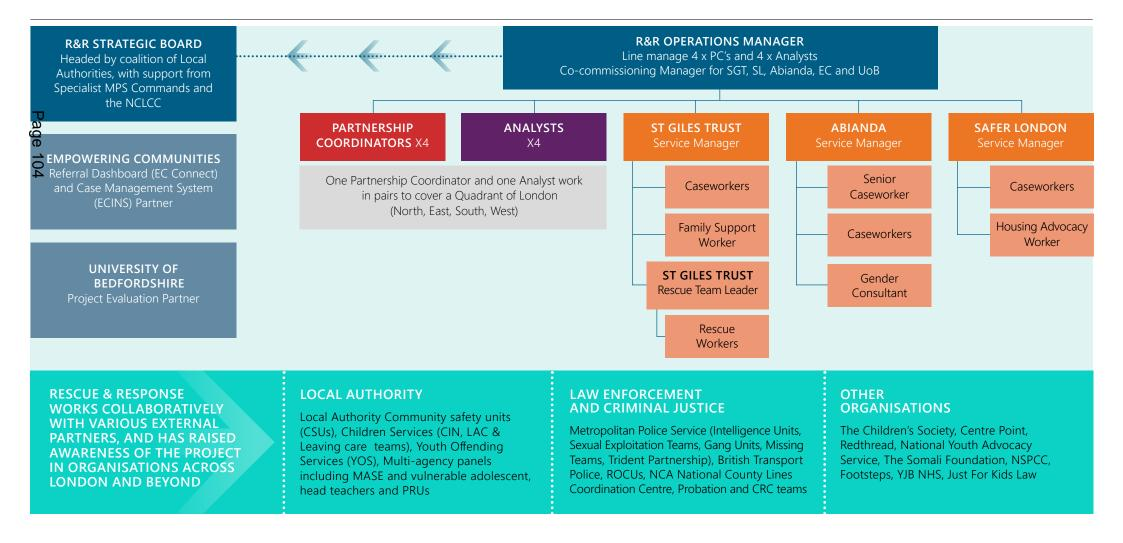
"County Lines is a term used to describe gangs and organised criminal networks involved in exporting illegal drugs into one or more importing areas [within the UK], using dedicated mobile phone lines or other form of "deal line". They are likely to exploit children and vulnerable adults to move [and store] the drugs and money and they will often use coercion, intimidation, violence (including sexual violence) and weapons. NPCC definition (2018 Home Office Serious Crime Strategy)



recruitment onto County Lines.

Due to the risk of violence, young people will carry weapons for their protection.

# APPENDIX 2 RESCUE AND RESPONSE ORGANISATIONAL CHART



# **APPENDIX 3** RESCUE AND RESPONSE REFERRAL PROCESS

#### PARTNERSHIP COORDINATOR

First point of contact for the project. Available to discuss any queries around referrals and training

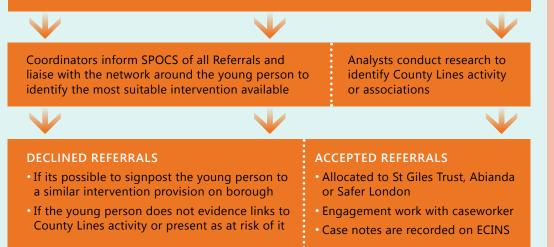
Coordinators identify SPOCs across the partnership and develop knowledge and relationships. Work collaboratively through attendance at multi-agency meetings

Coordinate a streamlined multi-agency safeguarding response for young people involved or at risk of County Lines exploitation

Present training and awareness to a wide range of professionals in relation to County Lines exploitation and the project's service offer

#### REFERRALS

INTERVENTION REFERRAL: provision of one to one support to young people INTELLIGENCE REFERRAL: to inform the project of young people involved in County Lines



#### **ANALYST**

Development of strategic themes, including for the R&R strategic assessment

Submitting returns to the NCA National County Lines Coordination Centre of individuals linked to County Lines

**Quarterly Performance Report** 

Collation of trends and cases of note that are shared with partners

Regular flagging of identified exploitation victims to borough SPOCS, and provision of County Lines products

Association link charts for County Lines networks

Ad hoc intelligence checks for allocated cases

#### **ST GILES TRUST RESCUE TEAM**

Out of hours phone line run by SGT:

- Signposting & advice for professionals
- Requests for Rescues (also by email to the R&R duty desk)

#### **RESCUE SERVICE**

people 'rescued' go on to be allocated to an outreach team member for further intervention work.

#### SAFER LONDON HOUSING ADVOCACY

Safer London have specialist Housing Advocacy Officers who work alongside young people, raising awareness of their housing options and assisting their applications for both social and private accommodation.

#### **ABIANDA GENDER** CONSULTANT

Case Consultations : for professionals about County Lines cases for young

Training sessions: "Young Womxn, Girls, Gangs & County Lines"

# APPENDIX 4 THE CONTEXTUAL SAFEGUARDING FRAMEWORK



Contextual Safeguarding is an approach to safeguarding adolescents from harm outside of the family home and that targets the social conditions of abuse; that is the spaces where young people come to harm and the social rules at play in these spaces (Firmin, 2017). While Police and Community Safety Partnerships are mandated to protect young people in public places, these agencies are principally tasked with crime prevention and reduction – as opposed to safeguarding and abuse prevention.

Whilst amendments to Working Together 2018 (HM Government, 2018) acknowledge extra-familial forms of harm, current policy and practice responses are struggling to articulate and operationalise a safeguarding response to extra-familial forms of harm, including those young people affected by 'County Lines' (ALDCS, 2018). Contextual safeguarding proposes a child welfare response to young people who are subject to harm outside of the home.

Specifically, a Contextual Safeguarding approach is scaffolded by four domains: it targets the social conditions of abuse, includes extra familial contexts in child protection legislative frameworks, utilises partnerships with individuals and organisations responsible for the spaces where young people spend their time and measures contextual outcomes (Firmin, 2017) as shown in figure 1.

### 1. TARGET

Seeks to prevent, identify, assess and intervene with the social conditions of abuse (rather than being solely focused on individual behaviours abstracted from context):

There is an emerging consensus that in order to safeguard adolescents from extra-familial abuse, safeguarding interventions must be targeted at, and distributed across, the social fields in which young people operate (as reflected in the inclusion of the 'contextual safeguarding' in Working Together 2018). The involvement of young people in 'County Lines' activity takes place in a complex social environment,



#### DOMAIN 1. TARGET

Seeks to prevent, identify, assess and intervene with the social conditions of abuse



#### DOMAIN 2. LEGISLATIVE FRAMEWORK

Incorporate extra-familial contexts into child protection frameworks outside of the family home (the traditional site of safeguarding interventions), where young people are exposed to risk in the form of exploitative adults, peers, unsafe spaces and the socioeconomic relationships (that are gendered and racialised) that structure the contexts within which young people operate. As such, interventions that seek to safeguard young people from this form of abuse must have an awareness of, and engage with and intervene in, all of the dynamics that intersect to create harm in the young person's environment. The evaluation team sought to understand how R&R partnership works across the various contexts and social relationships that structure young people's experience of abuse.

A Contextual Safeguarding framework has been applied to the organising and analysis of the evaluation data.

### FIGURE 1: CONTEXTUAL SAFEGUARDING FRAMEWORK (FIRMIN AND LLOYD, 2020)



#### DOMAIN 3. PARTNERSHIPS

Develop partnerships with sectors/individuals whos are responsible for the nature of extra-familial contexts



#### DOMAIN 4. OUTCOMES MEASUREMENT

Monitor outcomes of success in relation to contextual, as well as individual, change

#### APPENDIX 4 THE CONTEXTUAL SAFEGUARDING FRAMEWORK

### 2. LEGISLATIVE, POLICY AND PRACTICE FRAMEWORKS

Incorporates extra-familial contexts into traditional
 child protection and safeguarding frameworks (as
 contextual work has historically been located within
 community safety and crime prevention):

Extra-familial contexts are assessed and intervened in in line with child welfare legislation and practice frameworks. This legislation promotes the best interests of children and dictates that the welfare of children and young people should remain paramount (Legislation.gov.uk, 1989; HM Government, 2018) over other commercial, enforcement or political objectives. Assessment and intervention in these spaces must, therefore, promote the centrality of young people's voices, and their participation in decision making, and must promote children and young people's right to live lives free from violence, abuse and neglect (article 16, CRC) whilst maintaining their right to privacy (article 19, CRC4). These articles alongside Article 8 of the European Convention of Human Rights and GDPR requirements are crucial considerations in any local strategy to safeguard young people. Given the extended reach of child protection systems under a public health or Contextual Safeguarding approach, serious consideration must be given to protection of privacy and civil liberties (Parton, 2019) to ensure that broad populations of young people are not profiled and targeted without consideration for thresholds of harm, consent, GDPR and confidentiality.



Develops partnerships with sectors, services and individuals who are responsible for the nature of extra-familial contexts (rather than only working with services intended to support individuals and families):

A key objective of the R&R project is to coordinate a system for identifying, and implementing a safeguarding response to young people who are exploited via 'County Lines'. The R&R partnership has included analysts, project co-ordinators, three VCS partners and all 32 London boroughs. The UoB evaluation team explored the extent to which this partnership approach can leverage a safeguarding response to young people and the mechanism that facilitate this approach whilst identifying remaining barriers to working across partnerships. Iterative learning was fed into the R&R project via contextual reviews, briefings and the strategic and operational board meetings to inform and enhance the partnership work.



### 4. OUTCOME MEASURES

Uses contextual, as well as individual, outcome measures to monitor impact:

Finally, the evaluation explored the extent to which the R&R model achieved 'contextual' outcomes that supported the overall objectives of the project. The Contextual Safeguarding framework was used to evaluate the efficacy of the 'team around the network' approach, and the leverage this approach has to implement safeguarding strategies in unsafe contexts/peer groups. The evaluation explored the increased understanding of the contexts and social relations that increase young people and families' experience of safety, and the increased capacity of R&R and partners to promote interventions that facilitate safer contexts and relationships.

# APPENDIX 5 UNIVERSITY OF BEDFORDSHIRE: ETHICS AND METHODS

#### **ETHICS**

Ethical approval for the evaluation was granted by the Research Institute Ethics Panel at the Institute of Applied Social Research at the University of Bedfordshire. Additional research ethics and data protection processes were also followed at the three local authority/areas case study sites. In year 1 data were largely collected in person by the evaluator. However, research activities were moved online with the advent of Covid-19.

All participants read and signed an evaluation 'Information and Consent' form outlining the purpose of the evaluation, consent, confidentiality and anonymity and the right to withdraw specific comments and statements.

#### **METHODS**

This was a formative and summative evaluation which traced the progress and development of the Rescue and Response project over a three-year period. It used qualitative, embedded methods of data collection. Quantitative data from the R&R annual Strategic Assessments were drawn on to corroborate emerging findings from the qualitative data collection and analysis. Data was collected from across the R&R project team (the analysts and coordinators); the three VCS partners: Abianda, St Giles Trust, Safer London; and three London Borough case study sites. The three London Boroughs were included in the evaluation to understand the extent to which R&R supported and informed Borough safeguarding practice. The three London Boroughs were selected by the evaluation team in partnership with the R&R Operational and Strategic board and were chosen to ensure that a range of geographical areas and challenges were included.



© Greater London Authority 2021

## **ACKNOWLEDGEMENTS**



## **FURTHER READING**

#### REFERENCES

0

**Firmin, C and Lloyd, J. (2020)** *Contextual Safeguarding. A 2020 update on the operational, strategic and conceptual framework.* University of Bedfordshire: Luton

Imkaan and University of Warwick (2015) Between the Lines:
 Service Responses to Black and Minority Ethnic (BME) Women and
 Girls Experiencing Sexual Violence.

Available from: https://drive.google.com/file/d/0B\_ MKSoEcCvQwM2tBZDJxV1R4LUk/view?resourcekey=0bRa3tiZDIiI3ivjoVwOSAg [Accessed 17 September 2021]

Lammy, D (2017) Lammy review: final report. An independent review into the treatment of, and outcomes for Black, Asian and Minority Ethnic individuals in the criminal justice system.

Available from: https://www.gov.uk/government/publications/lammyreview-final-report [Accessed 17 September 2021]

Mayor of London (2021) Action Plan: Tackling Ethnic Disproportionality in Youth Justice.

Available from: <u>https://www.london.gov.uk/sites/default/files/tackling</u> <u>ethnic disproportionality in youth justice - action plan.pdf</u> [Accessed 17 September 2021]

**The Children's Society (2018)** *Supporting black and minority ethnic children and young people experiencing child sexual exploitation guidance for professionals.* 

Available from: https://www.iicsa.org.uk/key-documents/21458/view/ NAP000038.pdf [Accessed 17 September 2021]

#### AGENCY/REPORT

Rescue and Response Year 1 Strategic Assessment

Rescue and Response Year 2 Strategic Assessment

<u>Rescue and Response</u> Referral Form

<u>St Giles Trust</u>

<u>Abianda</u>

<u>Safer London</u>

National Youth Agency Between the Lines Report 2021


University of Nottingham Rights Lab Covid-19, Vulnerability and the Safeguarding of Criminally Exploited Children 2021

HM Inspectorate of Probation County Lines, Academic Insight 2021

Public Health England County Lines Exploitation Guide 2021

<u>Children's Society – County Lines specific</u> information for professionals

Contextual Safeguarding Research Programme









This page is intentionally left blank

## RESCUE AND RESPONSE COUNTY LINES PROJECT: SUPPORTING YOUNG LONDONERS AFFECTED BY COUNTY LINES EXPLOITATION



# RESCUE AND RESPONSE REFERRAL PROCESS

### PARTNERSHIP COORDINATOR

First point of contact for the project. Available to discuss any queries around referrals and training

Coordinators identify SPOCs across the partnership and develop knowledge and relationships. Work collaboratively through attendance at multi-agency meetings

Coordinate a streamlined multi-agency safeguarding response for young people involved or at risk of County Lines exploitation

Present training and awareness to a wide range of professionals in relation to County Lines exploitation and the project's service offer

### REFERRALS

INTERVENTION REFERRAL: provision of one to one support to young people INTELLIGENCE REFERRAL: to inform the project of young people involved in County Lines

$\mathbf{\vee}$	$\checkmark$	$\checkmark$		
Coordinators inform SPOCS liaise with the network arour identify the most suitable int	Analysts conduct research to identify County Lines activity or associations			
$\mathbf{\vee}$	$\mathbf{\vee}$	$\checkmark$		
DECLINED REFERRALS	A	CCEPTED REFERRALS		
If its possible to signpost the a similar intervention provi		<ul> <li>Allocated to St Giles Trust, Abianda or Safer London</li> </ul>		
If the young person does n		Engagement work with caseworker		
County Lines activity or pre	esent as at risk of it	<ul> <li>Case notes are recorded on ECINS</li> </ul>		

### ANALYST

Development of strategic themes, including for the R&R strategic assessment

Submitting returns to the NCA National County Lines Coordination Centre of individuals linked to County Lines

Quarterly Performance Report

Collation of trends and cases of note that are shared with partners

Regular flagging of identified exploitation victims to borough SPOCS, and provision of County Lines products

Association link charts for County Lines networks

Ad hoc intelligence checks for allocated cases

### ST GILES TRUST RESCUE TEAM

- Out of hours phone line run by SGT:
- Signposting & advice for professionals
- Requests for Rescues (also by email to the R&R duty desk)

#### RESCUE SERVICE

The outreach team travel to counties and bring young people safely back to London. Some young people 'rescued' go on to be allocated to an outreach team member for further intervention work.

### SAFER LONDON HOUSING ADVOCACY

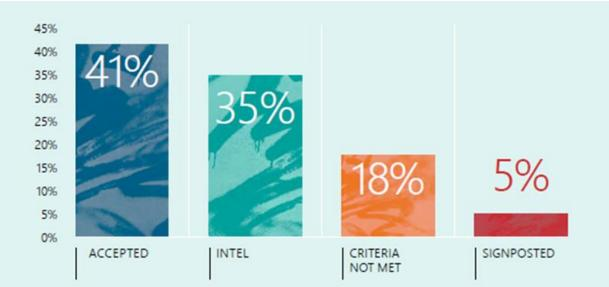
Safer London have specialist Housing Advocacy Officers who work alongside young people, raising awareness of their housing options and assisting their applications for both social and private accommodation.

### ABIANDA GENDER CONSULTANT

Case Consultations for professionals about County Lines cases for young women Training sessions: "Young Womxn, Girls, Gangs & County Lines"

## **RESCUE AND RESPONSE PROJECT:** YEAR 3 IN FOCUS 2020/21





#### DEFINING WHAT WE MEAN BY A 'POSITIVE OUTCOME':

- Increased feelings of safety and reduced feelings of vulnerability (service user led)
- We Improved safety and reduced level of risk of harm (professional viewpoint)
- Increased knowledge & resilience of the risk factors (ability to understand ways to stay safe through safety planning)
- Young person has increased knowledge and awareness of issues regarding CCE, CSE and victimisation in context of County victimisation in context of County Lines

- Increased skills to keep safe in different contexts (service user led)
- Increased ability to positively manage relationships and create healthy attachments
- Increased resilience and ability to influence key life decisions
- Increased connectivity to other services (service user led).

## LONDON MAP SHOWING ALL REFERRALS **INTO R&R BY BOROUGH**



0 TO 4 (4)

BOROUGH

NUMBER	OF	REF	ERR	ALS
1	9/2	0	20	/21

NEWHAM	43	48
LAMBETH	24	42
CROYDON	28	39
BRENT	37	35
EALING	19	30
BARKING AND DAGENHAM	17	29
HARINGEY	18	27
HARROW	25	26
BARNET	22	24
SOUTHWARK	20	24
ENFIELD	19	23
HAVERING	30	23
BROMLEY	13	19
HILLINGDON	17	19
KINGSTON UPON THAMES	15	17
WALTHAM FOREST	24	17
LEWISHAM	14	15
REDBRIDGE	11	15
WANDSWORTH	5	15
ISLINGTON	21	14
GREENWICH	9	13
HACKNEY	14	10
HOUNSLOW	18	9
TOWER HAMLETS	18	8
BEXLEY	10	7
KENSINGTON AND CHELSEA	5	7
RICHMOND UPON THAMES	4	7
SUTTON	9	6
CAMDEN	18	4
MERTON	4	4
WESTMINSTER	6	4
HAMMERSMITH AND FULHAM	6	2
OUT OF LONDON (NOT MAPPED)	10	16



## LONDON MAP SHOWING ALL INDIVIDUALS LINKED TO COUNTY LINES BY BOROUGH

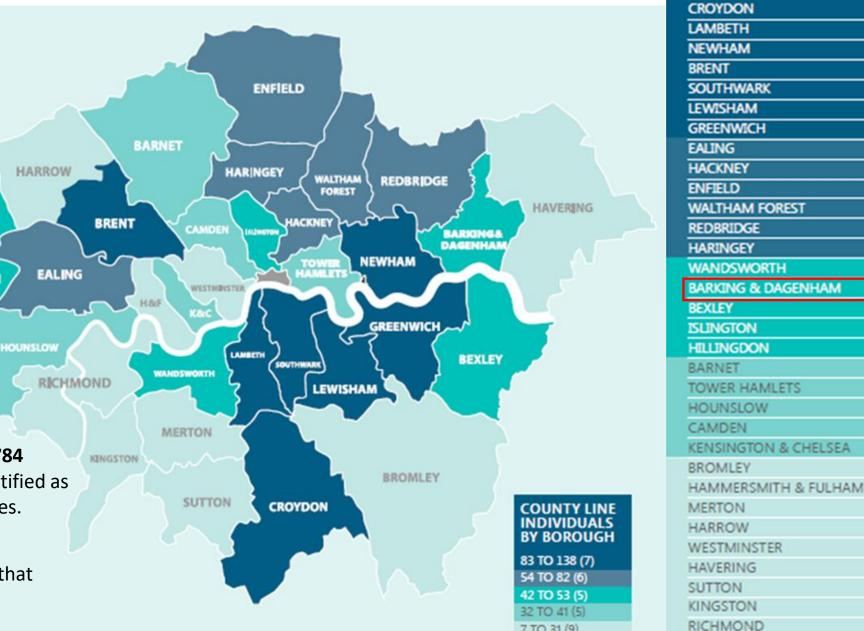


7 TO 31 (9)

BOROUGH



16



During year 3 a total of 1,784 individuals have been identified as having a link to County Lines.

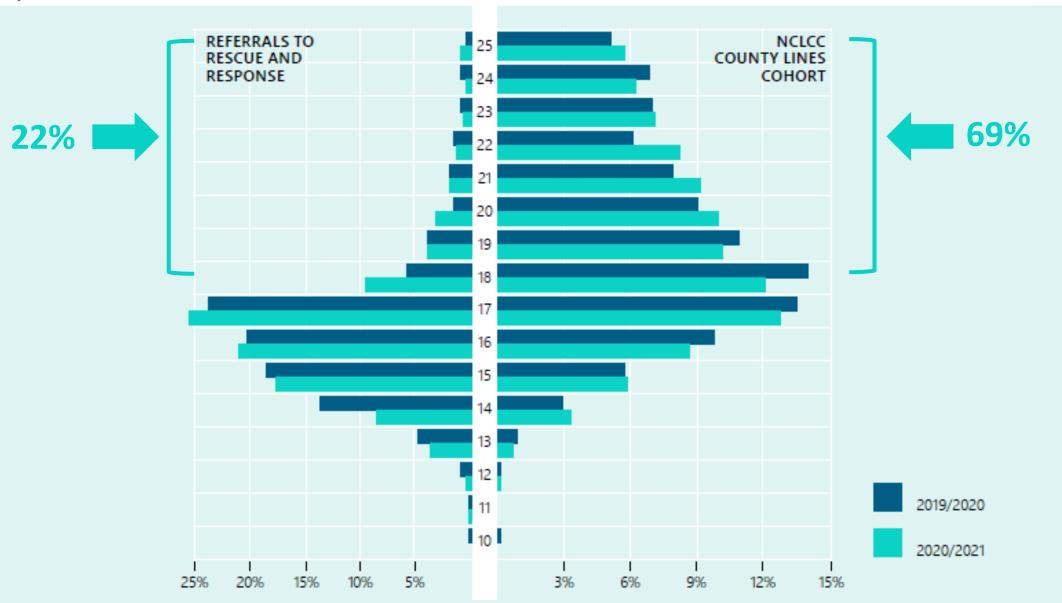
HILLINGDON

These are represented according to the borough that they were **residing in**.

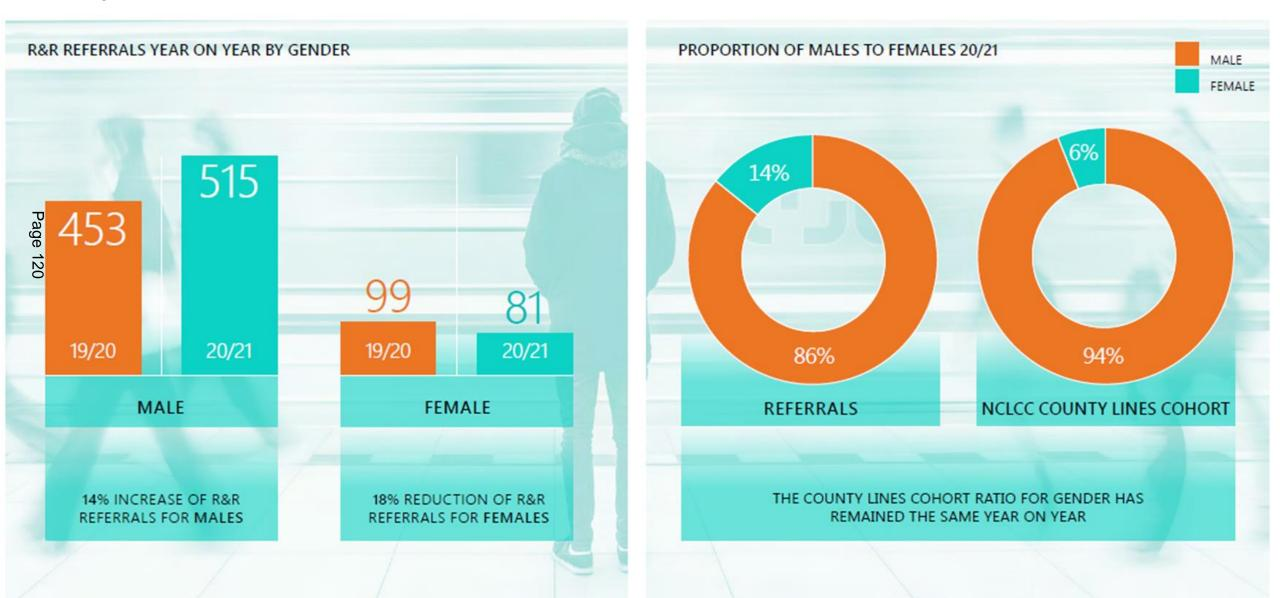
## **UK MAP SHOWING LONDON INDIVIDUALS LINKED TO COUNTY LINES BY COUNTY FORCE AREA** 2020/21

		COUNT LINKS I INDIVI 101 TO 2 45 TO 10 11 TO 44 5 TO 10 1 TO 4 (1	NO. OF DUALS 40 (7) 0 (7) (8) (7)	CHESHIRE DERBYSHIRE UNCOUNSHIRE NORTH WALES DIFFED DIFFED UNCOUNSHIRE WEST AND
TOP 10 COUNTY FORCES	INDIVIDUALS LINKED	20/21 RANKING	19/20 RANKING	THALES HERTS ESSEX
HAMPSHIRE	240	1	1	SOUTH WALES
KENT	162	2	5	
SURREY	145	3	9	WILTSHIRE SURREY KEN
ESSEX	122	4	7	AVON & HAMPSHIRE
SUSSEX	119	5	2	SOMERSET
THAMES VALLEY	109	6	3	DORSET
NORFOLK	102	7	6	DEVON & DORSET
SUFFOLK	100	8	11	
DORSET	83	9	4	
CAMBRIDGESHIRE	79	10	8	

## **DEMOGRAPHICS FOR R&R REFERRALS AND LONDON INDIVIDUALS LINKED TO COUNTY LINES** 2020/2021

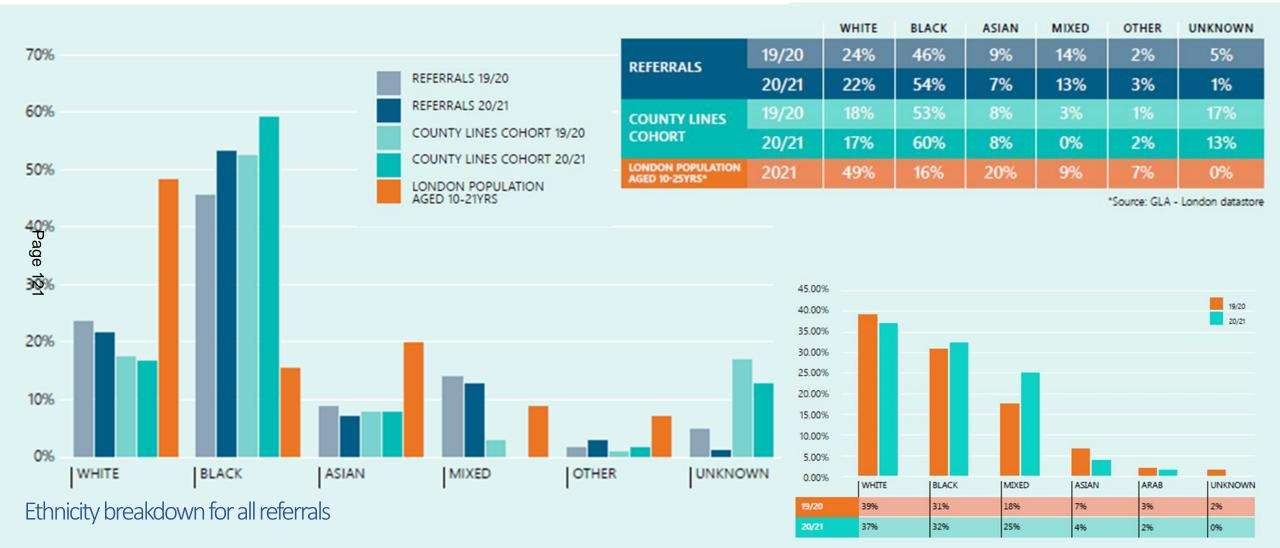


## DEMOGRAPHICS FOR R&R REFERRALS AND LONDON INDIVIDUALS LINKED TO COUNTY LINES 2020/21



# **STRATEGIC FINDINGS**

# DEMOGRAPHICS FOR REFERRALS & INDIVIDUALS LINKED TO COUNTY LINES



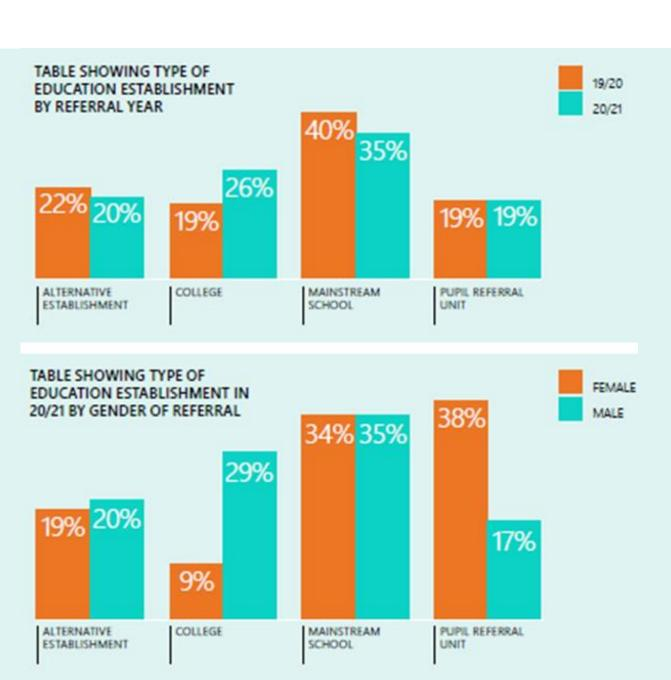
Ethnicity breakdown for female referrals

## DEMOGRAPHICS FOR R&R REFERRALS

41% of young people referred were in education at the time of referral and this has remained the same as year 2 (41%).

Gender comparisons show that of the 213 males attending education, referred, 29% attended college and 35% attended mainstream school.

Of the 35 females attending education, most were attending a PRU, which accounts for a much larger proportion compared with the male cohort.



# **STRATEGIC FINDINGS**

# THE COVID-19 PANDEMIC

### THE IMPACT OF THE LOCKDOWN ENVIRONMENT ON R&R

**REFERRALS OVER THE COVID-19 PERIOD** 

Factor 1: Adapting to a new way of working with the young people. All activities for young people were coordinated while working remotely. Challenging to engage a young person vigtually.

 $F_{actor 2:}$  Local lockdowns impacted the way rescues were  $c\vec{b}$ nducted and safety measures had to be considered to make the vehicles suitable for continued use.

#### 2019/20 2020/21 100 80 60 40 20 0 MAY JUN AUG SEP OCT NOV DEC JAN FEB MAR APR

### THE IMPACT OF COVID-19 ON MENTAL HEALTH

### Isolation

Young people reportedly struggled with the isolation that the pandemic had created.

### Increase in substance misuse

The demand for drugs during the lockdown period was reportedly very high.

### Safe spaces closed

Having nowhere to go caused young people to be more stressed and affected their behaviour.

### Opportunities decreasing

Lack of job opportunities may have led to increased mental health issues and anxiety.

### Undiagnosed MH

Services across the board were disrupted, which in turn may have had an impact on the earlier intervention of mental health diagnosis.

### PROJECT OUTCOMES FOR INITIAL 3-YEAR PROJECT

### MINIMUM OF 600 YP CASE WORKED

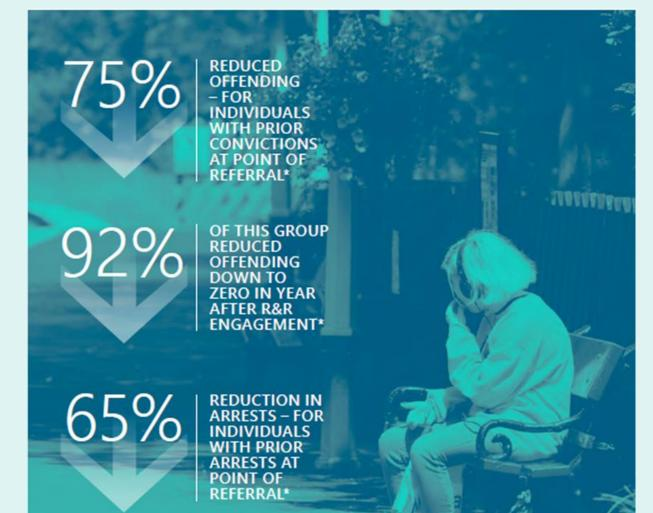


### INCREASE IN NUMBER OF YP IDENTIFIED AS BEING EXPLOITED

**RESCUE AND RESPONSE REFERRALS** 



### REDUCTION IN RECORDED CRIMINAL BEHAVIOUR



## PROJECT OUTCOMES FOR INITIAL 3-YEAR PROJECT

### DECREASE MISSING EPISODES FOR ENGAGING COHORT

# RESULTS FROM DIP SAMPLE OF 50 YOUNG PEOPLE WHO HAD SUCCESSFULLY ENGAGED WITH R&R AND COMPLETED THE INTERVENTION

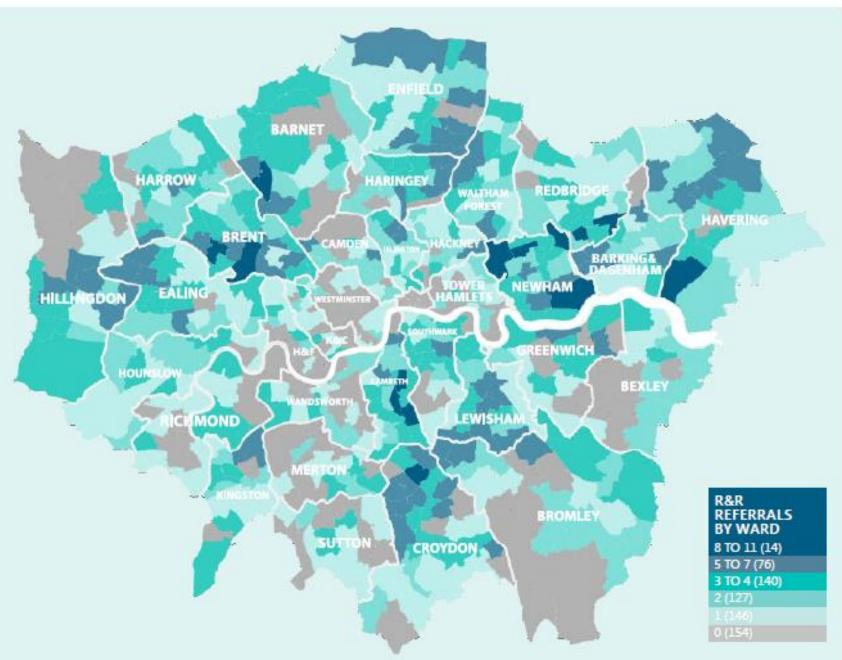


# 3 YEAR OVERVIEW

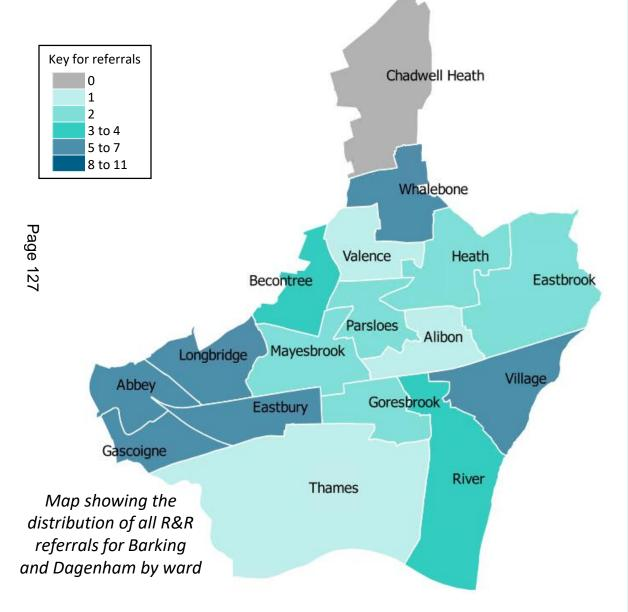
This map shows the distribution of all referrals to Rescue and Response across 3 years by ward, based on the residential address of the young person.

This map shows how R&R referrals are wery often condensed into small pockets within London boroughs, demonstrating that the issue of County Lines exploitation is rarely a borough-wide issue.

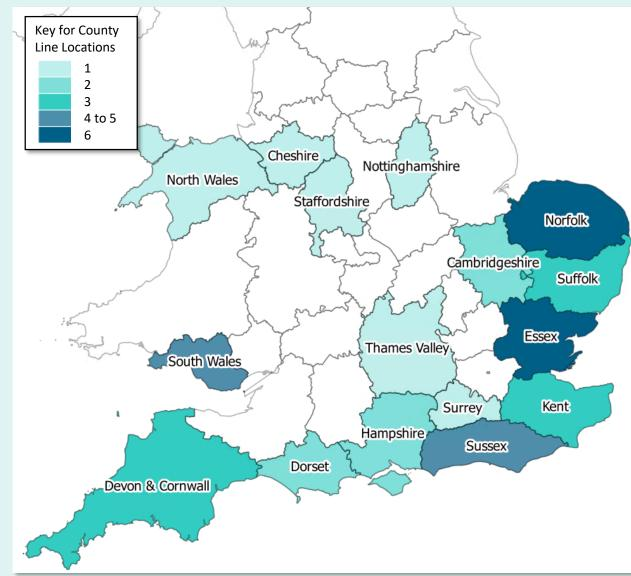
Analysis of this kind can help promote a more contextual response to safeguarding, by targeting limited resources into the areas with the greatest need.



# **RESCUE AND RESPONSE PROJECT:** 3 YEAR OVERVIEW – BOROUGH FOCUS



## Barking and Dagenham County Lines Locations One year breakdown



# **Any Questions?**

Operations Manager William Willson Partnership Coordinators Juliana Trompowsky (North West), Theresa Swann (South), Edil Abdi (East & Central West) Analysts Farah Dadabhoy (North) & Ravinder Kalsi (South) Contact the team on 0208 937 5765 or Enguiries@rescue-response.com



### **COMMUNITY SAFETY PARTNERSHIP**

# REPORT

Subject: National Referral Mechanism (NRM) Update

Date: Wednesday 29th June 2022

Author: Angie Fuller

Contact: Angie.Fuller@lbbd.gov.uk

Security: Unprotected

### 1. Brief Update

### 2. Recommendation(s)

It is recommended that the Community Safety Partnership Board:

### 3.Main Update

### **Report not received.**

#### 4. Appendices:

Appendix 1: National Referral Mechanism (NRM) Update presentation

This page is intentionally left blank

Barking & Dagenham

# NRM Pilot Site update

June 2022

# The pilot process

Barking & Dagenham are one of 10 pilot sites across the UK, as part of a Home Office funded project to see if NRM decision making is quicker when made within the Local Authority (each pilot site has it's own approach to information gathering for pilot panels).

\*SCA = Single Competent Authority

Process outside the pilot	Home Office receives NRM referral and gathers further information	SCA make Reasonable Grounds decision within 5 days	SCA make Conclusive Grounds decision within 45 days	SCA send decision letter to first responder
NRM pilot panel process	Local Authority receives NRM referral from Home Office (NRM Coordinator collects evidence)	Pilot panel have <b>45</b> days to make Positive Reasonable Grounds Decision	Pilot panel have <b>45 days</b> to make <b>Conclusive</b> <b>Grounds decision</b>	SCA check the decision and send decision letter the same week

## **Pre-pilot experiences and challenges**

### **Difficulty with evidence** gathering process

# The Home Office would initiate contact with the First Responder

by email for further information. First responder could be from a range of professionals. Evidence gathering was delayed by change of staff and failure to respond to HO emails resulting in decisions not being able to be progressed. I A not aware of NRM referrals from first responders in different agencies – No single oversight in LA of NRM process

### **Delays in decision making**

Pre- pilot children could wait for more than a year for the Conclusive grounds decision to be made.

On other occasions decisions may have been made but the child and LA were not aware of this due to the lack of single oversight.

### **Delays with court hearings**

Pre-pilot children experiencing frequent adjournment of Court hearings while the NRM outcome was awaited – sometimes resulting in unnecessarily lengthy remands

LA not always able to respond to Court request for NRM outcome decisions due to lack of single oversight.

> Barking & Dagenham

## Improvements in processes and timescales

# Improved evidence gathering process

Over **70%** of the pilot NRM referrals have been made by social workers. This has enabled us to efficiently gather supporting evidence for panels.

Panel is multi-agency and supports evidence gathering from across partnerships even where the LA are not the first responder

# Improved decision making timescales

Decision making timescales are **under a month** compared to several months outside the pilot.

More than **80%** of Conclusive Grounds decisions are made at the first panel meeting (within 1 month of receiving an NRM referral).

# Fewer delays with court hearings

With pre- pilot referrals awaiting Conclusive Grounds decisions for several months, court hearings become delayed.

The pilot provides flexibility for LBBD to put on additional panels at the request of the court, to meet the timescales for a hearing.

> Barking & Dagenham

## **Single Oversight**

Local Authority Now able to have single oversight of all children with positive NRM decisions regardless of first responder

NRM Coordinator in post funded by the Home Office grant for the pilot who is able to track and monitor all NRM referrals, evidence gathering, panel decision making and outcomes



# Strengthening of existing safeguarding response

Letter sent to lead professional following a Conclusive Grounds to ensure a relevant strategy meeting has taken place and an 87a form is completed.

LBBD children with positive CG decisions are scrutinised at a panel of senior leaders and managers.

Independent Child Trafficking Guardians (ICTG) are present at every panel meeting and provide valuable insight. Notification of NRM referrals being made by other agencies, particularly those made by police.

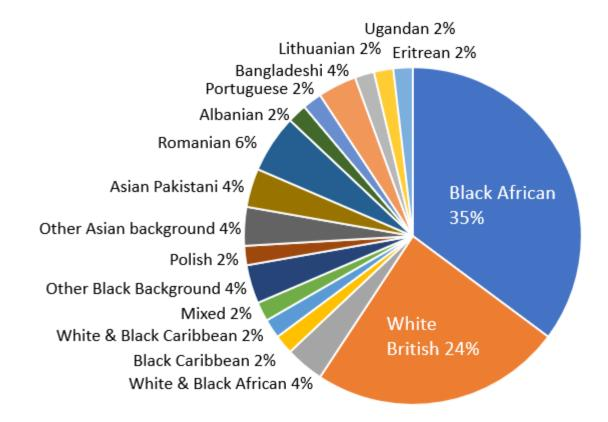
Improvements made to partnership working- and all children receive a social care response as a result exploitation strategic group oversight

> Involvement of lead professionals in the NRM process.

Internal staff training has raised awareness of the NRM and referral quality, with access to user- friendly resources.

> Barking & Dagenham

# Ethnicity of children with NRM referrals within the pilot (42 referrals received in total as of 30/04/22)



- White British and Black African are the two groups that have had the most referrals submitted to the NRM.
- 3 UASC referrals received in total (2 Albania,1 Sudan).



# Summary of findings since July 2021 – April 22

42 NRM referrals with Child Exploitation concerns have been discussed at multi agency panels to date.

**31** of these referrals (74%) received positive Conclusive Grounds decisions.

84% of Positive Conclusive grounds decisions made at first Panel.

For **34%** of the children, an NRM referral was made following their first offence.

**28%** had a sibling who was known to be involved with criminality.

79% of referrals are forCriminal exploitation,with 17% of thesechildren present on theGangs Matrix

**55%** of children had made a disclosure about their exploitation. 7% of the children had known learning difficulties.

Barking & Dagenham

Document is Restricted

This page is intentionally left blank

By virtue of paragraph(s) 1, 5 of Part 1 of Schedule 12A of the Local Government Act 1972.

By virtue of paragraph(s) 1, 5 of Part 1 of Schedule 12A of the Local Government Act 1972.

By virtue of paragraph(s) 1, 5 of Part 1 of Schedule 12A of the Local Government Act 1972.

By virtue of paragraph(s) 1, 5 of Part 1 of Schedule 12A of the Local Government Act 1972.

# Community Safety Partnership Board Forward Plan

Date of Meeting	Report Title	Presenter	Time	Item No
		Chair -	E uiter	U.s
	Minutes and Actions from previous meeting	Chair	5 mins	Item 1
	Street Space - Station Activation Findings	Tegan Mills and Sophie Hardcastle	15 mins	Item 2
	Early Help Review	Heather Storey & Justine Henderson	15 mins	Item 3
	Community Payback	Chris Lyons	10 mins	Item 4
	RESTRICTED: LCPF and VRU Funding	Chris Lyons	10 mins	Item 5
	Forward Plan	Chair	5 mins	Item 6
	АОВ	Chair	5 mins	Item 7
	- Performance Report	Subgroup Leads		
(Board Cancelled)	Subgroup Updates			
	<ul> <li>Contextual Safeguarding &amp; Exploitation and YOS Board</li> </ul>			
	- Hate Crime, Intolerance and Extremism			
	- IVOLT			
	- Managing Offenders			
	- Violence against Women and Girls			
	- Safer Neighbourhood Board Update			
	- Safeguarding Boards (LSCB/SAB Updates)			
	Introductions and Apologies	Chair	2 mins	Item 1
	Declaration of Interest	Chair	2 mins	Item 2
	Minutes and Actions from previous meeting	Chair	5 mins	Item 3
	Policing and Crime Plan 2021-2025	James Bottomley to cover for Kit Weller	15 mins	Item 4
		(MOPAC)		
	Street Space - Station Activation Findings	Tegan Mills, Sophie Hardcastle and Phillipa	15 mins	Item 5
		Banister		
	Rescue and Response Assessment	Edil Abdi	10 mins	Item 6
	National Referral Mechanism (NRM) Update	Angie Fuller	10 mins	Item 7
	Comfort break			
	Domestic Violence Update	Angela D'Urso	30 mins	Item 8
	Domestic Violence Update Crime and Disorder Strategic Assessment Timeline and Plan	Angela D'Urso Daniel James	30 mins 10 mins	Item 8 Item 9
	-	-		
	Crime and Disorder Strategic Assessment Timeline and Plan	Daniel James	10 mins	Item 9
	Crime and Disorder Strategic Assessment Timeline and Plan Youth Safety Summit Findings	Daniel James Erik Stein	10 mins 10 mins	Item 9 Item 9
	Crime and Disorder Strategic Assessment Timeline and Plan Youth Safety Summit Findings Partnership delivery to VRU Serious Violence Plan - 6 monthly	Daniel James Erik Stein	10 mins 10 mins	Item 9 Item 9
Wednesday 29 June	Crime and Disorder Strategic Assessment Timeline and Plan Youth Safety Summit Findings Partnership delivery to VRU Serious Violence Plan - 6 monthly updates and below updates:	Daniel James Erik Stein	10 mins 10 mins	Item 9 Item 9

# Item Status

Information item shared virtually
Information item shared virtually

Verbal

Item received

## MAIN AGENDA ITEM- Item received

Item received Item received Item received Verbal

AGENDA ITEM 12

AOB	Chair	5 mins	ltem 13
- Performance Report- awaiting MOPAC doc from ifthahar	Subgroup Leads		
Subgroup Updates			
- Contextual Safeguarding & Exploitation and YOS Board			
- Hate Crime, Intolerance and Extremism			
IVOLT -			
Managing Offenders			
- Safer Neighbourhood Board Update			
- Safeguarding Boards (LSCB/SAB Updates)			

April Bald/Angie Fuller Andy Opie/ Mel Gilmour (maternity leave)/ David Lingard Steve Calder Steve Thompson Joanne Kitching/Jemma Breslin (cc Justine Henderson)

	Introductions and Apologies	Chair	2 mins	ltem 1
	Declaration of Interest	Chair	2 mins	Item 2
	Minutes and Actions from previous meeting	Chair	5 mins	Item 3
	CCTV Review	David Lingard	10 mins	Item 4
	MPS Drugs Stratergy	Paul Waller	15 mins	Item 5
	Crime and Disorder Strategic Assessment	Daniel James	60 mins	Item 6
	Comfort Break	Duniel Junes	00 111113	
	Schools' response to "Everyone invited website " re sexual harm in	April Bald	10 mins	Item 7
	schools settings		10 111113	
	Victim Support Update	Tarina Evans	15 mins	Item 8
	Partnership delivery to VRU Serious Violence Plan	All Partners	15 mins	Item 9
	Drugs Market Profile	Amolak Tatter	13 11113	
Wednesday 28	Update on VAWG and DA	Angela D'urslo	15 mins	ltem 10
September 2022	Plan for Community Safety Partnership Plan refresh	Chris Lyons	15 mins	Item 11
September 2022	RESTRICTED: Prevent Update	Simon Cornwall	10 mins	Item 12
	Forward Plan	Chair	5 mins	Item 13
	AOB	Chair	5 mins	Item 14
		Subgroup Leads	5 111115	
	- Performance Report	Subgroup Leaus		
	Subgroup Updates			
	- Contextual Safeguarding & Exploitation and YOS Board			
	- Hate Crime, Intolerance and Extremism			
	- IVOLT			
	- Managing Offenders			
	- Violence against Women and Girls			
	- Safer Neighbourhood Board Update			
	- Safeguarding Boards (LSCB/SAB Updates)			
	- Safeguarding Boards (LSCB/SAB Updates)			
_	- Safeguarding Boards (LSCB/SAB Updates) Introductions and Apologies	Chair	2 mins	Item 1
	- Safeguarding Boards (LSCB/SAB Updates) Introductions and Apologies Declaration of Interest	Chair	2 mins	Item 2
	<ul> <li>Safeguarding Boards (LSCB/SAB Updates)</li> <li>Introductions and Apologies</li> <li>Declaration of Interest</li> <li>Minutes and Actions from previous meeting</li> </ul>	Chair Chair	2 mins 5 mins	Item 2 Item 3
	- Safeguarding Boards (LSCB/SAB Updates) Introductions and Apologies Declaration of Interest	Chair Chair Chris Lyons/ Community Safety Co-	2 mins	Item 2
	- Safeguarding Boards (LSCB/SAB Updates) Introductions and Apologies Declaration of Interest Minutes and Actions from previous meeting Safe Haven/ Women Safety Update	Chair Chair Chris Lyons/ Community Safety Co- ordinator	2 mins 5 mins 15 mins	Item 2 Item 3 Item 6
	<ul> <li>Safeguarding Boards (LSCB/SAB Updates)</li> <li>Introductions and Apologies</li> <li>Declaration of Interest</li> <li>Minutes and Actions from previous meeting</li> <li>Safe Haven/ Women Safety Update</li> <li>VRU Violence Reduction Unit Action Plan end of year updates and</li> </ul>	Chair Chair Chris Lyons/ Community Safety Co-	2 mins 5 mins	Item 2 Item 3
	<ul> <li>Safeguarding Boards (LSCB/SAB Updates)</li> <li>Introductions and Apologies</li> <li>Declaration of Interest</li> <li>Minutes and Actions from previous meeting</li> <li>Safe Haven/ Women Safety Update</li> <li>VRU Violence Reduction Unit Action Plan end of year updates and new plan sign off</li> </ul>	Chair Chair Chris Lyons/ Community Safety Co- ordinator Chris Lyons	2 mins 5 mins 15 mins 15 mins	Item 2 Item 3 Item 6 Item 7
	<ul> <li>Safeguarding Boards (LSCB/SAB Updates)</li> <li>Introductions and Apologies</li> <li>Declaration of Interest</li> <li>Minutes and Actions from previous meeting</li> <li>Safe Haven/ Women Safety Update</li> <li>VRU Violence Reduction Unit Action Plan end of year updates and new plan sign off</li> <li>Community Safety Partnership Plan refresh</li> </ul>	ChairChairChris Lyons/ Community Safety Co- ordinatorChris LyonsChris LyonsChris Lyons	2 mins 5 mins 15 mins 15 mins 30 mins	Item 2 Item 3 Item 6 Item 7 Item 8
Madaaday 07	<ul> <li>Safeguarding Boards (LSCB/SAB Updates)</li> <li>Introductions and Apologies</li> <li>Declaration of Interest</li> <li>Minutes and Actions from previous meeting</li> <li>Safe Haven/ Women Safety Update</li> <li>VRU Violence Reduction Unit Action Plan end of year updates and new plan sign off</li> <li>Community Safety Partnership Plan refresh</li> <li>RESTRICTED: Prevent Update</li> </ul>	Chair         Chair         Chris Lyons/ Community Safety Co- ordinator         Chris Lyons         Chris Lyons         Simon Cornwall	2 mins 5 mins 15 mins 15 mins 30 mins 10 mins	Item 2         Item 3         Item 6         Item 7         Item 8         Item 9
Wednesday 07	<ul> <li>Safeguarding Boards (LSCB/SAB Updates)</li> <li>Introductions and Apologies</li> <li>Declaration of Interest</li> <li>Minutes and Actions from previous meeting</li> <li>Safe Haven/ Women Safety Update</li> <li>VRU Violence Reduction Unit Action Plan end of year updates and new plan sign off</li> <li>Community Safety Partnership Plan refresh</li> <li>RESTRICTED: Prevent Update</li> <li>Forward Plan</li> </ul>	Chair         Chais         Chris Lyons/ Community Safety Co- ordinator         Chris Lyons         Chris Lyons         Simon Cornwall         Chair	2 mins 5 mins 15 mins 15 mins 15 mins 30 mins 10 mins 5 mins	Item 2Item 3Item 6Item 7Item 8Item 9Item 10
Wednesday 07 December 2022	<ul> <li>Safeguarding Boards (LSCB/SAB Updates)</li> <li>Introductions and Apologies</li> <li>Declaration of Interest</li> <li>Minutes and Actions from previous meeting</li> <li>Safe Haven/ Women Safety Update</li> <li>VRU Violence Reduction Unit Action Plan end of year updates and new plan sign off</li> <li>Community Safety Partnership Plan refresh</li> <li>RESTRICTED: Prevent Update</li> <li>Forward Plan</li> <li>AOB</li> </ul>	ChairChairChris Lyons/ Community Safety Co- ordinatorChris LyonsChris LyonsSimon CornwallChairChair	2 mins 5 mins 15 mins 15 mins 30 mins 10 mins	Item 2         Item 3         Item 6         Item 7         Item 8         Item 9
•	<ul> <li>Safeguarding Boards (LSCB/SAB Updates)</li> <li>Introductions and Apologies</li> <li>Declaration of Interest</li> <li>Minutes and Actions from previous meeting</li> <li>Safe Haven/ Women Safety Update</li> <li>VRU Violence Reduction Unit Action Plan end of year updates and new plan sign off</li> <li>Community Safety Partnership Plan refresh</li> <li>RESTRICTED: Prevent Update</li> <li>Forward Plan</li> <li>AOB</li> <li>Performance Report</li> </ul>	Chair         Chais         Chris Lyons/ Community Safety Co- ordinator         Chris Lyons         Chris Lyons         Simon Cornwall         Chair	2 mins 5 mins 15 mins 15 mins 15 mins 30 mins 10 mins 5 mins	Item 2Item 3Item 6Item 7Item 8Item 9Item 10
•	<ul> <li>Safeguarding Boards (LSCB/SAB Updates)</li> <li>Introductions and Apologies</li> <li>Declaration of Interest</li> <li>Minutes and Actions from previous meeting</li> <li>Safe Haven/ Women Safety Update</li> <li>VRU Violence Reduction Unit Action Plan end of year updates and new plan sign off</li> <li>Community Safety Partnership Plan refresh</li> <li>RESTRICTED: Prevent Update</li> <li>Forward Plan</li> <li>AOB</li> <li>Performance Report</li> <li>Subgroup Updates</li> </ul>	ChairChairChris Lyons/ Community Safety Co- ordinatorChris LyonsChris LyonsSimon CornwallChairChair	2 mins 5 mins 15 mins 15 mins 15 mins 30 mins 10 mins 5 mins	Item 2Item 3Item 6Item 7Item 8Item 9Item 10
•	<ul> <li>Safeguarding Boards (LSCB/SAB Updates)</li> <li>Introductions and Apologies</li> <li>Declaration of Interest</li> <li>Minutes and Actions from previous meeting</li> <li>Safe Haven/ Women Safety Update</li> <li>VRU Violence Reduction Unit Action Plan end of year updates and new plan sign off</li> <li>Community Safety Partnership Plan refresh</li> <li>RESTRICTED: Prevent Update</li> <li>Forward Plan</li> <li>AOB</li> <li>Performance Report</li> <li>Subgroup Updates</li> <li>Contextual Safeguarding &amp; Exploitation and YOS Board</li> </ul>	ChairChairChris Lyons/ Community Safety Co- ordinatorChris LyonsChris LyonsSimon CornwallChairChair	2 mins 5 mins 15 mins 15 mins 15 mins 30 mins 10 mins 5 mins	Item 2Item 3Item 6Item 7Item 8Item 9Item 10
•	<ul> <li>Safeguarding Boards (LSCB/SAB Updates)</li> <li>Introductions and Apologies</li> <li>Declaration of Interest</li> <li>Minutes and Actions from previous meeting</li> <li>Safe Haven/ Women Safety Update</li> <li>VRU Violence Reduction Unit Action Plan end of year updates and new plan sign off</li> <li>Community Safety Partnership Plan refresh</li> <li>RESTRICTED: Prevent Update</li> <li>Forward Plan</li> <li>AOB</li> <li>Performance Report</li> <li>Subgroup Updates</li> <li>Contextual Safeguarding &amp; Exploitation and YOS Board</li> <li>Hate Crime, Intolerance and Extremism</li> </ul>	ChairChairChris Lyons/ Community Safety Co- ordinatorChris LyonsChris LyonsSimon CornwallChairChair	2 mins 5 mins 15 mins 15 mins 15 mins 30 mins 10 mins 5 mins	Item 2Item 3Item 6Item 7Item 8Item 9Item 10
•	<ul> <li>Safeguarding Boards (LSCB/SAB Updates)</li> <li>Introductions and Apologies</li> <li>Declaration of Interest</li> <li>Minutes and Actions from previous meeting</li> <li>Safe Haven/ Women Safety Update</li> <li>VRU Violence Reduction Unit Action Plan end of year updates and new plan sign off</li> <li>Community Safety Partnership Plan refresh</li> <li>RESTRICTED: Prevent Update</li> <li>Forward Plan</li> <li>AOB</li> <li>Performance Report</li> <li>Subgroup Updates</li> <li>Contextual Safeguarding &amp; Exploitation and YOS Board</li> <li>Hate Crime, Intolerance and Extremism</li> <li>IVOLT</li> </ul>	ChairChairChris Lyons/ Community Safety Co- ordinatorChris LyonsChris LyonsSimon CornwallChairChair	2 mins 5 mins 15 mins 15 mins 15 mins 30 mins 10 mins 5 mins	Item 2Item 3Item 6Item 7Item 8Item 9Item 10
•	<ul> <li>Safeguarding Boards (LSCB/SAB Updates)</li> <li>Introductions and Apologies <ul> <li>Declaration of Interest</li> <li>Minutes and Actions from previous meeting</li> <li>Safe Haven/ Women Safety Update</li> </ul> </li> <li>VRU Violence Reduction Unit Action Plan end of year updates and new plan sign off</li> <li>Community Safety Partnership Plan refresh</li> <li>RESTRICTED: Prevent Update</li> <li>Forward Plan</li> <li>AOB</li> <li>Performance Report</li> <li>Subgroup Updates</li> <li>Contextual Safeguarding &amp; Exploitation and YOS Board</li> <li>Hate Crime, Intolerance and Extremism</li> <li>IVOLT</li> <li>Managing Offenders</li> </ul>	ChairChairChris Lyons/ Community Safety Co- ordinatorChris LyonsChris LyonsSimon CornwallChairChair	2 mins 5 mins 15 mins 15 mins 15 mins 30 mins 10 mins 5 mins	Item 2Item 3Item 6Item 7Item 8Item 9Item 10
•	<ul> <li>Safeguarding Boards (LSCB/SAB Updates)</li> <li>Introductions and Apologies</li> <li>Declaration of Interest</li> <li>Minutes and Actions from previous meeting</li> <li>Safe Haven/ Women Safety Update</li> <li>VRU Violence Reduction Unit Action Plan end of year updates and new plan sign off</li> <li>Community Safety Partnership Plan refresh</li> <li>RESTRICTED: Prevent Update</li> <li>Forward Plan</li> <li>AOB</li> <li>Performance Report</li> <li>Subgroup Updates</li> <li>Contextual Safeguarding &amp; Exploitation and YOS Board</li> <li>Hate Crime, Intolerance and Extremism</li> <li>IVOLT</li> <li>Managing Offenders</li> <li>Violence against Women and Girls</li> </ul>	ChairChairChris Lyons/ Community Safety Co- ordinatorChris LyonsChris LyonsSimon CornwallChairChair	2 mins 5 mins 15 mins 15 mins 15 mins 30 mins 10 mins 5 mins	Item 2Item 3Item 6Item 7Item 8Item 9Item 10
•	<ul> <li>Safeguarding Boards (LSCB/SAB Updates)</li> <li>Introductions and Apologies</li> <li>Declaration of Interest</li> <li>Minutes and Actions from previous meeting</li> <li>Safe Haven/ Women Safety Update</li> <li>VRU Violence Reduction Unit Action Plan end of year updates and new plan sign off</li> <li>Community Safety Partnership Plan refresh</li> <li>RESTRICTED: Prevent Update</li> <li>Forward Plan</li> <li>AOB</li> <li>Performance Report</li> <li>Subgroup Updates</li> <li>Contextual Safeguarding &amp; Exploitation and YOS Board</li> <li>Hate Crime, Intolerance and Extremism</li> <li>IVOLT</li> <li>Managing Offenders</li> <li>Violence against Women and Girls</li> <li>Safer Neighbourhood Board Update</li> </ul>	ChairChairChris Lyons/ Community Safety Co- ordinatorChris LyonsChris LyonsSimon CornwallChairChair	2 mins 5 mins 15 mins 15 mins 15 mins 30 mins 10 mins 5 mins	Item 2Item 3Item 6Item 7Item 8Item 9Item 10
•	<ul> <li>Safeguarding Boards (LSCB/SAB Updates)</li> <li>Introductions and Apologies</li> <li>Declaration of Interest</li> <li>Minutes and Actions from previous meeting</li> <li>Safe Haven/ Women Safety Update</li> <li>VRU Violence Reduction Unit Action Plan end of year updates and new plan sign off</li> <li>Community Safety Partnership Plan refresh</li> <li>RESTRICTED: Prevent Update</li> <li>Forward Plan</li> <li>AOB</li> <li>Performance Report</li> <li>Subgroup Updates</li> <li>Contextual Safeguarding &amp; Exploitation and YOS Board</li> <li>Hate Crime, Intolerance and Extremism</li> <li>IVOLT</li> <li>Managing Offenders</li> <li>Violence against Women and Girls</li> </ul>	ChairChairChris Lyons/ Community Safety Co- ordinatorChris LyonsChris LyonsSimon CornwallChairChair	2 mins 5 mins 15 mins 15 mins 15 mins 30 mins 10 mins 5 mins	Item 2Item 3Item 6Item 7Item 8Item 9Item 10
•	<ul> <li>Safeguarding Boards (LSCB/SAB Updates)</li> <li>Introductions and Apologies <ul> <li>Declaration of Interest</li> <li>Minutes and Actions from previous meeting</li> <li>Safe Haven/ Women Safety Update</li> </ul> </li> <li>VRU Violence Reduction Unit Action Plan end of year updates and new plan sign off</li> <li>Community Safety Partnership Plan refresh</li> <li>RESTRICTED: Prevent Update</li> <li>Forward Plan</li> <li>AOB</li> <li>Performance Report</li> <li>Subgroup Updates</li> <li>Contextual Safeguarding &amp; Exploitation and YOS Board</li> <li>Hate Crime, Intolerance and Extremism</li> <li>IVOLT</li> <li>Managing Offenders</li> <li>Violence against Women and Girls</li> <li>Safer Neighbourhood Board Updates</li> </ul>	ChairChairChris Lyons/ Community Safety Co- ordinatorChris LyonsChris LyonsSimon CornwallChairChairSubgroup Leads	2 mins 5 mins 15 mins 15 mins 30 mins 10 mins 5 mins 5 mins	Item 2         Item 3         Item 6         Item 7         Item 8         Item 10         Item 11
•	<ul> <li>Safeguarding Boards (LSCB/SAB Updates)</li> <li>Introductions and Apologies</li> <li>Declaration of Interest</li> <li>Minutes and Actions from previous meeting</li> <li>Safe Haven/ Women Safety Update</li> <li>VRU Violence Reduction Unit Action Plan end of year updates and new plan sign off</li> <li>Community Safety Partnership Plan refresh</li> <li>RESTRICTED: Prevent Update</li> <li>Forward Plan</li> <li>AOB</li> <li>Performance Report</li> <li>Subgroup Updates</li> <li>Contextual Safeguarding &amp; Exploitation and YOS Board</li> <li>Hate Crime, Intolerance and Extremism</li> <li>IVOLT</li> <li>Managing Offenders</li> <li>Violence against Women and Girls</li> <li>Safer Neighbourhood Board Update</li> </ul>	ChairChairChris Lyons/ Community Safety Co- ordinatorChris LyonsChris LyonsSimon CornwallChairChair	2 mins 5 mins 15 mins 15 mins 15 mins 30 mins 10 mins 5 mins	Item 2Item 3Item 6Item 7Item 8Item 9Item 10

### MAIN AGENDA ITEM

April Bald/Angie Fuller Andy Opie/ Jade Hodgson Mel Baker/ Jonathan Woodhams Antony Rose Melody Williams/ Hazel North-Stephens Steve Thompson Joanne Kitching/Jemma Breslin (cc Justine Henderson)

### MAIN AGENDA ITEM

April Bald/Angie Fuller Andy Opie/ Jade Hodgson Mel Baker/ Jonathan Woodhams Antony Rose Melody Williams/ Hazel North-Stephens Steve Thompson Joanne Kitching/Jemma Breslin (cc Justine Henderson)

	Minutes and Actions from previous meeting	Chair	5 mins	Item 3
	Partnership delivery to VRU Serious Violence Plan	All Partners	15 mins	Item 4
	RESTRICTED: Prevent Update	Simon Cornwall	10 mins	Item 5
	Forward Plan	Chair	5 mins	Item 6
	AOB	Chair	5 mins	Item 7
Wednesday 29 March	- Performance Report	Subgroup Leads		
2023	Subgroup Updates			
2020	- Contextual Safeguarding & Exploitation and YOS Board			
	- Hate Crime, Intolerance and Extremism			
	- IVOLT			
	- Managing Offenders			
	- Violence against Women and Girls			
	- Safer Neighbourhood Board Update			
	- Safeguarding Boards (LSCB/SAB Updates)			
	Introductions and Apologies	Chair	2 mins	ltem 1
	Declaration of Interest	Chair	2 mins	Item 2
	Minutes and Actions from previous meeting	Chair	5 mins	Item 3
	Partnership delivery to VRU Serious Violence Plan	All Partners	15 mins	Item 4
	RESTRICTED: Prevent Update	Simon Cornwall	10 mins	Item 5
	Forward Plan	Chair	5 mins	Item 6
	АОВ	Chair	5 mins	Item 7
Wednesday 28 June	- Performance Report	Subgroup Leads		
2023	Subgroup Updates			
	- Contextual Safeguarding & Exploitation and YOS Board			
	- Hate Crime, Intolerance and Extremism			
	- IVOLT			
	- Managing Offenders			
	- Violence against Women and Girls			
	- Safer Neighbourhood Board Update			
	- Safeguarding Boards (LSCB/SAB Updates)			
	Introductions and Apologies	Chair	2 mins	ltem 1
	Declaration of Interest	Chair	2 mins	Item 2
	Minutes and Actions from previous meeting	Chair	5 mins	Item 3
	Community Safety Partnership Plan annual review	Chris Lyons	15 mins	Item 4
	Crime and Disorder Strategic Assessment	Daniel James	60 mins	Item 5
	Partnership delivery to VRU Serious Violence Plan	All Partners	15 mins	Item 6
	RESTRICTED: Prevent Update	Simon Cornwall	10 mins	Item 7
	Forward Plan	Chair	5 mins	Item 8
Wednesday 27	AOB	Chair	5 mins	Item 9
September 2023	- Performance Report	Subgroup Leads		
	Subgroup Updates			
	<ul> <li>Contextual Safeguarding &amp; Exploitation and YOS Board</li> </ul>			
	- Hate Crime, Intolerance and Extremism			
	- IVOLT			
	- Managing Offenders			
	- Violence against Women and Girls			
	- Safer Neighbourhood Board Update			
	- Safeguarding Boards (LSCB/SAB Updates)			

April Bald/Angie Fuller Andy Opie/ Jade Hodgson Mel Baker/ Jonathan Woodhams Antony Rose Melody Williams/ Hazel North-Stephens Steve Thompson Joanne Kitching/Jemma Breslin (cc Justine Henderson)

April Bald/Angie Fuller Andy Opie/ Jade Hodgson Mel Baker/ Jonathan Woodhams Antony Rose Melody Williams/ Hazel North-Stephens Steve Thompson Joanne Kitching/Jemma Breslin (cc Justine Henderson)

April Bald/Angie Fuller Andy Opie/ Jade Hodgson Mel Baker/ Jonathan Woodhams Antony Rose Melody Williams/ Hazel North-Stephens Steve Thompson Joanne Kitching/Jemma Breslin (cc Justine Henderson)

Introductions and Apologies	Chair	2 mins	ltem 1
Declaration of Interest	Chair	2 mins	Item 2
Minutes and Actions from previous meeting	Chair	5 mins	Item 3
Partnership delivery to VRU Serious Violence Plan	All Partners	15 mins	Item 4
RESTRICTED: Prevent Update	Simon Cornwall	10 mins	Item 5
Forward Plan	Chair	5 mins	ltem 6
АОВ	Chair	5 mins	Item 7
- Performance Report	Subgroup Leads		
Subgroup Updates			
- Contextual Safeguarding & Exploitation and YOS Board			
- Hate Crime, Intolerance and Extremism			
- IVOLT			
- Managing Offenders			
- Safeguarding Boards (LSCB/SAB Updates)			
	Declaration of Interest Minutes and Actions from previous meeting Partnership delivery to VRU Serious Violence Plan RESTRICTED: Prevent Update Forward Plan AOB - Performance Report Subgroup Updates - Contextual Safeguarding & Exploitation and YOS Board - Hate Crime, Intolerance and Extremism - IVOLT - Managing Offenders - Violence against Women and Girls - Safer Neighbourhood Board Update	Declaration of InterestChairMinutes and Actions from previous meetingChairPartnership delivery to VRU Serious Violence PlanAll PartnersRESTRICTED: Prevent UpdateSimon CornwallForward PlanChairAOBChair- Performance ReportSubgroup LeadsSubgroup UpdatesSubgroup Leads- Contextual Safeguarding & Exploitation and YOS BoardHate Crime, Intolerance and Extremism- IVOLTManaging Offenders- Violence against Women and GirlsSafer Neighbourhood Board Update	Declaration of InterestChair2 minsMinutes and Actions from previous meetingChair5 minsPartnership delivery to VRU Serious Violence PlanAll Partners15 minsRESTRICTED: Prevent UpdateSimon Cornwall10 minsForward PlanChair5 minsAOBChair5 mins- Performance ReportSubgroup Leads5 minsSubgroup Updates- Contextual Safeguarding & Exploitation and YOS BoardSubgroup Leads- IVOLT- Managing Offenders- Violence against Women and Girls- Safer Neighbourhood Board Update

April Bald/Angie Fuller Andy Opie/ Jade Hodgson Mel Baker/ Jonathan Woodhams Antony Rose Melody Williams/ Hazel North-Stephens Steve Thompson Joanne Kitching/Jemma Breslin (cc Justine Henderson)

## **COMMUNITY SAFETY PARTNERSHIP**

# REPORT

Title:	Youth Justice Service Board Subgroup Update
Date:	Wednesday June 29 <sup>th</sup> 2022
Author:	Angie Fuller, Head of Service, Adolescent and Youth Justice Service
Contact:	Angie.fuller@lbbd.gov.uk
Security:	UNPROTECTED

### 1. Brief Update

- 1.1 The Board has met twice during the last quarter, April 4<sup>th</sup> and May16th 2022. The meeting in May was a full day in person event.
- 1.2 The April meeting focused on the following items:-
  - Performance The three key national indicators are all continuing to improve with custody figures at an all time low, however LBBD ratings in comparison with other London boroughs remains high
  - First time entrants (FTE's) has reduced in volume and rate in the last quarter which is positive but despite the long downward trend LBBD still has the third highest rate of FTE's in London. Work such as YARM and joint working with police and the youth justice service in the out of court arena is assisting in continuing to reduce this number.
  - Use of custody LBBD has the fourth highest rate of custody within London despite the current numbers of children in custody being the lowest they have ever been. The service has implemented the resettlement panel to improve plans for children upon release from custody in order to reduce the number of young people who are at risk of returning to custody. Also robust bail packages and sentence recommendations to court as an alternative to custody continue to be offered to reduce the number of potential remands or children receiving a custodial sentence.
  - Re-offending Barking and Dagenham has a reoffending rate of 40.7% and, is slightly higher than the London average of 39.1% and is currently mid-range out of all London boroughs when ranked in order. The service is now able to monitor its re-offending and start to predict potential re-offending through monthly re-offending tracker meetings to look back retrospectively as well as look forward to potential issues to address.

- London accommodation pathway (LAP) presentation to the board regarding the LAP and the potential impact that this can have to reduce remands to custody. Also raised some potential issues with regard to the continuation of the delivery of some specific services such as health as well as questions regarding risk management of our children being placed in a neighbouring authority.
- Focus on the educational needs of children open to the youth justice service and an update of the work of the education worker in the service. The education worker and manager presented the education work piece which details what has been achieved in the past 6 months, and the steps of medium to long term goals. The team are currently working on the following:-
- Good practice event / training
- Individual case managers and team managers reports
- Referral proforma
- ETE Ms teams site
- Use of existing ETE forums
- Monthly ETE improvement panels
- Case closures

They are also hoping to work on collaborative approach work with new town culture, creative writing service and network college for London. The service is also managing a rag rating live cases tracker and will be updating on a monthly basis to have oversight of the 16+ as well as the pre 16 children.

- 1.3 The May meeting was a full day, in person event with board members, team managers from the YOS and young people in attendance, and focused on the following items:-
  - The board response to the HMIP report on black and mixed heritage children experience in the youth justice system and developments and commitments needed to take this work forward.
  - The annual youth justice plan, focusing on the priorities for the board and the service for the next 12 months. This involved a series of workshops focusing on the four tenants of a child first approach and the national standards set for youth justice services with specific areas of focus for LBBD given the local issues faced by the service.
  - Creation of a new mission statement/vision for the service based on all of the reports, research and presentations the board have received as well as the views of children and young people given at the event.

The experiences of black and mixed heritage boys in the youth justice system (justiceinspectorates.gov.uk)

### 2. Key Challenge(s)

- 2.1 The service is still working hard to fully understand the performance data and build dashboards to assist with this, which is improving but a recent loss of performance officer will impact this.
- 2.2 Ensuring that there is QA support to assist with audits and QA as well as ensuring that the service is fully prepared for any future inspection under the current framework.

### 3. Emerging Trends

3.1 No new trends to report at this time.

## 4. Support required from CSP Board

4.1 Ongoing attendance and input from all partners is needed to ensure that the board is able to drive forward its priorities and actions. Some support in inspection preparation may be needed from partners

## **COMMUNITY SAFETY PARTNERSHIP**

# REPORT

Title:	Contextual Safeguarding & Exploitation Subgroup Update
Date:	Wednesday 29th June 2022
Author:	April Bald – Operations Director – Children's Care & Support
Contact:	April.bald@lbbd.gov.uk
Security:	[UNPROTECTED]

### 1. Brief Update

- 1.1 The Cotextual Safeguarding and exploitation sub-group continues to work to ensure coordinated multi-agency responses to reduce experiences of significant harm such as child criminal & sexual exploitation and serious youth violence that tends to happen in contexts outside the family home i.e. within peer groups, schools settings, online and neighbourhoods. The subgroup has not met since it's last meeting on 16 February 2022, and is due to meet on 14 June 2022.
- 1.2 The agenda for the forthcoming meeting includes hearing from a commissioned partner Lifeline who offer early intervention and diversionary youth work to our vulnerable adolescents. They will deliver a presentation on their new SW!TCH Futures programme and the return of the Parents Champions group, a group of parents who have been affected by youth violence and exploitation who are able to offer peer support to other parents going through the same situation.
- 1.3 The Social Care Institute of excellence has been brought in to support the development of a Targeted Early help offer for children at risk of exploitation and SYV. They will join the meeting together with the Early Help Programme Lead drawing on the expertise of the partnership to shape the offer and model of help and support.
- 1.4 The Young people's safety summit was held on 5<sup>th</sup> May 2022 with 88 children attending from a variety of secondary schools. Members of the Sub-group joined tables working alongside the children. The Summit acts as a vehicle to explore contextual safeguarding with young people living in LLBD. Young people were asked to identify, discuss and record safe and unsafe spaces within online, school and community domains, with reasons also being recorded. They also explored a contextual safeguarding scenario centred around peer groups, which was designed by the University of Bedfordshire as part of the borough's participation in the University's Contextual Safeguarding pilot. For the school and community domains, maps of their schools and of the wider borough were used to facilitate discussion

#### [Unprotected/Protected/RESTRICTED]

and record young people's views. Presentations from Box Up Crime and Spark 2 Life discussed the risks and impacts of serious youth violence, as well as helped signpost young people to local positive activity provision. The Fearless website and TootToot reporting app (which has been funded for all schools until 2023) were also presented to inform young people of safe ways they can report concerns. The Summit concluded with all young people recording one action they will take as a result of the session, one action they would like their school to take and one action they would like other organisations to take. These findings will be presented at the Subgroup on 14<sup>th</sup>, and our workplan going forward will be informed by what the young people are asking of us.

- 1.5 The MASE (Missing and sexual exploitation) meeting continues to meet monthly and has a tactical and strategic focus on children at risk of sexual exploitation. The last meeting in May reported there are currently 29 children assessed as at risk of sexual exploitation, of which 90 % are girls with an average age of 15.4 years, with the youngest being 11 years . 38 % of the children are Looked after .62% have gone missing in the last 12 months, with an average of 5 missing episodes per child, however there are two children whose high level of going missing impacts on the average. The Missing Panel continues to keep oversight of our missing cohort, seeking to ensure best practice in working with children who go missing, as well as understanding the drivers for the missing episodes in order that we can best disrupt these from happening. For those children who were removed from the CSE list, they reported the following made the positive difference for them: improved relationships at home, getting back into education, motivation to find work. The meeting gave focus to persons and locations of concern and sought assurance that these were being addressed. 9 of the 42 children referred to the NRM panel were due to concerns in regard to sexual exploitation of which 6 received a Conclusive grounds decision.
- 1.6 The monthly CEG (Criminal exploitation group) continues to meet, and similar to MASE has a tactical focus . The last meeting in May heard that we have 33 children known to Rescue and Response for running county lines . 94 % are male with an average age of 17, whereas the female cohort average age is 15 years.27 % are Looked after with 36% being Care leavers . 49% have a Missing episode with and average of 10 missing episodes per young person, however this average is high due to the fact two of the cohort make up 62 % of the missing episodes. The meeting heard a detailed presentation on these two young people. There are 76 young people with a recorded NRM status due to trafficking through criminal exploitation. The young people removed from the list reported that services such as YARM, Sparks 2 life mentor, a consistent trusted relationship with their social worker and YOS worker together with being able to engage back in with education and having good friends to play football with made a positive difference . Parents benefitted from the support offered via a Child in Need plan which included being educated about exploitation and being supported in developing a safety plan. 26 of the young people subject to a County lines/ NRM list are known to our Youth offending service. They are known for a range of offences include Attempted Murder, GBH sec18, Conspiracy to Possess Firearms with intent to endanger, False Imprisonment, Robbery, Breach of Crown Court bail. 30% are either not in education, school refusers or have irregular attendance. In terms of their mental health -19% of young people had been known and were receiving therapy from CAMHS and there were 3 children who had been offered CAMHS appointments but had declined or not co-operated with the assessment. In addition to this list there are a number of children with ongoing challenges like insomnia (2), self-harm (5)

dealing with bereavement (1). 89% use some form of drugs and 50% have grown up with domestic abuse in their family home, with 19% having a parent known for offending behaviours.

1.7 This link to the Lost Hours website directs families and professionals through to the mapping of youth provision. This provides a range of positive diversionary programmes that are on offer for children and young people across the borough, both those funded by the council and funded externally. <u>https://losthours.org/activities/</u>. Please note that this is reviewed on a quarterly basis to ensure that the information remains as up to date as possible

## 2. Support required from CSP Board

2.1 For the Board to note the content of the report .

## **COMMUNITY SAFETY PARTNERSHIP**

# Subgroup Update

Subject:	Hate Crime, Intolerance, Extremism and Tension Monitoring Subgroup Update
Date:	Wednesday 29 June 2022
Author:	Andy Opie, Director of Enforcement and Community Safety
Contact:	Andy.opie@lbbd.gov.uk 0208 227 3590
Security:	[Unprotected]

### 1. Purpose of Presenting the Report and Decisions Required

1.1 This report provides a quarterly update to the Community Safety Partnership on activity and work being undertaken by the London Borough of Barking and Dagenham (LBBD) Community Safety Partnership (CSP) Hate Crime, Intolerance and Extremism (HIE) and Tension Monitoring (TM) subgroup.

### 2. Recommendation(s)

- 2.1 It is recommended that the Community Safety Partnership Board:
- Note the contents of this report.

### 3. Update

- 3.1 At the time of writing this report the HIE and TM subgroup last met on 5<sup>th</sup> May 2022. The subgroup is chaired by Andy Opie, Director of Enforcement and Community Safety.
- 3.2 The HIE and TM subgroup is responsible for monitoring local tensions, analysing community activity and areas that may lead to potential tensions to understand their reasoning and identify the correct interventions. The areas in which the subgroup monitor on an ongoing basis are
  - Criminal tensions such as gang activity and anti-social behaviour
  - Community tensions and incidents between specific communities [Unprotected/Protected/RESTRICTED]

- National and International tensions that may potentially impact the local community
- Political tensions because of extremism political activity including, leafleting and graffiti
- Hate crimes due to sexual, racial, or religious beliefs
- Any planned anniversaries and demonstrations
- 3.3 The subgroup is focused on reviewing the Community Safety Partnership priority areas to help shape a forward plan to ensure the subgroup is delivering on priority areas set out within the plan. The subgroup will focus on the following agenda items;
  - a) Tension reporting through schools and community settings.
  - b) Support MPS with the implementation of discrimination free zones.
  - c) Develop a framework for responding to incidents that can have a local impact, setting out how to respond.
  - d) Review data sets on all forms of hate crime and incidents to inform targeted approaches to addressing levels of hate crimes and hate incidents
  - e) Support delivery of the Prevent strategy
  - f) Support with the development of the new Crime and Disorder Strategic Assessment (CDSA) and Community Safety Partnership Plan
  - g) Reviewing service gaps and locality based data to support commissioning of local interventions and targeted work.
  - h) Lead of the development of National Hate Crime Awareness Week comms plan
- 3.4 At the May meeting the group received an update on the Prevent Strategy, with discussion about the crossover of the two agendas and a commitment to share information and collaborate. The group reviewed the latest analysis of hate crime figures for the borough and had a presentation from Stop Hate UK, which identified that referrals into the service were low so more work is needed to raise its profile.

### 4. Key Challenge(s)

4.1 The subgroup has identified challenges in receiving tensions within the community. This informed the work in setting up a local protocol which outlines when and how the council will engage with residents.

### 5. Support required from CSP Board

- 5.1 The Board to note the ongoing progresses agreed and set in place to monitor local tensions and hate related crimes.
- 5.2 Support the development of the emergency planning response to national and local tensions.

### 6. List of Appendices: None

## **COMMUNITY SAFETY PARTNERSHIP**

# REPORT

Subject:	IVOLT Subgroup Update
Date:	Wednesday 21 <sup>st</sup> June 2022
Author:	Melissa Gilmour A/Insp Barking and Dagenham NPT, East Area BCU, Metropolitan Police
Contact:	Melissa.gilmour@met.police.uk
Security:	[UNPROTECTED]

### 1. Brief Update

- 1.1 The IVOLT (Victim, Offender, Location, Time) meets on a monthly basis. The IVOLT is chaired by the Metropolitan Police Service (MPS) and looks at emerging trends, joint operations, geographical hotspots, demographics, licensing and other issues effecting Community Safety. The information used to monitor these topics is supplied from the Metropolitan police, London Fire Brigade and the Council.
- 1.2 The Metropolitan police supply data of who has been calling to report anti-social behaviour reporting on the higher frequency callers and their locations.
- 1.3 The London Fire Brigade supply data of fires that have been deliberately started across the borough
- 1.4 The Council supplies data from case files around individuals/ incidents.
- 1.5 For every issue raised including repeat victims/ complainants of anti-social behaviour a strategic action plan is decided on by the panel to resolve these issues using joined up resources from the partnership. This includes looking at what services need to be accessed by any given cohort to assist in their wellbeing.
- 1.6 This group is also responsible for monitoring and responding to all reported Community Triggers.

### 2. Key Challenge(s)

2.1 To address complex needs of complainants of anti-social behaviour including victims and perpetrators.

- 2.2 To reduce the number of calls received by police and Council to ease the pressure on services and the public purse.
- 2.3 To supply/ receive accurate data and to use this data in an informative and proactive way rather than reactive.
- 2.4 To ensure we are capturing all repeat callers and victims and that all can access our services.
- 2.5 To increase the reporting of anti-social behaviour and crime including hate crime.
- 2.6 To monitor MOPAC priorities, Non Domestic Violence With Injury, Robbery and Vehicle Crime
- 2.7 To improve and enhance customer satisfaction.

### 3. Emerging Trends

- 3.1 The number of repeat callers is reducing following partnership action plans put in place. This is especially true now that we are working closer with mental health services including a mental health police SPOC. Currently repeat callers for ASB to police are very low and the last few months have seen an average of 0-2 callers. This is the best in our BCU and very good compared to the rest of London as a result of the problem-solving work done by the IVOLT and participants.
- 3.2 Police continue to allocate resources to address gang activity and youth violence and work with the Council to use civil enforcement such as injunctions and closure orders to manage behaviour and mitigate risks to Community Safety. We also have further closure orders and eviction proceedings planned for addresses associated with gang/ criminal activity.
- 3.3 Police and Council continue to work together to address unlicensed music events. Council have recently met with police to refine our Standard Operating Procedures to improve this process including ensuring the correct contact details are in both the Met police control room and the LBBD control room to strengthen communications and intel sharing around UME's.
- 3.4 LBBD continue to participate in regular meetings with police and colleagues from Redbridge and Havering local authorities to address local priorities and issues in our BCU. This includes the new partnership meeting to discuss youth violence and share any relevant intelligence which currently meets 3 times a week.
- 3.5 Police have secured further funding for operations in and around Barking to address ASB and Crime, with a particular focus on violent crime, (particularly Robbery offences) and Violence Against Women and Girls (VAWG).
- 3.6 Police continue to work in partnership with LBBD for joint operations to address ASB and crime in town centres.
- 3.7 The IVOLT has identified new hot spot areas for ASB and crime and are deploying resources accordingly to address these reports.

#### [Unprotected/Protected/RESTRICTED]

- 3.8 The police Environmental Visual Audit for Barking Town Centre has been completed and supplied to LBBD with appropriate recommendations to reduce ASB and crime in Barking Town Centre. A problem-solving group chaired by Enforcement and Community Safety has been formed and attendees include police, Community Safety, Parking, Regulatory Services, Lighting, My Place, Community Solutions, Be First, Public Realm and relevant commissioned services and voluntary sector to look at implementing any recommended actions from this report as detailed below.
- 3.9 The new police Barking town centre team started in December 2021 consisting of 1 Inspector, 3 Sergeants and 21 PCs. This team are working closely with Community Safety to improve the safety of Barking town centre and have already had a large impact making multiple arrests and stop and searches. Community Safety and the Barking town centre police team continue to run joint operations to target crime trends. The next one is planned on Friday 24<sup>th</sup> June 2022 under Op Yamhill and targeting Robberies.
- 3.10 Now that the new police Barking town centre team are operational it has allowed for resources from police and LBBD to be deployed to other areas of our borough increasing our ability to address ASB and crime in other locales. We are again completing a joint operation between Community Safety and police, including drug dogs, a Heathway tube station.
- 3.11 Licensing from both LBBD and Met police have been updating on any actions taken against licensed premises, updating on upcoming events in the borough and any forthcoming license applications.
- 3.12 Street Space Activation at Barking Station Parade was a pilot scheme commissioned to look at perceptions of safety and ASB with the aim to help people feel safer and happier in public spaces. This was funded by LBBD LCPF MOPAC money and implementation and delivery was monitored and supported by IVOLT.
- 3.13 The use of the new Metropolitan police initiative to issue early warning ASB notices to anybody found to be behaving in an anti-social manor has been re started by Metropolitan Police. These warning notices serve as an early intervention tool and can be issued by police officers and Council officers. There is a shared database between LBBD and police of anybody coming to notice via this method and a process is in place to ensure anybody who comes to notice twice gets a joint visit from police and Council to address their behaviour and what possible consequences could be as well as offering support and engagement with relevant services and partners if required. This project is now up and running again with both police and Community Safety Enforcement Officers issuing tickets and sharing relevant information.
- 3.14 LBBD PSPO's in Barking Town Centre, Heathway and Broad Street, Dagenham have been renewed and new orders are now in place.
- 3.15 LBBD Community Safety Enforcement Officers whose remit includes patrolling our PSPO areas (Barking Town Centre, Heathway and Broad Street), being a high visual presence and to engage with community particularly in areas where we have reports of anti-social behaviour have been patrolling with police at least once a week. Our Public Space ASB Caseworker has been leading on this work which has led to repeat offenders being identified and issued with Fixed Penalty Notices

and Community Protection Warnings/ Notices allowing us as a partnership to manage their behaviour. It has also led to a huge increase in our intelligence around repeat offenders and their associations enabling us as a partnership to be able to form more robust action plans to both help vulnerable individuals and provide better protection and safety to the public.

- 3.16 The ASB team pilot is now an established team and after 6 months with 1 Manager and 7 ASB officers to further improve our Community Safety offer to our residents both in the public space and at addresses regardless of tenure. So far, the team have improved our response time to complaints of ASB to 1.5 days on average, providing a dedicated service including one point of contact and has improved the customer journey for complainants of ASB.
- 3.17 Our funded police team, 'Crime and Enforcement Taskforce', have a new 3-year agreement with MOPAC until March 2025. This funded police team can continue its great work in responding to and concentrating on Council taskings for ASB and Community Safety which are allocated and discussed at a weekly meeting.
- 3.18 Community Pay Back Team are now liaising with Community Safety to identify areas within the borough that could benefit from cleaning, painting and general improvement to help deter anti-social behaviour and crime. The railway crossings near St Awdry's walk have already been highlighted and work begun.
- 3.19 The IVOLT group are monitoring the development and delivery of the Safe Haven Scheme. The scheme will work with residents to identify unsafe spaces to support the implementation of safe spaces with local businesses across the borough. Consultation is currently underway.

### Police Environmental Visual Audits

- 3.20 Environmental Visual Audits (EVA) are used by the Police alongside other agencies to identify problems in the area such as litter, graffiti, vandalism, and fly-tipping and make recommendations for crime reduction and improvement.
- 3.21 In July 2021, walkabouts took place in Barking Town Centre with Police and Council officers.
- 3.22 The Council received 3 reports from the Police with wide ranging recommendations for crime and disorder reduction, covering the areas of Barking Train Station / Station Parade, Wakering service road to rear of the shops, East Street / London Road. Included was a set of cross cutting licensing recommendations which relate to all areas.

#### Barking Town Centre Problem-Solving Group

- 3.23 In September 2021, the Community Safety Partnership developed a Barking Town Centre Problem Solving Group to pick up the recommendations from the Police EVA and to capture existing work across the partnership.
- 3.24 The meeting was chaired by the Operational Director for Enforcement and Community Safety, Andy Opie and a range of services in attendance including Parking, Licensing, BeFirst, ComSol, Community Safety and the Police.

- 3.25 Following the initial meeting, a Barking Town Centre Action Plan was created to capture both the work underway and planned work across the partnership (Appendix A) which highlights the tasks, action owners, timescales, and updates from each of the service areas about progress or issues.
- 3.26 Positive feedback was shared at the meeting about the things we can do right now including licensing work, existing development projects, enforcement patrols, uplifting of trees.
- 3.27 The CCTV audit is also feeding into this work and new public space surveillance locations for Barking Town Centre have been identified. These installations will be included in the upgrade work of the surveillance service.
- 3.28 Concerns were shared at the meeting about areas of private land ownership and areas which are ear-marked for longer term development. Other concerns included that some of the planned work such as the Train Station Activation Project, were reliant upon external funding from Government.
- 3.29 There were discussions about how to measure success, for example using crime data but feedback from businesses and residents will be important
- 3.30 The Group met again in January 2022 to further develop the action plan and agree a detailed set of actions to be taken forward, including joint licensing and trading standards work, lighting & CCTV, further enforcement signage, targeted patrols at London Road Car Park and a new Policing Team for the Town Centre with a significant resource uplift comprising 1 inspector, 3 sergeants and 27 PCs.